

#### Materials and Tools:

- Sea Breeze Special Edition Page Kit
- 12" Paper Trimmer
- □ Adhesive
- Foam Adhesive
- □ Tape
- □ 3x14" CS® Grid Ruler
- □ Scissors

CS® Bookbinding Glue
Needle-tipped Glue Applicator

- Stapler and Staples
- Waxed Linen Thread (Optional)
- Craft Knife and Cutting Mat
- Depart Piercing Tool and Cork Board

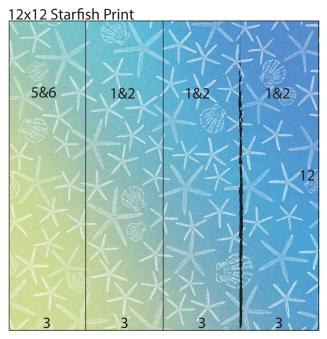
LB = Left Base Page	Measurement Conversions:	.25 = 1⁄4″
<b>RB =</b> Right Base Page		$.5 = \frac{1}{2}''$
		$75 = \frac{3}{4}''$

#### **Preparation:**

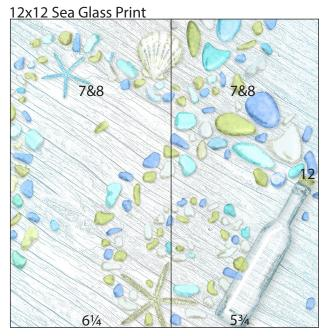
Trim the papers and printed cutaparts as indicated by the written instructions. While trimming, distribute the pieces to a pile or file designated for each double page spread as referenced in the diagram. *Prior to trimming the cutaparts, remove approximately 1/8" from the perimeter of each sheet, using the intersecting guidelines on each corner as a cutting guide.* 

Pre-cut photo mats are not included in this collection. Instead, four additional plain papers are provided.

Click or enter the following link to view the video assembly tutorial: https://youtu.be/mxO2SrDMxRk

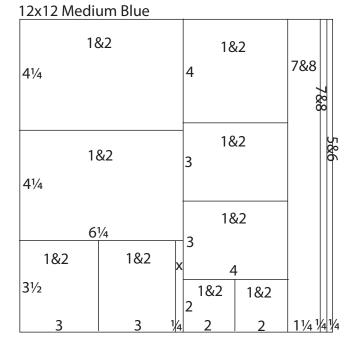


 Use a grid ruler to help tear a 3x12" section of the Starfish Print. Place the remaining 9x12 vertically into the trimmer and cut at 6 and 3".




2. Place one Sea Glass Print into the trimmer with the bottle in the lower right corner; cut at 6.25".

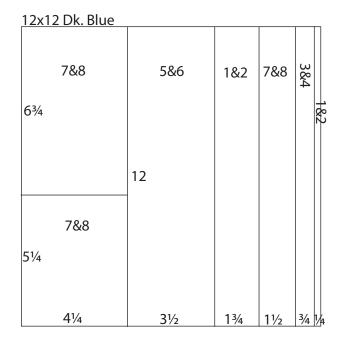




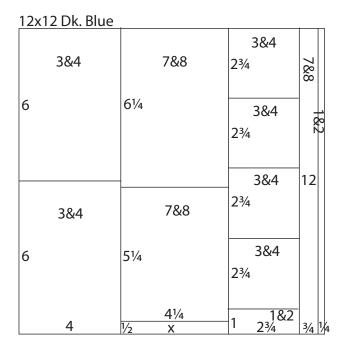
 Trim one Medium Blue at 11.75, 11.5, 10.25 and 6.25". Cut the 6.25x12 at 8.5 and 4.25". Trim the 3.5x6.25 at 6 and 3". Cut the 4x12 at 10, 7 and 4". Trim the 2x4 at 2".



 Cut one Medium Blue at 6.25". Trim the 6.25x12 at 8.5 and 4.25". Cut the 3.5x6.25 at 6 and 3". Cut the 5.75x12 at 8 and 4.25". Trim the 4x5.75 horizontally at 2.75". Cut the 2.75x4 horizontally at 2".



5. Trim one Dk. Blue at 11.75, 11, 9.5, 7.75 and 4.25". Cut the 4.25x12 at 6.75".



6. Cut one Dk. Blue at 11.75, 11, 8.25 and 4". Trim the 4x12 at 6". Cut the 4.25x12 at 11.5 and 6.25". Trim the 2.75x12 at 11, 8.25, 5.5 and 2.75".




7&8

#### 12x12 Green

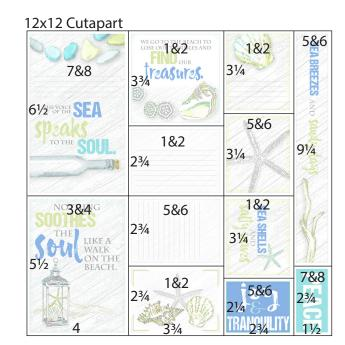
3&4 4¼		3&4 3¾
3&4 4¼		3&4 3¾
6 <sup>1</sup> /4	5&6	- 3&4 3 <sup>3</sup> ⁄4
31/2	3 1/2	4 <u>34 534 1&amp;2</u>

 Trim one Green at 6.25". Cut the 6.25x12 at 8.5 and 4.25". Trim the 3.5x6.25 at 6 and 3". Cut the 5.75x12 at 11.25, 7.5 and 3.75".



			7&8	
		3¾		
5&6	5&6			
6	5¾		7&8	
0		3¾		
4	4¼	3⁄4	3¾	х

8. Cut one White at 8.25 and 4". Trim the 4x12 at 6". Cut the 4.25x12 at 6.25". Trim the 3.75x12 at 11.25, 7.5 and 3.75".




10. Trim the Cutapart at 10.5, 7.75 and 4". Cut the 4x12 at 6.5". Trim the 3.75x12 at 9.25, 6.5 and 3.75". Cut the 2.75x12 at 9.75, 6.5 and 3.25". Trim the 1.5x12 at 9.25".



and 3.25".

# 12x12 Cutapart



9. Trim the Cutapart at 10.75, 10.25, 9.75, 8.25, 7.25, 5.25

#### Layouts 1 & 2



- (2) 3x12 Starfish Prints
- (4) 4.25x6.25 Med. Blue
- (2) 3x3.5 Med. Blue
- 4x4 Med. Blue
- (2) 3x4 Med. Blue
- (2) 2x2 Med. Blue
- 1.75x12 Dk. Blue
- (2) .25x12 Dk. Blue

## Layouts 3 & 4

- .75x5.75 Green
- 4x6 White
- Printed Cutaparts
- (2) Crystal Shells
- Green Organza Ribbon
- Sea Horse Charm with Waxed Linen Thread
- "Relax" Wood Word



- 12x12 Lt. Blue (LB)
- 12x12 Sea Glass Print (RB)
- 4.25x5.75 Med. Blue
- .75x12 Dk. Blue
- (2) 4x6 Dk. Blue
- (4) 2.75x2.75 Dk. Blue

- (2) 4.25x6.25 Green
- (3) 3.75x5.75 Green
- **Printed Cutaparts**
- Blue Satin Ribbon
- Starfish Charm
- Sand Dollar Charm with Waxed Linen Thread



## Layouts 5 & 6



- □ 12x12 Starfish Print (LB)
- 12x12 Dk. Blue (RB)
- □ 3x12 Starfish Print
- □ .25x12 Med. Blue
- □ (2) 3x3.5 Med. Blue
- □ 3.75x5.75 Med. Blue
- □ 3x4 Med. Blue
- □ 3.5x12 Dk. Blue
- □ (2) 3x3.5 Green

### Layouts 7 & 8

□ 4x6 White

- □ 4.25x6.25 White
- □ 4.25x5.75 White
- Printed Cutaparts
- Dk. Blue Satin Ribbon
- Med. Blue Grosgrain Ribbon
- Sea Horse Charm with Waxed Linen Thread
- Starfish Charm
- □ (3) Crystal Shells



- □ (2) 12x12 Lt. Blue (LB & RB)
- □ 6.25x12 Sea Glass Print
- □ 5.75x12 Sea Glass Print
- □ 1.25x12 Med. Blue
- □ .25x12 Med. Blue
- □ (2) 2x2.75 Med. Blue
- □ 4.25x6.75 Dk. Blue
- □ (2) 4.25x5.25 Dk. Blue

- □ 1.5x12 Dk. Blue
- □ 4.25x6.25 Dk. Blue
- .75x12 Dk. Blue
- □ (3) 3.75x3.75 White
- Printed Cutaparts
- Blue Satin Ribbon
- Sand Dollar Charm with Waxed Linen Thread
- □ (3) Crystal Shells

