

August 2008 Club Scrap® Fizzin' Blue

Materials:

□ Fizzin' Blue CS® Collection

Tools:

- □ 12" Paper Trimmer
- □ 13" CS® Grid Ruler
- □ Adhesive

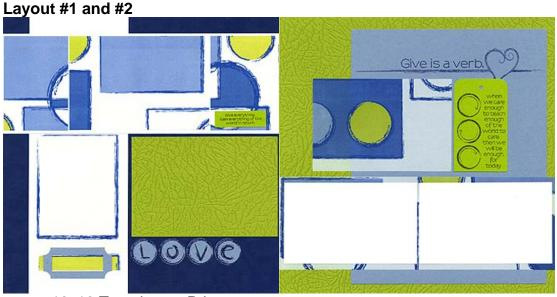
- Vellum Adhesive
- □ Scissors

Fraction to Decimal Conversions 1/8" = .125" 1/2" = .5" 7/8" = .875" 1/4" = .25" 5/8" = .625" 3/8" = .375" 3/4" = .75

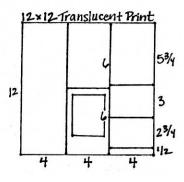


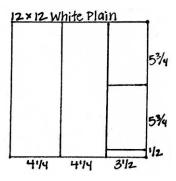
All rights reserved ©2008, Club Scrap, Inc.

(888) 634-9100 • www.clubscrap.com • email: info@clubscrap.com



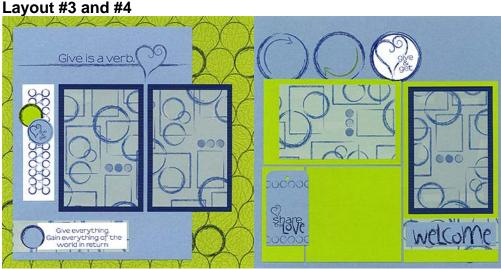
- □ 12x12 Translucent Print
- □ 12x12 Dark Blue Plain
- □ 12x12 Green Texture Plain
- □ 12x12 White Plain
- □ 8.5x11 Light Blue Print
- □ 4.25x6.25 Green Texture Plain Photo Matte
- □ Light Blue and Green Die Cuts
 - Place the 12x12 Translucent Print into the trimmer with the clear rectangle image at the center bottom; trim at 8 and 4". Cut one 4x12 at 11.5, 8.75, and 5.75". Trim the 4x12 that contains the clear rectangle image horizontally at 6", keeping the image intact.
 - 2. Cut the 12x12 White Plain at 8.5 and 4.25". Trim the 3.5x12 horizontally at 11.5 and 5.75".







All rights reserved ©2008, Club Scrap, Inc.

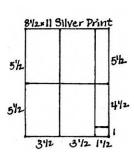


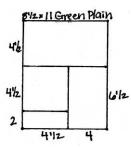
- □ 12x12 Green Texture Print
- □ 12x12 Light Blue Print
- □ 12x12 Dark Blue Plain
- □ 8.5x11 Light Blue Print
 - 1. Trim the 12x12 Dark Blue Plain at 6". Cut one 6x12 horizontally at 8 and 4".
- 8.5x11 Silver Print
 8.5x11 Green Plain
- White and Light Blue Cutouts
- Light Blue and Green Die Cuts
- 12-7 12- Blue Plain 4 4

6

6

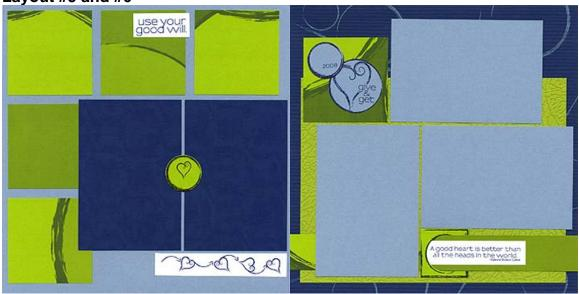
- 2. Cut the 8.5x11 Silver Print vertically at 7 and 3.5". Trim each 3.5x11 horizontally in half at 5.5". Cut the 1.5x11 horizontally at 10 and 5.5".
- 3. Trim the 8.5x11 Green Plain horizontally at 6.5". Cut the 6.5x8.5 horizontally at 4.5". Trim the 4.5x6.5 horizontally at 4.5".





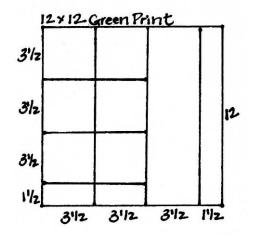


All rights reserved ©2008, Club Scrap, Inc. (888) 634-9100 • www.clubscrap.com • email: info@clubscrap.com




Layout #5 and #6

- □ 12x12 Green Print
- □ 12x12 Dark Blue Print
- □ 12x12 Light Blue Plain
- □ 8.5x11 Green Texture Plain
- □ (3) 4.25x6.25 Light Blue Plain Photo Mattes
- □ (2) 4.25x6.25 Dark Blue Plain Photo Mattes
- □ White Cutouts
- □ Light Blue and Green Die Cuts
 - 1. Trim the 12x12 Green Print at 10.5, 7, and 3.5". Cut two 3.5x12 horizontally at 10.5, 7, and 3.5" creating six 3.5" squares.



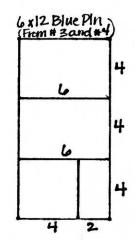


(888) 634-9100 • www.clubscrap.com • email: info@clubscrap.com

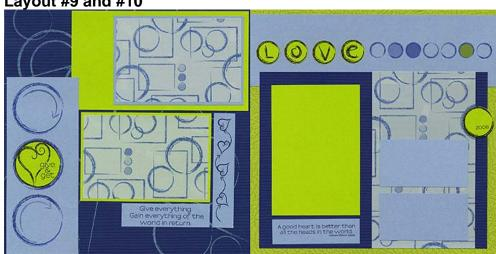


Layout #7 and #8

- □ 12x12 Green Print
- □ 12x12 White Plain
- □ 8.5x11 Green Texture Plain
- □ 1.5x3.5 Green Print (From Layout #5 and #6)
- □ 3.5x12 Green Print (From Layout #5 and #6)
- □ 6x12 Dark Blue Plain (From Layout #3 and #4)
- □ (3) 4.25x6.25 Translucent Plain Photo Mattes
- □ 4.25x6.25 Dark Blue Photo Matte
- □ White and Light Blue Cutouts
- □ Light Blue and Green Die Cuts
 - 1. Trim the 6x12 horizontally at 8 and 4". Cut one 4x6 horizontally at 4".



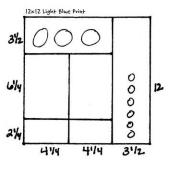


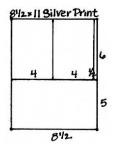


Layout #9 and #10

- 12x12 Dark Blue Print
- □ 12x12 Light Blue Print
- □ 12x12 Green Texture Plain
- □ 8.5x11 Silver Print
 - 1. Place the 12x12 Light Blue Print into the trimmer with the large three circles in the top left corner; trim at 8.5". Cut the 8.5x12 horizontally at 9.75 and 3.5". Trim the 2.25x8.5 and 6.25x8.5 horizontally at 4.25".
 - 2. Cut the 8.5x11 Silver Print horizontally at 6". Trim the 6x8.5 horizontally at 8 and 4".

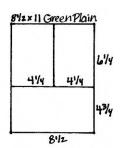
- 8.5x11 Dark Blue Plain
- 8.5x11 Green Plain
- Light Blue and Green Cutouts





3. Trim the 8.5x11 Green Plain horizontally at 6.25". Cut the 6.25x8.5 horizontally at 4.25".

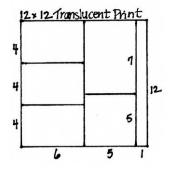




Layout #11 and #12



- □ 12x12 Green Texture Print
- □ 12x12 Translucent Print
- □ 12x12 Light Blue Plain
- □ 8.5x11 Dark Blue Plain
- □ (2) 4.25x6.25 Green Texture Plain Photo Mattes
- □ 4.25x6.25 Light Blue Plain Photo Matte (From Layout #9 and #10)
- □ White Cutouts
- □ Light Blue and Green Die Cuts
 - 1. Trim the 12x12 Translucent Print at 11 and 6". Cut the 6x12 horizontally at 8 and 4". Trim the 5x12 horizontally at 7".



2. Cut the 8.5x11 Dark Blue Plain horizontally at 8.75".

Trim the 2.25x8.5 horizontally at 6.5".



All rights reserved ©2008, Club Scrap, Inc.

