ERS CO2 Lite

Description

ERS CO_2 Lite is a sensor for measuring the indoor environment. It is enclosed in a room sensor box and is designed to be wall mounted. ERS CO_2 Lite is completely wireless and powered by two 3.6V AA lithium batteries. Inside you will find internal sensors for measuring indoor CO_2 levels, temperature, and humidity.

Applications

- Indoor environment measuring
- Smart buildings
- Workplace management

Product features

- LoRaWAN Certified CM
- CO₂ sensor
- Temperature sensor
- Humidity sensor
- NFC for configuration
- Configuration over the air

Device Specifications

Machanical spacification

Expected Battery Life

Mechanical specifications				
Weight	80 g excluding batteries / 120 g including batteries			
Dimensions	86 x 86 x 27 mm			
Enclosure	Plastic, PC/ABS			
Operating conditions				
Temperature	0 to 40 °C			
Humidity	0 to 85% RH (non-condensing)			
Device Power Supply				
Battery Type	2 x 3.6V AA Lithium Batteries			

Device Logging Function	
Sampling Interval	Configurable via NFC and downlink configuration
Data Upload Interval	Configurable via NFC and downlink configuration

<10 years (Depending on configurations and environment)





Radio / Wireless

nadio / Wirciess	
Wireless Technology	LoRaWAN® 1.0.3
Wireless Security	LoRaWAN® End-to-End encryption (AES-CTR), Data Integrity Protection (AES-CMAC)
LoRaWAN Device Type	Class A/C (configurable) End-device
Supported LoRaWAN® features	OTAA, ABP, ADR, Adaptive Channel Setup
Supportet LoRaWAN® regions	US902 – 928, EU863 – 870, AS923, AU915 – 928, KR920 – 923, RU864, IN865
Link Budget	137 dB (SF7) to 151 dB (SF12)
RF Transmit Power	14 dB / 20 dB (Region specific)

Data types

Type value	Туре	Data size	Comment
OxO1	Temperature	2	-3276.5 °C → 3276.5 °C (Value of: 100 → 10.0 °C)
0x02	Humidity	1	0 – 100 %
0x06	CO ₂	2	0 – 10000 ppm
0x07	VDD (Battery voltage)	2	0 – 65535 mV
0x3D	Debug information	4	Data depends on debug information
0x3E	Sensor settings	n	Sensor setting sent to server at startup (first package). Sent on Port+1.

Sensors

Temperature

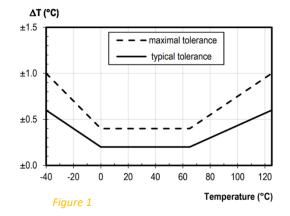
Resolution: 0.1 °C

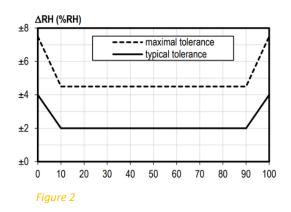
Accuracy: ± 0.2 °C (See figure 1)

Humidity

Resolution: 0.1 % RH

Accuracy at 25 °C: \pm 2 % RH (See figure 2)

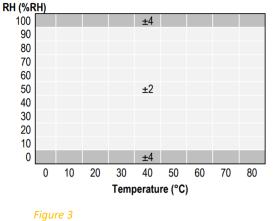




Elektroniksystem i Umeå AB Industrivägen 12, 90130 Umeå, Sweden E-mail: <u>support@elsys.se</u> | Web: <u>www.elsys.se</u>



Accuracy of humidity over temperature: See figure 3





CO_2

- Range: 0 10000 ppm
- Accuracy: \pm 50 ppm / \pm 3% of reading

Accuracy is met at $10 - 40^{\circ}$ C, 0 - 60%RH, after minimum three (3) performed Automatic Baseline. Corrections, preferably spanning eight (8) days in-between, or a successful zero-calibration

Noise

- 14 ppm at 400 ppm
- 25 ppm at 1000 ppm

Note

The CO2 sensor has an internal automatic calibration routine. This routine calibrates the sensor to set 400 ppm to the lowest value that has been read in the last period of approximately 8 days. This means that in an 8 day period, the sensor must be exposed to fresh (well ventilated) air at least once for the calibration to work. The sensor can also be manually calibrated. For further information, please read the Operating Manual.