
# CATHOLIC BOOKS




Holy Week




## TAPE & FOLD (ACCORDION) VERSION

This original version takes a little bit longer to assemble and creates a smaller accordion style book. Ideal for older students or if you have more time for this activity.



Cut, tape and fold the mini book





Color, cut, glue the pictures into the book

# TAPE & FOLD (ACCORDION) VERSION





#### CUT & STAPLE VERSION OF THE BOOK

To save time or for younger students, use this simplified version



Just color, cut, and staple the mini book together



### CUT & STAPLE VERSION OF THE BOOK









# Also includes additional information to further explain each picture

