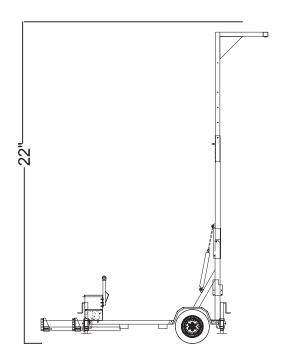
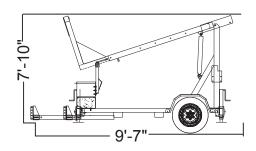
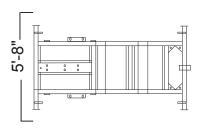


## **SPEC SHEET**









Safety Standards	
OSHA Fall Arrest Standards	
General	
Max. Wo rking Height	22'
Min. Working Height	17'
Max. Folded Height	7'-10"
Frame Width	5'-8"
Overall Length	9'-7" (with tongue removed)
Total Weight	2200 lbs. (approximately)
Max. Anchor Point capacity	310 lbs.
Max. Allo wable Users	2
Towing	
Max. Towing Speed	Posted High way Speed
Tires	225/75/R15 Radials
Receiver	2-5/16" Ball
Trailer Plug Wiring	4-Pole Blade Style lead
Operation	
Actuating Method	Manual Hydraulic system
Hydraulics	
Fluid Type	Mobil DT10 Excel 22

<sup>\*</sup>SRLs not included.

