






## SHINJU PATTERNS



Silhouette Mosaic  $(1 \frac{1}{2} \times 1 \frac{1}{2})$ Not available in the color Olympia.



Cambric Hex



Swell Mosaic (¾ x 3 ¾, 1 ⅔ x 3 ¾)



Tide (4 x 4)



Crest (4" Hex)



Smooth (2 ½ x 9 ½)



 $\begin{array}{c} \mbox{Reef} \\ (2 \ \ \ \ \times \ 9 \ \ \ \ ) \end{array}$  Equal blend of smooth and textured surfaces.



Liner (¾ x 9 ½)




#### Kumamoto





 Moonstone


 Glaze contains multiple color variations between pieces. Visit LunadaBayTile.com for photos.



Pacific Glaze contains multiple color variations between pieces. Visit LunadaBayTile.com for more images.



Olympia Glaze contains multiple color variations between pieces. Visit LunadaBayTile.com for more images.



#### Shinju [Shin jū]

Shinju, which means "pearl" in Japanese, translates the shimmer of pearls, the ridges of oyster shells, the surrounding reefs, and the movement of the ocean into a handcrafted ceramic tile series. The effect is one of modern elegance with coastal inspiration and a nod to nature's artistry.

*Front Cover:* Cambric Hex and Liner in Olympia & Tozen Glow ½ x 4 Brick in Vanadium Silver *Below:* Silhouette Mosaic in Kumamoto & Watercolors Post and Liner in Sargent



# SHINJU





### CONTACT INFORMATION:

www.architessa.com 1.800.287.1742 For general sales inquiries: sales@architessa.com For commercial & hospitality sample requests: samples@architessa.com Headquarters: 1803 Research Blvd. Suite 402 Rockville, MD 20850