

DAVENPORT

Porcelain/Ceramic



ARCHITESSA

an Architectural Ceramics brand





DAVENPORT Frost Chain Matte Mosaic



DAVENPORT White Beveled 3x6 Glossy



DAVENPORT Light Grey Picket 2x5 Matte Mosaic



DAVENPORT Frost Blend Chain Matte Mosaic



DAVENPORT Light Grey Picket 2x5 Matte Mosaic



DAVENPORT Pale Green Scallop Glossy Mosaic



DAVENPORT Fall Blend Hexagon Matte Mosaic




DAVENPORT Dark Grey Hexagon Matte Glazed Mosaic



DAVENPORT Dawn Blend Chain Matte Mosaic







WALL




White



Light Grey



Ash



Stone



Pale Green



Blue



Smoke



Dark Grey



Black

WHITE



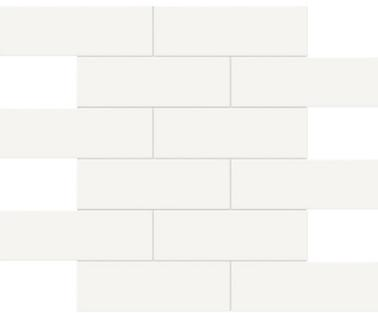
2x2




2" Hex*




1" Hex




2x6 Brick*



2x6 Herringbone*




2x5 Picket*



3/4 Penny Round



Scallop




Beveled Arabesque

*Stock Sizes


LIGHT GREY




2x2




2" Hex




1" Hex




Light Grey 2x6 Brick



2x6 Herringbone




2x5 Picket



3/4 Penny Round



Scallop




Beveled Arabesque


ASH




2x2




2" Hex




1" Hex




Ash 2x6 Brick



2x6 Herringbone




2x5 Picket



3/4 Penny Round




Scallop




Beveled Arabesque


STONE




2x2




2" Hex




1" Hex




Stone 2x6 Brick



2x6 Herringbone



2x5 Picket



3/4 Penny Round




Scallop




Beveled Arabesque


SMOKE




2x2




2" Hex




1" Hex




Smoke 2x6 Brick



2x6 Herringbone




2x5 Picket




3/4 Penny Round



Scallop



Beveled Arabesque




1" Hex White/Smoke




Basketweave White/
Smoke


DARK GREY




2x2




2" Hex




1" Hex




Dark Grey 2x6 Brick




2x6 Herringbone




2x5 Picket



3/4 Penny Round




1" Hex White/Dark Grey




Basketweave White/
Dark Grey


BLACK



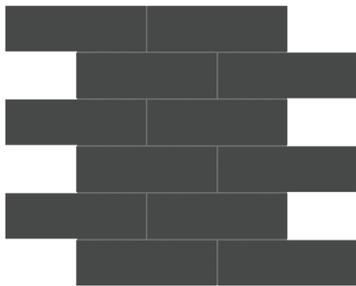
2x2



2" Hex




1" Hex




Black 2x6 Brick



2x6 Herringbone



2x5 Picket



3/4 Penny Round




1" Hex White/Black




Basketweave White/
Black


PALE GREEN




2" Hex



3/4 Penny Round



2x6 Brick




2x6 Herringbone



Scallop



Beveled Arabesque




1" Hex White/Pale Green




Basketweave White/
Pale Green


BLUE




2" Hex



3/4 Penny Round



2x6 Brick



2x6 Herringbone




Scallop



Beveled Arabesque



1" Hex White/Blue




Basketweave White/
Blue

SPRING BLEND



SPRING BLEND COLOR GUIDE
White, Light Grey, Pale Green



Chain




Cubic



Diamond



Hexagon




Plaid

SUMMER BLEND




SUMMER BLEND COLOR GUIDE
White, Ash, Blue



Chain




Cubic



Diamond



Hexagon



Plaid

FALL BLEND




FALL BLEND COLOR GUIDE
White, Stone, Dark Grey




Chain




Cubic



Diamond



Hexagon




Plaid

WINTER BLEND




WINTER BLEND COLOR GUIDE
White, Smoke, Black




Chain




Cubic



Diamond




Hexagon




Plaid

FROST BLEND




FROST BLEND COLOR GUIDE
White, Blue, Black




Chain




Cubic



Diamond



Hexagon



Plaid

AVAILABLE SIZES

	WALL						BEVELED	
	8x24	8x16	4x16	4x12	6x6	3x6	4x12	3x6
Ash	G	G	M, G	G		G	G	
Black			M, G			G		
Blue			M, G			G		
Dark Grey			M, G			G		
Light Grey	G	G	M, G	G		G	G	
Pale Green			M, G			G		
Smoke			M, G			G		
Stone			M, G			G		
White	G	G	M, G	G	G	M, G*	G	G

	MOSAIC								
	2x6 Herring-bone	2x6 Brick	2x5 Picket	0.75 Penny Round	2x2	2" Hex	Beveled Arabesque	Scallop	1" Hex
Ash	M, G	M, G	M, G	M, G	M, UM	M, UM	G	G	
Black	M, G	M, G	M, G	M, G	M, UM	M, UM			
Blue	M, G	M, G		M, G		M	G	G	
Dark Grey	M, G	M, G	M, G	M, G	M	M			
Light Grey	M, G	M, G	M, G	M, G	M, UM	M, UM	G	G	
Pale Green	M, G	M, G		M, G	M				
Smoke	M, G	M, G	M, G	M, G	M	M	G	G	M
Stone	M, G	M, G	M, G	M, G	M, UM	M, UM	G	G	M
White	M, G*	M, G*	M, G*	M, G	M	M*	G	G	M

	MOSAIC		PATTERN MOSAIC				
	Basket-weave	1" Hex Accent Dot	Plaid	Chain	Cubic	Hexagon	Diamond
Spring Blend - White/Light Grey/Pale Green			M	M	M	M	M
Summer Blend - White/Ash/Blue			M	M	M	M	M
Fall Blend - White/Stone/Dark Grey			M	M	M	M	M
Winter Blend White/Smoke/Black			M	M	M	M	M
Frost Blend - White/Blue/Black			M	M	M	M	M
White/Black	M	M					
White/Blue	M	M					
White/Dark Grey	M	M					
White/Pale Green	M	M					
White/Smoke	M	M					

M= Matte, G= Glossy, UM= Unglazed Matte | *Stock Size

Lead times for specialty & non-stocked items varies depending on product ordered, quantity, and destination. Please contact Architessa to determine the lead time to order samples and material.

Trim options available. Ask your Architessa sales rep for more information.

DESCRIPTION

Decorative versatility and a distinctive contemporary aesthetic - our DAVENPORT collection exudes metropolitan inspiration. DAVENPORT's tiles, trims, and mosaics allow unlimited decorative possibilities in a wide range of shapes and refined colors.

INSTALLATION & MAINTENANCE

DAVENPORT may be installed using standard porcelain/ceramic installation methods and materials, as recommended by the Tile Council of North America (TCNA). An Architessa sales representative will advise you on general installation questions.

TECHNICAL INFORMATION

WALL

TYPE: CERAMIC
ORIGIN: TURKEY
EDGE: PRESSED
THICKNESS: 6-9MM
SHADE VARIATION: V1 - UNIFORM
SURFACE ABRASION: N/A
TRAFFIC RATING: WALL ONLY
DCOF: N/A
BREAKING STRENGTH: >275 LBS
WATER ABSORPTION: <10%
STAIN RESISTANCE: YES
FROST RESISTANCE: NO
ENVIRONMENT: SAFETY
DATA SHEET AVAILABLE

MOSAICS

TYPE: GLAZED PORCELAIN (2x2 AND 2x2
HEX ARE UNGLAZED PORCELAIN)
ORIGIN: MALAYSIA
EDGE: PRESSED
THICKNESS: 6-9MM
SHADE VARIATION: V1 - UNIFORM
SURFACE ABRASION: 4
TRAFFIC RATING: HEAVY RESIDENTIAL &
COMMERCIAL
DCOF: GLOSSY & MATTE FINISH ≥ 0.42 ,
UNGLAZED FINISH ≥ 0.65
BREAKING STRENGTH: >275 LBS
WATER ABSORPTION: $\leq 0.5\%$
STAIN RESISTANCE: YES
FROST RESISTANCE: YES
ENVIRONMENT: SAFETY
DATA SHEET AVAILABLE

PATTERN MOSAIC

TYPE: GLAZED PORCELAIN
ORIGIN: MALAYSIA
EDGE: PRESSED
THICKNESS: 6MM
SHADE VARIATION: V1 - UNIFORM
SURFACE ABRASION: N/A
TRAFFIC RATING: HEAVY RESIDENTIAL &
COMMERCIAL
DCOF: ≥ 0.42
BREAKING STRENGTH: >230 LBS
WATER ABSORPTION: $\leq 0.5\%$
STAIN RESISTANCE: YES
FROST RESISTANCE: YES
ENVIRONMENT: SAFETY
DATA SHEET AVAILABLE

CONTACT INFORMATION:

www.architessa.com

1.800.287.1742

For general sales inquiries: sales@architessa.com

For commercial & hospitality sample requests: samples@architessa.com

Headquarters: 1803 Research Blvd. Suite 402 Rockville, MD 20850