

"AZUMA" STYLE ORIGAMI BAG

DESIGNED BY AYUMI YAMADA

MAKE AN ECO-FRIENDLY BAG!









FINISHED SIZE: 20 IN. X 12 IN.

MATERIALS

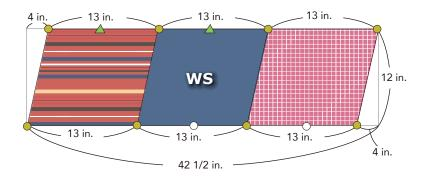
- Fabric: 43 in. x 13 in.
- Lining Fabric: 43 in. x 13 in.
- Matching Sewing Thread

TOOLS

- Stitch Guide (Art No. 9584)
- Hot Hemmer (Art No. 7806)
- Fork Pins (Art No. 2401)
- Wonder Clips (Art No. 3155)
- Clover Rotary Cutter 45mm (Art No. 7500)
- Roll & Press (Art No. 7812)
- Curved Tailor' Awl (Art No. 4880)
- Water Erasable Marker Fine (Art No. 515)
- Sewing Machine
- Iron
- Ruler

INSTRUCTIONS

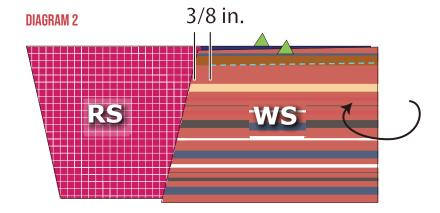
DIAGRAM 1



Following Diagram I, measure out the fabric and lining.
On WS of fabric mark the dots and notches using a water erasable marker, in the positions shown.

Draw a 3/8 in. seam allowance around the edge and cut out both the fabric and lining.





2. Turn fabric over to RS. With RS's together, match up notches as shown in Diagram 2.

Sew along the seam allowance as shown, starting 3/8 in. in from raw edge.







3. Repeat the same process, matching up and sewing together the O dots.



4. Sew the lining fabric in the same way as the outer fabric.

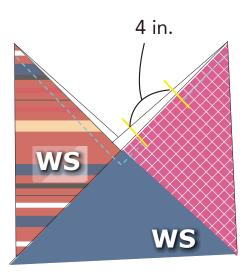


5. With RS's facing together, place inner bag inside the outer bag.

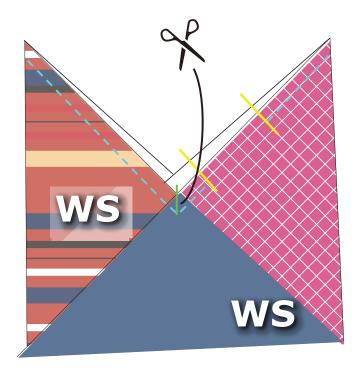
6. Secure everything in place using Wonder Clips.



7. Sew all around the top leaving a 4 in. opening to turn through.







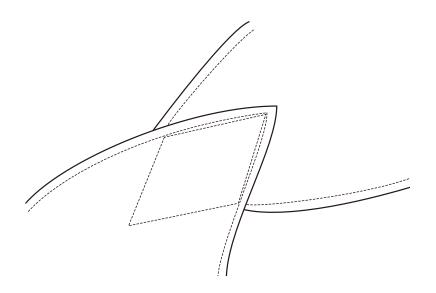
8. Snip a small incision into the "V", taking care not to cut into the seam.



9. Turn bag right side out.

Press the whole bag and top stitch all the way around the top edge of the bag.

10. Join the handle sections together as shown below, placing one over the other and top stitching.



OPTIONAL EMBELLISHMENTS

Attach buttons of choice to the central "V" points or insert a loop on one "V" and a button on the other to close the bag opening.



COVER NEEDLECRAFT, INC.

1441 S Carlos Ave. Ontario, CA 91761

Tel: (800) 233 -1703 Fax: (909) 218-2161

www.clover-usa.com www.clovercatalog.com

Find Us on Social Media:







August 2023

CT0233