

BRIGHT DONE RIGHT

2023 Product Catalog



AMESO

(800) 363-1075 www.jarvislighting.com

ORDER & SHIPPING INFORMATION



"These days, your job requirements change quickly depending on product availability, pricing, and installation guidelines. It's stressful and it makes it difficult to plan and run a profitable job.

We believe you deserve to feel confident in your lighting plan, and we invite you to leverage our extensive product knowledge.

We understand the pressure of delivering on a big contract. We've worked on thousands of projects and partnered with hundreds of trade allies (ESCOs) to execute big projects with no surprises.

Call today and let us help. Now, you can stop worrying about the "what ifs" and instead plan and install your lighting with confidence."

Jarvis Lighting is a manufacturer of LED light fixtures, focused on the production of high quality, high efficiency commercial lighting. Our products are designed to be simple and durable, allowing for faster production and installation. This provides greater value and savings for our customers.

The company was founded in 2002. Company offices and the primary manufacturing facility are located near O'Hare airport in Schaumburg, Illinois. Jarvis Lighting is a proud supporter of US manufacturing and US job creation.

We offer lights for a variety of applications including wall pack security lighting, parking lot area lighting, parking garage lighting, petroleum canopy and pole lighting. All of our products have undergone rigorous design and internal testing before being sent to an independent lab for further testing. In addition to being ETL or UL listed, many of our products are also qualified by the Designlights Consortium[®] (DLC).

- email: info@jarvislighting.com
- fax: (312) 284-5576
- phone: (800) 363-1075
- mail: Jarvis Lighting 1054 National Parkway Schaumburg, IL 60173
- online: www.jarvislighting.com

Terms and Conditions

All orders subject to Jarvis Lighting terms and conditions, available at www.jarvislighting.com

💮 www.jarvislighting.com | 🔇 (800) 363-1075

TABLE OF CONTENTS



Network Lighting Controls

Indoor Lights

High Bays	9
Panels / Troffers 10-12	2
Strip Lights	5
Cooler Lighting 17	7
Emergency and Exit Lighting	3

Outdoor Lights

Area Lighting	19-22
Wall Packs	23-29
Flood Lights	30-31
Dusk-to-Dawn / Bollards / Post Top	32-34
Petroleum Canopy Lights	35-37
Ceiling / Canopy Lights	38-40

Accessories

Light Poles, Tenons, Mounting Adapters	41-45
Photocells	46-47
PhotoMotion [™] Sensors	48-51



The Jarvis Link system is a **wireless network** that allows you to **control your lighting remotely.** When installed in light fixtures and properly set up, it can help you **manage your lighting more effectively and save energy.**



The Jarvis Link System is a **DLC NLC 5.0** (Networked Lighting Controls) qualified lighting system.



The Jarvis Link System is a networked lighting system. All luminaires feature **network interoperability** via the Bluetooth wireless standard. Jarvis Link is a member of the Bluetooth Special Interest Group.



Each luminaire on the system utilizes a **wireless communication module**. Some luminaires utilize a combination of PIR occupancy motion sensors, photocell sensors, daylight harvesting sensors, and other sensors.



All control methods include **dimming** functionality.



Occupancy sensors allow for **adjustable timeout settings**. Typical timeout settings allow for luminaires to be turned on at 100% brightness when a space is occupied. After 10 minutes of no occupancy, luminaires dim to 30% brightness. After one additional minute of no occupancy, the luminaires turn off. **Time settings are adjustable**. Brightness levels are adjustable. The fade transition time between brightness settings is adjustable.



The system is commissioned via the **Jarvis Link App**, which is available on the Apple App Store. When a project is created in the app, site layouts can be uploaded, lighting zones can be created, and each zone's behavior or behaviors can be created. Once a project is commissioned, luminaires are typically controlled via commands issued by integrated or remote sensors.



Luminaires can be **controlled onsite using an iPad via the Jarvis Link app**, **via onsite sensors, or via onsite Bluetooth switches.** All luminaires onsite are accessible via the Jarvis Link app and can be controlled through a central location. Luminaires can also be commissioned to be controlled remotely via a centralized gateway accessed through a web browser.



Zone status and individual luminaire status is visible in the Jarvis Link App. Luminaires can be controlled via the app and can be turned on or off, and dimming levels can be adjusted via the app. Fixtures report their status back to the app to confirm they are connected and functioning correctly.



Selectable zone behaviors include motion sensing, photocell sensing, a combination of motion and photocell sensing, daylight harvesting, multiple scenes, scheduling (via gateway or timekeeping unit), or manual control via bluetooth switch.



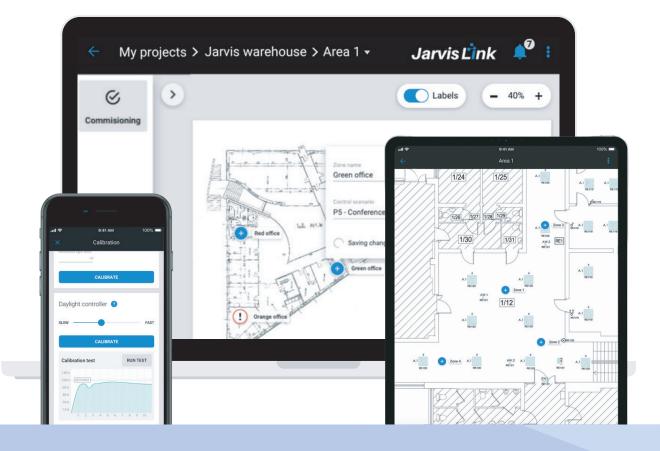
The system allows for **multiple zones**.



The system allows for high-end and low-end trimming.



The system allows for **multiple scenes or profiles to be applied to a zone**. Scenes or profiles can be changed via a permanently installed Bluetooth switch or using an iPad or iPhone via the Jarvis Link app.



HBL-A Series LED Linear High Bay



Product Highlights

 Compatible with Jarvis Link networked lighting control systems

4)

+)

Z10 ready

*)

=)

9

- 0-10V dim-to-off + 12v auxiliary power for accessories and wattage option available
- 150 lm/w efficacy
- 10 Year Warranty

Ordering Guide: Example: HBL-A-1x2-24L-50K-Z10R

Product Family	Housing Size	Lumen Output / Wattage	сст	Dimming/Control
HBL-A	1x2 - 1ft x 2ft	12L - 12,300 lm / 80 W	40K - 4000K	Z10R - Z10 Ready
Linear High Bay	1x4 - 1ft x 4ft	16L - 16,800 lm / 110 W	50K - 5000K	
		24L - 25,150 lm / 165 W		
		33L - 32,300 lm / 220 W		
		45L - 44,400 lm / 300 W		

Variants in blue are typically quick ship items. Other variants are typically special order with longer lead time.





HBL-DCH Series LED Linear High Bay



Product Highlights

- Compatible with Jarvis Link networked lighting control systems
- Z10 ready
- 0-10V dim-to-off + 12v auxiliary power for accessories
- 150 lm/w efficacy
- Adjustable color temperature and wattage options
- 10 Year Warranty

Ordering Guide: Example: HBL-DCH-36ML48-UV-40K/50K-Z10R

Product Family	Lumen Output / Wattage	Voltage	ССТ	Dimming/Control
HBL-DCH Linear High Bay	13ML20 - 13,950 lm / 90 W (Selectable) 15,750 lm / 105 W	120-277V 4000K	40K/50K - 4000K /	Z10R - Z10 Ready
	20,150 lm / 130 W 17ML23 - 17,250 lm / 115 W (Selectable) 20,150 lm / 130 W 23,250 lm / 155 W 23ML31 - 23,250 lm / 155 W (Selectable) 27,000 lm / 150 W 31,500 lm / 210 W 36ML48 - 36,000 lm / 240 W (Selectable) 40,000 lm / 270 W 46,500 lm / 310 W	HV - 277-480V	5000K	

Variants in blue are typically quick ship items. Other variants are typically special order with longer lead time.



A51-A Series LED High Bay Luminaire



Product Highlights

- Impact resistant lens designed for maximum illumination
- Round UFO design for easy installation
- 0-10V dim-to-off + 12v auxilary power for accessories
- Compatible with Jarvis Link networked lighting control systems
- Z10 Ready
- 10 Year Warranty



Ordering Guide: Example: A51-A-22L-50K-90-DTO-Z10R

Product Family	Lumen Output / Wattage	ССТ	Beam Angle	Dimming Capability	Control	Factory Installed Accessories
A51-A	15L - 14,854 lm / 100 W 22L - 22,887 lm / 150 W	40K - 4000K 50K - 5000K	90 - 90° beam angle	DTO - 0-10V dim-to-off	Z10R - Z10 Receptacle Installed	+ A328M - Microwave PhotoMotion™ Sensor*
	30L - 30,903 lm / 200 W 36L - 36,238 lm / 240 W	JUR - JUUUR		+12v Aux	[blank] - Without Z10 Receptacle	+ A336P - PIR PhotoMotion™ Sensor**

Variants in blue are typically quick ship items. Other variants are typically special order with longer lead time. * Requires A329 remote control for custom programming

** Requires A315 remote control for custom programming



HBR-G2 Series LED Round High Bay

Product Highlights

- Compatible with Jarvis Link networked lighting control systems
- Z10 ready
- 0-10V dim-to-off + 12v auxiliary power for accessories
- 140 lm/w efficacy
- 10 year warranty



Ordering Guide: HBR-G2-13ML20-30K/35K/40K/50K-90-WHT-Z10R

Product Family	Lumen Output / Wattage	сст	Beam Angle	Housing Color	Dimming/ Control
HBR-G2 UFO Highbay	13ML20 - 13,000 lm / 80 W (Selectable) 15,400 lm / 110 W	30K/35K/ 40K/50K -	90 - 90° beam	WHT - White	Z10R - Z10
	20,000 lm / 150 W 23ML30 - 23,100 lm / 165 W ^(Selectable) 26,600 lm / 190 W 30,800 lm / 220 W	3000K / 3500K / 4000K / 5000K Adjustable CCT	angle	BLK - Black	Ready

Variants in blue are typically quick ship items. Other variants are typically special order with longer lead time.







JTRF Series LED Troffer Luminaire



Product Highlights

- Compatible with Jarvis Link networked lighting control systems
- Fits standard drop-ceilings
- 10 Year Warranty
- Wattage and CCT Adjustable

- Optics designed to reduce unwanted glare
- Slim housing for low clearance applications

Ordering Guide Example: JTRF-24-3ML6-35K/40K/50K-DTO

Product Family	Size	Lumen Output / Wattage	сст	Dimming	Factory Installed Accessories/Controls
JTRF - Center Basket LED Troffer	22 - 2ftx2ft 24 - 2ftx4ft	 2ML3 - 2,000 Adjustable Im / 16 W 2,500 Adjustable Im / 20 W 3,000 Adjustable Im / 24 W 3,375 Adjustable Im / 27 W 2ML5 - 2,500 Adjustable Im / 20 W 3,250 Adjustable Im / 26 W 4,250 Adjustable Im / 26 W 5,200 Adjustable Im / 34 W 5,200 Adjustable Im / 40 W 3ML6 - 3,047 Adjustable Im / 40 W 4,980 Adjustable Im / 40 W 5,603 Adjustable Im / 45 W 6,470 Adjustable Im / 50 W 	40K - 4000K 50K - 5000K 35K/40K/50K - 3500K/4000K/5000K Adjustable CCT	DTO - 0-10V Dim-To-Off	+ Jarvis Link WCM - Wireless Control Model* + Jarvis Link Sensor (8-13ft) - Slim Wireless Low Bay Sensor*

* Jarvis Link System Requires Prior Training With Jarvis Representative





JTRFRK Series LED Troffer Retrofit Luminaire



Product Highlights

- Compatible with Jarvis Link networked lighting control systems
- Designed for easy 1-person retrofit installation
- 10 Year Warranty

- Wattage and CCT Adjustable
- Optics designed to reduce unwanted glare
- Slim housing for low clearance applications

Ordering Guide Example: JTRF-24-3ML6-35K/40K/50K-DTO

Product Family	Size	Lumen Output / Wattage	сст	Dimming	Factory Installed Accessories/Controls
JTRFRK - Center Basket LED Troffer	22 - 2ftx2ft 24 - 2ftx4ft	 2ML3 - 2,117 Adjustable Im / 16 W 2,535 Adjustable Im / 20 W 3,049 Adjustable Im / 24 W 3,557 Adjustable Im / 27 W 2ML5 - 2,590 Adjustable Im / 20 W 3,250 Adjustable Im / 26 W 4,250 Adjustable Im / 34 W 5,200 Adjustable Im / 40 W 	50K - 5000K 35K/40K/50K - 3500K/4000K/5000K Adjustable CCT	DTO - 0-10V Dim-To-Off	+ Jarvis Link WCM - Wireless Control Model* + Jarvis Link Sensor (8-13ft) - Slim Wireless Low Bay Sensor*

* Jarvis Link System Requires Prior Training With Jarvis Representative





JLP Series LED Backlit Panel Luminaire



Product Highlights

- Adjustable Wattage and CCT
- Panel design minimizes glare
- Includes 0-10V dimming capability
- Backlit panel design provides higher efficacy and longevity
- Fits all standard T-grid drop ceilings with both wide and narrow T-bars
- 10 Year Warranty

Ordering Guide Example: JLP-24-3ML5-35K/40K/50K

Product Family	Housing Size	Lumen Output / Wattage	100
JLP - Backlit Panel Light	14 - 1ft x 4ft 22 - 2ft x 2ft 24 - 2ft x 4ft	14-2LM3 - 3,570 lm / 18 W 3,570 lm / 24 W 3,570 lm / 28 W *Available for 1x4 22-2ML3 - 3,825 lm / 18 W 3,825 lm / 24 W 3,825 lm / 30 W *Available for 2x2 24-3ML5 - 5,738 lm / 30 W 5,738 lm / 40 W 5,738 lm / 45 W	35K/40K/50K - 3500K/4000K/5000K Adjustable CCT





LSL3 Series LED Linear Strip



Product Highlights

- Sleek, linear fixture
- Designed to easily replace HID and fluorescent fixtures
- Durable stamped steel housing and polycarbonate lens
- Suitable for both surface and suspended mounting
- 0-10V dimming + 12v auxiliary power for accessories
- Adjustable color temperature and wattage

4)

• 10 Year Warranty

0

Ordering Guide Example: LSL3-4-3ML6-35K/40K/50K

Product Family	Fixture Length & Lumen Output / Wattage	сст	Factory Installed Accessories/Controls
LSL3 - Adjustable Linear Strip	2-1ML3 - 2ft - 1,950 lm / 15 W 2,600 lm / 20 W 3,273 lm / 25 W 4-3ML6 - 4ft - 3,900 lm / 30 W 4,964 lm / 40 W 6,346 lm / 50W 8-8L - 8ft - 8,387 lm / 64 W	35K/40K/50K - 3500K/4000K/5000K Adjustable CCT	+ Jarvis Link WCM - Bluetooth Wireless Control Module*

Includes junction box mounting plate and fasteners for surface mount installation.

* Jarvis Link System Requires Prior Training With Jarvis Representative



(#) www.jarvislighting.com | 🔇 (800) 363-1075

LSLN Series LED Linear Strip



Product Highlights

Sleek, linear fixture

- Designed to easily replace HID and fluorescent fixtures
- Durable stamped steel housing and polycarbonate lens
- Suitable for both surface and suspended mounting

- Z10 ready
- 0-10V dimming + 12v auxiliary power for accessories
- Adjustable color temperature and wattage
- 10 Year Warranty

Ordering Guide Example: LSLN-4-1ML5-35K/40K/50K-Z10R

Product Family	Length	Lumen Package / Wattage	сст	Dimming/ Control
LSLN Adjustable Linear Strip	4 - 4ft 8 - 8ft	1ML5 - 1,920 lm / 15 W (Selectable) 3,151 lm / 24 W 3,976 lm / 30 W 5,199 lm / 40 W 5ML10 - 5,954 lm / 45 W (Selectable) 7,862 lm / 60 W 9,079 lm / 70 W 10,747 lm / 80 W	35K/40K/50K - 3500K/4000K/5000K Adjustable CCT	Z10R - Z10 Ready

Includes junction box mounting plate and fasteners for surface mount installation





SRK-N Series LED Linear Strip Retrofit



Product Highlights

- Sleek, linear retrofit solution
- Designed to easily replace HID and fluorescent fixtures
- Durable stamped steel housing and polycarbonate lens
- Z10 ready

in X

- 0-10V dimming + 12v auxiliary power for accessories
- Adjustable color temperature and wattage
- 10 Year Warranty

Ordering Guide Example: SRK-N-4-2ML5-35K/40K/50K-Z10R

Product Family	Length	Lumen Package / Wattage	сст	Dimming/ Control
SRK-N Linear Strip Retrofit Kit	4 - 4ft	2ML5 - 2,428 lm / 18 W ^(Selectable) 3,250 lm / 25 W 3,900 lm / 30 W 5,061 lm / 40 W	35K/40K/50K - 3500K/4000K/5000K Adjustable CCT	Z10R - Z10 Ready





JSK Series LED Magnetic Strip Kit



Product Highlights

- Optimized for fast and easy LED upgrade of existing 2x2 or 2x4 troffers
- Quickly retrofit T12, T8, or T5 tubes
- Frosted polycarbonate lens for uniform light distribution
- 0-10V dimming
- 10 Year Warranty



Ordering Guide Example: JSK-4-4-72W-40K-DTO

Product Family	Length	# of LED Strips	Wattage / Lumen Output	сст	Dimming/Control
JSK	2 - 2ft kit	2 - 2 LED strips	16 W / 2,035 lm	35K - 3500K	[blank] - 0-10V Dimming
Magnetic Strip Kit	4 - 4ft kit	3 - 3 LED strips	24 W / 3,128 lm	40K - 4000K	DTO - 0-10V Dim + 12v Aux
		4 - 4 LED strips	36 W / 4,660 lm	50K - 5000K	
			54 W / 6,515 lm		
			72 W / 8,645 lm		

Variants in blue are typically quick ship items. Variants in white are typically special order with longer lead time.



RLED-G2 Series LED Cooler Door Luminaire



Product Highlights

- Available in two lengths to fit 5' and 6' cooler doors
- Easy Installation, link up to 10 lights together (up to 200W in series)
- 3 foot quick connect power plug accessory available
- Combines LED technology with a traditional form
- Anti-fog, Anti-Corrosion fixture
- Unique beam angle offers improved light dispersion
- 10 year warranty



Ordering Guide: Example: RLED-G2-5-2L-50K

Product Family	Length	Lumen Output / Wattage	ССТ
RLED - G2 - Cooler light	5 - 5 feet 6 - 6 feet	2L - 2,000 lm / 20 W 3L - 3,000 lm / 22 W	50K - 5000K



EXT-EMER Exit Sign and Emergency Lighting



Product Highlights

- LED indicator light & push button test switch
- Ultra visible 6" letter height
- Slim design thermoplastic housing can fit almost anywhere
- 90 minutes of emergency operation during power outage
- UL-94V-0 flame rating flame retardant





Ordering Guide Example: EXT-EMER-LL / EXT-EMER-LC-R

Product Family	EMER Light / Exit Sign / Combo Type / Wattage	Exit Sign Color
EXT-EMER -	SL - Small Emergency Light / 2 W	[Blank] - Emergency Light Only
Emergency Exit Sign	LL - Large Emergency Light / 2.4 W	R - Red Exit Sign
and Lighting	SC - Small Emergency Light / Exit Sign Combo / 3 W	G - Green Exit Sign
	LC - Large Emergency Light / Exit Sign Combo / 4 W	
	E - Exit Sign / 1 W	



JSAL-G2 Series LED Slim Area Light



Product Highlights

- Multiple optics available
- 0-10V dim-to-off + 12v auxiliary power for accessories
- Adjustable color temperature and wattage option available
- Compatible with Jarvis Link networked lighting control systems
- Z10 Ready
- 10 Year Warranty



Product Family	Lumen Package / Wattage	сст	Voltage	Optics	Housing Color	Dimming/ Control	Mounting Arm Accessories	Factory Installed Accessories
JSAL-G2 - Slim LED	14L - 14,412 lm / 100 W	40K - 4000K	UV - 120-277V	T3 - Type III	BRZ - Bronze	Z10R - Z10 Ready	SFM - Slipfiter	+ A306 + A307
Area Light	21L - 21,919 lm / 150 W 28L - 29,931 lm / 200 W 33L - 35,317 lm / 240 W 42L - 44,288 lm / 300 W 14ML28 - 14,000 lm / 200 W 21,000 lm / 200 W 27,908 lm / 300 W 28ML42 - 28,0000 lm / 200 W 33,600 lm / 240 W 41,783 lm / 300 W	50K - 5000K 30K/40K/50K - 3000K/4000K/ 5000K Adjustable CCT		T3LT - Type III Left Throw T3RT - Type III Right Throw T4 - Type IV T5 - Type V	WHT - White	DM - 0-10V Dimming	QA - Quick Mounting Direct Arm for Square/Round Poles TQA - Adjustable Quick Mounting Direct Arm for Square/Round Poles BR - Trunnion	Twist Lock Photocell

Variants in blue are typically quick ship items. Other variants are typically special order with longer lead time.



💮 www.jarvislighting.com | 🖑 (800) 363-1075

PLI Series LED Area Light



Product Highlights

- Compatible with Jarvis Link networked lighting control system
- Z10 ready

- 0-10V dim-to-off + 12v auxiliary power for accessories
- Adjustable color temperature and wattage options
- 10 Year Warranty



Ordering Guide: Example: PLI-36ML46-50K-HV-T3-BRZ-Z10R-SFM

Product Family	Lumen Outout / Wattage	сст	Voltage	Optics	Housing Color	Dimming/ Control	Mounting Arm Accessories
PLI LED Area Light	12ML22 - 12,240 lm / 80 W (Selectable) 15,300 lm / 100W 18,000 lm / 120 W 22,650 lm / 150 W 36ML46 - 36,240 lm / 240 W (Selectable) 39,000 lm / 260 W 42,000 lm / 280 W 46,810 lm / 310 W	30K - 3000K 40K - 4000K 50K - 5000K	HV - 277-480V	T3 - Type III	BRZ - Bronze	Z10R - Z10 Ready	SFM - Slipfiter QA - Quick Mounting Direct Arm for Square/Round Poles TQA - Adjustable Quick Mounting Direct Arm for Square/Round Poles BR - Trunnion

Variants in blue are typically quick ship items. Other variants are typically special order with longer lead time.





JSAL Series LED Slim Area Light



Product Highlights

- Die-cast aluminum housing with durable powercoat finish
- Available with 4 different mount arm options
- 1-10V Dimming capable
- Available with a variety of photocells and motion sensors to maximize energy savings
- 10 Year warranty



Ordering Guide Example: JSAL-G2-28L-50K-UV-T4-BRZ-Z10R-QA

Product Family	Lumen Package	сст	Voltage	Optics	Housing Color	Dimming/ Control	Mounting Arm Accessories	Factory Installed Accessories
JSAL - Slim LED Area Light	14L - 14,298 lm / 100 W 19L - 19,500 lm / 150 W	50K - 5000K	UV - 120-277V	T3 - Type III	BRZ - Bronze	DM - 0-10V	SFM - Slipfiter QA - Quick Mounting	+ A306 + A307 - Twist Lock
U	27L - 27,880 lm / 200 W 33L - 33,849 lm / 240 W 39L - 39,000 lm / 300 W				WHT - White SMG -	Dimming	Direct Arm for Square/Round Poles TQA - Adjustable Quick Mounting Direct Arm	Photocell + Jarvis Link WCM - Bluetooth Wireless Control Module*
					Silver Metallic Gray		Mounting Direct Arm for Square/Round Poles	+Jarvis Link Sensor (8-30ft) - Bluetooth Wireless
					Available in 14L + 19L		BR - Trunnion	'PIR Sensor

Variants in blue are typically quick ship items. Other variants are typically special order with longer lead time. * Jarvis Link system requied prior trainining with Jarvis representative



CBR Series LED Cobra Head Street Light Luminaire



Product Highlights

- High efficacy and long lasting LEDs
- Die-cast aluminum housing with durable powercoat finish
- Available with factory installed twist-lock photocell to maximize energy savings
- Installs directly to light pole no mounting arm required
- 10 Year warranty



Ordering Guide Example: CBR-22L-50K-UV-GRY

Product Family	Lumen Package	сст	Voltage	Housing Color	Factory Installed Accessories
CBR - LED Cobra Head Street Light	15L - 15,000 lm / 100 W 22L - 22,000 lm / 150 W	50K - 5000K	UV - 120-277V	GRY - Gray	PC - Twist Lock Photocell



FlexPack™ LUMOS Series LED Wall Pack Luminaire



Product Highlights

- Patented FlexPack[™] Design
- LED optics provide uniform light pattern with minimal glare
- 2 Different housing sizes available for wide variety of applications
- Available with factory installed motion sensor
- 0-10V Dimming capable
- Impact resistant and tamper resistant polycarbonate lens
- 10 Year warranty



Baseplate Mounting Orientation Options



Full Cut-Off Orientation:

Baseplate is positioned with large

Lens is parallel with the ground.

Light is directed down and forward with zero light emitted above the horizon.





Forward Throw Orientation: Baseplate is positioned with large side down.

Lens is tilted back to project light farther forward.

Ordering Guide Example: LUMOS-4L-40K-UV-BRZ-DM

Product Family	Lumen Output / Wattage	ССТ	Voltage	Housing Color	Dimming / Control	Factory Installed Accessories
LUMOS Flexpack™ Bronze LED Wall Pack	4L - 4,305 lm / 35 W 5L - 5,952 lm / 48 W 9L - 9,672 lm / 78 W 11L - 11,808 lm / 96 W	40K - 4000K 50K - 5000K	UV - 120-277V	BRZ - Bronze WHT - White	DIM - 0-10V Dimming	+A299 - 120- 277V Button Photocell +A300 - 120V Button Photocell + Jarvis Link WCM - Bluetooth Wireless Control Module* + Jarvis Link Sensor (8-30ft) -
						Bluetooth Wireless PIR Sensor*

side up.

Variants in blue are typically quick ship items. Other variants are typically special order with longer lead time. *Jarvis Link System Requires Prior Training With Jarvis Representative





AWP Series LED Wall Pack Luminaire



Product Highlights

- Unique Flexpack™ design
- Adjustable color temperature and wattage
- Slim, compact housing
- 10 Year Warranty



Baseplate Mounting Orientation Options



Full Cut-Off Orientation: Baseplate is positioned with large side up.

Lens is parallel with the ground. Light is directed down and forward with zero light emitted above the horizon.



Forward Throw Orientation: Baseplate is positioned with large side down. Lens is tilted back to project light farther forward.

Ordering Guide Example: AWP-3ML6-30K/40K/50K-UV-BRZ

Product Family	Lumen Output / Wattage	ССТ	Voltage	Housing Color	Factory Installed Accessories
AWP - Compact FlexPack	3ML6 - 3,213 lm / 20W 5,075 lm / 34W 6,677 lm / 45 W	30K/40K/50K - 3000K/4000K/5000K Adjustable CCT	UV - 120-277V	BRZ - Bronze	+ A299 - 120-277V Button Photocell + A300 - 120V Button Photocell





FlexPack™ AL Series Wall Pack Luminaire



Product Highlights

- Patented FlexPack[™] Design
- High clarity tempered glass lens
- Product is manufactured in the US of US and Imported Parts
- Sized to cover wall scars left by previous lights
- UV-resistant powdercoat finish avoids fading and flaking
- Available in a variety of color temperatures and input voltage ranges
- 0-10V Dimming capable
- 10 Year warranty



One Light Fixture - Multiple Applications



Full Cut-Off Applications:

Baseplate is positioned with large side up. Glass is parallel with the ground. Light is directed down and forward with zero light emitted above the horizon.



Forward Throw Applications:

Baseplate is positioned with large side down. Glass is tilted back to project light farther forward.

Ordering Guide *Example: AL-250-40K-W-BRZ/AL-400-BRZ*

Product Family	Metal Halide Equlivant Lumen Output / Wattage	ССТ	Input	Optics	Housing Color	Dimming
AL - FlexPack LED Wallpack w/Glass Lens	100 - 3,182 lm / 29 W 250 - 6,354 lm / 56 W 320 - 10,630 lm / 83 W 400 - 13,350 lm 104 W	30K - 3000K 40K - 4000K [Blank] - 5000K	[Blank] - 120-277V HV - 347-480V *Available for 250, 320, 400	W - Traditional Wide Forward Throw Optics [Blank] - Traditional Forward Throw Optics *Available for 400	BRZ - Bronze WHT - White	[Blank] - 0-10V Dimming



JPACK-G2 Series LED Wall Pack Luminaire



Product Highlights

- Sized to cover wall scars left by previous lights
- LEDs are separated from power supply for better thermal performance
- High clarity prismatic glass lens
- 1-10V Dimming available
- 10 Year Warranty



Ordering Guide: Example: JPACK-G2-7L-50K-UV-BRZ-DM

Product Family	Lumen Output	ССТ	Input	Housing Color	Dimming
JPACK-G2 - Traditional LED Wallpack w/Glass Lens	3L - 3,360 lm / 28 W 7L - 7,766 lm / 60 W 10L - 10,008 lm / 80 W	50K - 5000K	UV - 120-277V	BRZ - Bronze	DM - 1-10V Dimming



WMFT Series LED Wall Pack Luminaire



Product Highlights

- High clarity prismatic glass lens
- Product is manufactured in the US of US and Imported Parts
- Sized to cover wall scars left by previous lights
- Compatible with many photocells and motion sensors
- UV-resistant powdercoat finish avoids fading and flaking
- 0-10V Dimming available
- 10 Year Warranty





Ordering Guide Example: WMFT-250-50K-UV-FT-BRZ-DM

Product Family	Metal Halide Equivalent Lumen Output / Wattage	ССТ	Input	Optics	Housing Color	Dimming
WMFT Traditional LED Wallpack w/Glass Lens	100 - 3,200 lm / 25W 250 - 6,451 lm / 52W 320 - 9,503 lm / 77 W 400 - 12,760 lm / 103 W	30K - 3000K 40K - 4000K 50K - 5000K	UV - 120-277V HV - 347-480V *Available for 250 + 320	FT -Traditional Forward Throw Optics	BRZ - Bronze WHT - White	DM - 0-10V Dimming



JMP Series LED Small Wallpack Luminaire



Product Highlights

- Wattage and CCT Adjustable
- LED optics provide uniform light pattern with minimal glare
- Built-in photocell

- 0-10V Dimming capable
- Impact resistant and tamper resistant polycarbonate lens
- 10 Year warranty





Ordering Guide Example: JMP-2ML3-30K/40K/50K-BRZ

Product Family	Lumens Package / Wattage	ССТ	Housing Color
JMP - LED Small Wallpack	2ML3 - 2,025 lm / 15 W 2,800 lm / 20 W 3,500 lm / 25 W	30K/40K/50K - 3000K/4000K/5000K Adjustable CCT	BRZ - Bronze





FlexPack™ AL-EMER Series Battery Backup Wall Pack Luminaire



Product Highlights

- Patented FlexPack[™] Design
- High clarity tempered glass lens
- Product is manufactured in the US of US and Imported Parts
- Sized to cover wall scars left by previous lights
- UV-resistant powdercoat finish avoids fading and flaking

- Meets UL 924 Emergency Lighting Standard and is compliant with NFPA 101 Life Safety Code*
- Provides at least 90 minutes of outdoor illumination
- 0-10V Dimming capable
- 5 Year warranty



Ordering Guide Example: AL-EMER-320-BRZ

Product Family	Metal Halide Equivalent Lumen Output / Wattage	сст	Input	Optics	Housing Color	Dimming
AL-EMER - Emergency Battery Backup FlexPack LED Wallpack w/Glass Lens	100 - 3,182 lm / 29 W 250 - 6,354 lm / 56 W 320 - 10,630 lm / 83 W	30K - 3000K 40K - 4000K [Blank] - 5000K	[Blank] - 120-277V	[Blank] - Traditional Forward Throw Optics	BRZ - Bronze WHT - White	[Blank] - 0-10V Dimming

Listed lumen output represents fixture operating under primary power. When operating under battery power lumen output is approximately 1,000 lumens.

*Must be installed according to Jarvis Lighting guidelines



FLD-G2 Series LED Flood Light Luminaire



Product Highlights

- Durable die-cast aluminum housing
- Adjustable mounting arms for perfect mounting angle
- Medium wide flood optics NEMA Type 6Hx5V
- Impact resistant lens
- 10 Year Warranty





Ordering Guide: Example: FLD-G2-9L-50K-BRZ-YK-DIM

Product Family	Lumen Output / Wattage	ССТ	Housing Color	Mounting Option	Dimming	Factory Installed Accessories
FLD-G2 - LED Flood Light Luminaire	 1L - 1,790 lm / 15 W 3L - 3,535 lm / 30W 6L - 6,253 lm / 50W 9L - 8,838 lm / 70W 11L - 11,382 lm / 90W 20L - 18,110 lm / 150W 	40K - 4000K 50K - 5000K	BRZ - Bronze	 KM - Knuckle Mount *Avilable for 1L - 9L YK - Yoke Mount *Available for 9L - 20L SFM - Slipfitter Mount *Available for 9L - 20L 	DIM - 0-10V / 1-10V Dimming	+ A299 - 120- 277V Button Photocell + A300 - 120V Button Photocell

Variants in blue are typically quick ship items. Other variants are typically special order with longer lead time.



JF Series UV/HV LED Flood Light Luminaire



Product Highlights

- Slim die-cast aluminum housing with durable powder coat finish
- Adjustable mounting arms for perfect mounting angle
- NEMA Type 7Hx6V Flood Optics
- Impact resistant lens
- 0-10V Dimming capable
- 10 Year warranty





Ordering Guide Example: JF-26L-50K-BRZ-SFM

Product Family	Lumen Output / Wattage	ССТ	Voltage	Housing Color	Mounting Arm	Factory Installed Accessories
JF - LED Flood Light	2L - 2,000 lm / 15 W 3L - 3,600 lm / 27 W 5L - 5,650 lm / 45 W 7L - 7,450 lm / 60 W 8L - 8,900 lm / 70 W 9L - 9,300 lm / 70W 12L - 12,400 lm / 90 W 13L - 13,300 lm / 100 W 18L - 18,000 lm / 135 W 26L - 26,200 lm / 200 W	40K - 4000K 50K - 5000K	[blank] - 120-277V HV - 347-480V *Available for 7L, 9L, 12L, 18L, 26L	BRZ - Bronze	 KM - Knuckle Mount *Available for 2L - 7L TR - Trunnion Mount *Available for 2L - 7L SFM - Slipfitter Mount *Available for 8L - 26L YK - Yoke Mount *Available for 8L - 26L 	+A299 - 120- 277V Button Photocell +A300 - 120V Button Photocell





D2D Series LED Dusk-to-Dawn Luminaire



Product Highlights

- Die-cast aluminum housing with durable powercoat finish
- UV-resistant primatic lens reduces harsh glare
- Available mounting arm kit allows fixture to be either direct or pole mounted
- Includes twist-lock photocell to maximize energy savings
- 10 Year warranty



Ordering Guide Example: D2D-8L

Product Family	Lumen Package	сст
D2D - LED Dusk-to-Dawn	5L - 5,900 lm / 45 W	[blank] - 5000K
	8L - 8,400 Lumens / 65 W	

*Twist lock photocell included **Pole mounting arm sold separately



JBL SERIES LED BOLLARD LUMINAIRE



Product Highlights

- 360° Illumination with zero uplight
- 3.5ft Fixture height with durable powder coat finish
- 1-10V dimming capable
- Wattage and CCT Adjustable
- 10 year warranty



Ordering Guide Example: JBL-1ML3-30K/40K/50K-F-BRZ

Product Family	Lumens Package / Wattage	ССТ	Lens type	Housing Color		
JBL - LED Bollard Light	1ML3 - 1,300 lm / 10 W 1,800 lm / 16 W 2,400 lm / 21 W 3,000 lm / 26 W*	30K/40K/50K - 3000K / 4000K / 5000K Adjustable CCT	F - Lightly Frosted Lens	BRZ - Bronze		
*Listed lumen output and wattage represents fixture operating at 5000K.						



PTL Series LED Post Top Luminaire



Product Highlights

- Wattage and CCT adjustable
- Die-cast aluminum housing with durable powercoat finish
- Zero uplight and symmetrical light distribution
- Ultra clear glass lens
- 1-10V Dimming capable
- 10 Year warranty



Ordering Guide Example: PTL-12ML24-30K/40K/50K-BLK

Product Family	Lumen Package / Wattage	ССТ	Housing Color
PTL - LED Post Top Light	3ML9 - 3,000 / 20 W 4,000 / 30 W 6,000 / 40 W 9,000 / 60 W 12ML24 - 12,800 / 80 W 16,000 / 100 W 19,200 / 120 W 24,000 / 150 W	30K/40K/50K - 3000K / 4000K / 5000K Adjustable CCT	BLK - Black/Coffee





XBEAM[™] Petroleum Canopy LED Luminaire



Product Highlights

- Designed specifically for petroleum canopy use
- CrossBeam[™] optics improve site visibility
- Product is manufactured in the US of US and Imported Parts
- Patented pressure equalization system eliminates gasket fatigue
- Slim design reduces canopy clearance to less than 3"
- 0-10V Dimming available
- 10 Year Warranty



Ordering Guide: Example: XBEAM-600-HO-DM

Product Family	Metal Halide Equivalent Lumen Output / Wattage	Lens Type	Dimming Control
XBEAM - Petroleum Canopy LED Luminaire	300 - 10,890 lm / 77W 400 - 13,110 lm / 105W 600 - 17,420 lm / 150W	[blank] - Prismatic Lens HO - High clarity *Available for 600 only	[blank] - non-dimming DM - 0-10V Dimming





JDS Diamond Series LED Petroleum Canopy Luminaire



Product Highlights

- Die cast aluminum housing with durable powder coat
- Fast 1 person installation
- 0-10V Dimming available
- Uniform illumination with a traditional style drop lens
- 10 Year Warranty



Ordering Guide Example: JDS-20L-50K-WHT-DM

Product Family	Lumens Package / Wattage	ССТ	Housing Color	Dimming/Control
JDS - LED Petroleum	12L - 12,000 lm / 100 W	50K - 5000K	WHT - White	DM - 0-10V Dimming
Canopy Light	20L - 20,000 lm / 150W			



SCRT-320 Series Petroleum Canopy LED Retrofit Kit LSI Scottsdale^{*} Retrofit



Product Highlights

٩

- Sealed optical unit replaces old glass lens
- Existing fixture is left in place with no re-piping of conduit required
- 0-10V Dimming available
- Product is manufactured in the US of US and Imported Parts
- Over 135lm/w
- 10 Year Warranty

Ordering Guide Example: SCRT-320

Product Family	Metal Halide Equivalent / Lumens Package / Wattage	ССТ
SCRT - Petroleum Canopy LED Retrofit	320 - 14,680 lm / 107 W	50K - 5000K

*Scottsdale is a registered trademark of LSI Industries, Inc.





) www.jarvislighting.com | 🚫 (800) 363-1075

PG Series LED Parking Garage Luminaire



Product Highlights

- Die-cast aluminum housing
- Impact resistant polycarbonate lens
- Pendant or surface mounted
- Parking garage optics
- Compatible with 0-10V Dimming controls
- 10 Year Warranty



Ordering Guide Example: PG-100-40K-WHT

Product Family	Metal Halide Equivalent / Lumens Package / Wattage	сст	Housing Color
PG - White Round Parking Garage Fixture	100 - 3,600 lm / 30 Watts 175 - 5,000 lm / 45 Watts 250 - 7,100 lm / 60 Watts	40K - 4000K [blank] - 5000K	WHT - White



PGC Series Compact LED Ceiling Mount Luminaire



Product Highlights

- Ideal for compact eave or soffit lighting aplications
- Can be used for both new installation and retrofit applications with available adapter panels
- Includes 0-10V dimming capability
- Ultra clear glass lens
- 10 Year Warranty



Ordering Guide: Example: PGC-4L-50K-UV-WHT-DM

Product Family	Lumen Output / Wattage	ССТ	Voltage	Housing Color	Dimming/Control
PGC - Compact	4L - 4,148 lm / 34 W	40K - 4000K	UV - 120-277V	WHT - White	DM - 0-10V Dimming
Light	Parking Garage Light 6L - 6,588 lm / 54 W	50K - 5000K			[blank] - 0-10V Dim-To-Off + 12v Aux

Variants in blue are typically quick ship items. Variants in white are typically special order with longer lead time.





🗎 www.jarvislighting.com | 🔇 (800) 363-1075

CL-G2 Series LED Surface Mount Canopy Luminaire



Product Highlights

- Impact resistant and tamper resistant polycarbonate lens
- Die cast aluminum housing with durable powder coat
- Includes 1-10V dimming capability
- 10 Year Warranty



Ordering Guide Example: CL-G2-4L-50K-BRZ-DM

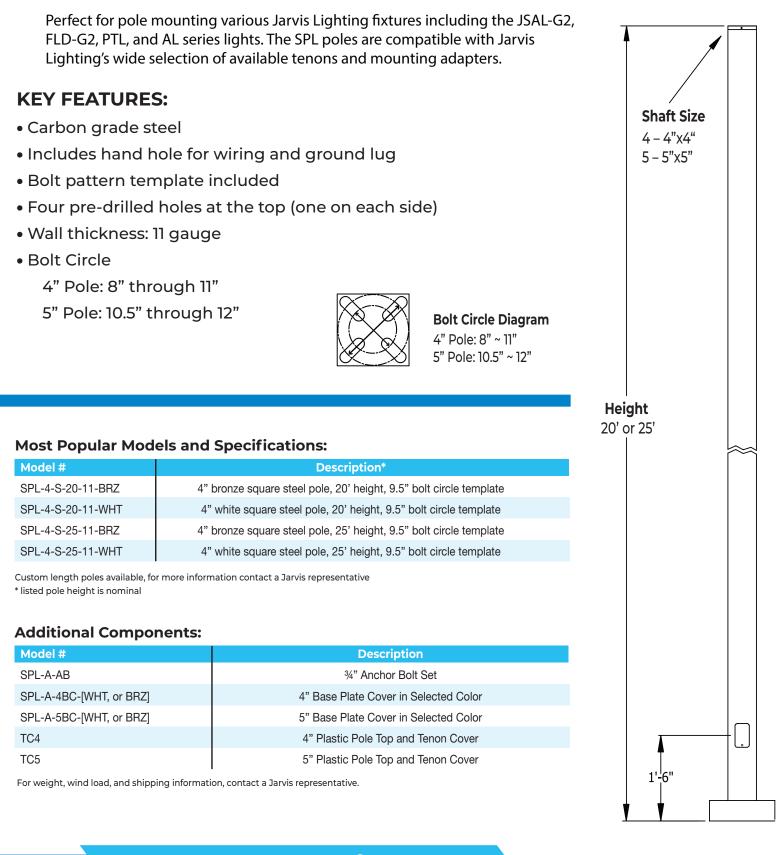
Product Family	Lumen Output / Wattage	ССТ	Input	Housing Color	Dimming
CL-G2 - Surface	3L - 3,690 lm / 28 W	40K - 4000K	[blank] - 120-277V	BRZ - Bronze	DM -
Mount Canopy Luminaire	4L - 4,800 lm / 40 W	50K - 5000K	HV - 277-480V		1-10V Dimming
Lannaho	7L - 7,200 lm / 60 W				

Variants in blue are typically quick ship items. Variants in white are typically special order with longer lead time.



SPL Series Product Overview





Tenons and Mounting Adapters



Jarvis Lighting manufactures a wide variety of tenons and mounting adapters. Tenons and mounting adapters feature welded steel construction and are protected by a corrosion and UV-resistant powdercoat finish.

Bronze finish is standard and are pictured. White finish, black finish and custom finishes are available.

Installation requirements vary by application and site. Please contact a Jarvis representative for additional information.

Square Pole Tenons



	Part #	Description
	T311	Bronze 4" Square 180 Double Tenon
	T312	White 4" Square 180 Double Tenon

	Part #	Description
	T316	Bronze 5" Square 180 Double Tenon
	T317	White 5" Square 180 Double Tenon

	Part #	Description
	T321	Bronze 4" Square 180 Triple Tenon
	T322	White 4" Square 180 Triple Tenon

	Part #	Description
	T326	Bronze 5" Square 180 Triple Tenon
	T327	White 5" Square 180 Double Tenon
	T328	Black 5" Square 180 Triple Tenon



Part #	Description
T331	Bronze 4" Square Quad Tenon
T332	White 4" Square Quad Tenon



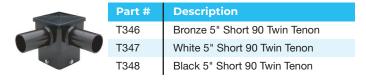
Tenons and Mounting Adapters



Square Pole Tenons



Part #	Description
T341	Bronze 4" Short 90 Twin Tenon
T342	White 4" Short 90 Twin Tenon
T343	Black 4" Short 90 Twin Tenon





Part #	Description
T351	Bronze 4" Short 180 Twin Tenon



:#	Description
6	Bronze 5" Short 180 Twin Tenon
7	White 5" Short 180 Twin Tenon



Part #	Description
T361	Bronze 4" Short 90 Triple Tenon
T362	White 4" Short 90 Triple Tenon
T363	Black 4" Short 90 Triple Tenon



Description
Bronze 5" Short 90 Triple Tenon
White 5" Short 90 Triple Tenon
Black 5" Short 90 Triple Tenon



Part #	Description
T371	Bronze 4" Short 90 Quad Tenon
T372	White 4" Short 90 Quad Tenon



rt #	Description
76	Bronze 5" Short 90 Quad Tenon
7	White 5" Short 90 Quad Tenon
78	Black 5" Short 90 Quad Tenon

Square Pole Side Mount Brackets

-		^
	-	
	_	V.

Part # Description

T401Bronze Side Mounted Square Pole BracketT402White Side Mounted Square Pole Bracket



Round Pole Tenons

c)		

Part #	Description
T389	Bronze 3" Round Pole Mount with 2-3/8" O.D. Tenon
T390	Bronze 4" Round Pole Mount with 2-3/8" O.D. Tenon
T391	Bronze 4.5-5" Round Pole Mount with 2-3/8" O.D. Tenon
T392	Bronze 6" Round Pole Mount with 2-3/8" O.D. Tenon

Round Pole Tenon Adapters







Description
Bronze Round Pole Double 90° Angle Tenon Adapter*



 Part #
 Description

 T403
 Bronze Round Pole Quad 90° Angle Tenon Adapter*



Part # Desc T411 Bronz Angle

Description Bronze Round Pole Triple 90° Angle Tenon Adapter*



 Part #
 Description

 T412
 Bronze Round Pole Triple 120' Angle Tenon Adapter*

	Part #	Description
$\mathbf{\mathbf{\mathbf{\mathbf{\mathbf{\mathbf{\mathbf{\mathbf{\mathbf{\mathbf{\mathbf{\mathbf{\mathbf{\mathbf{\mathbf{\mathbf{\mathbf{\mathbf{$	T420	Bronze Round Pole Round Vertical BH Double 180° Tenon Adapter*

*Requires a T389/T390/T391/T392 for round pole mounting

Tenons and Mounting Adapters



Round Pole Tenon Adapters

	Part #	Descr
	T421	Bronze BH Trip

Part #	Description
Г421	Bronze Round Pole Round Vertical BH Triple 180° Tenon Adapter*



Part #	Description
T436	Bronze Round Pole Round Horizontal BH Double 180° Tenon Adapter*





*Requires a T389/T390/T391/T392 for round pole mounting

Round Pole Side Mount Brackets

	Part #	Description
C	T393	Bronze Side Mounted Round Pole Bracket
	T394	White Side Mounted Round Pole Bracket

Wall Mount Brackets



Part #	Description
T381	Bronze Straight Wall Mount Bracket
T382	White Straight Wall Mount Bracket
T383	Black Straight Wall Mount Bracket

Part #	Description
T386	Bronze 90 Degree Wall Mount Bracket
T387	White 90 Degree Wall Mount Bracket
T388	Black 90 Degree Wall Mount Bracket

Photocells Overview



Button, Stem, and Twist-Lock Photocells

Jarvis Lighting offers button, stem, and twist-lock photocells that are designed to turn your fixture on or off based on ambient light levels. When the photocell detects sunlight, the photocell switches the light fixture off. When no sunlight is detected, the photocell turns on the light fixture. All photocells are designed for quick and easy installation, feature a 5-year limited warranty, and can be used to help achieve California Title 24 compliance.

Button Photocell

The A299 and A300 button photocell can be mounted either inside a fixture's knockout or weatherproof box on the same circuit. The enclosure is made of GE material, which is UV protective, fireproof, impact resistant, and dirt proof.

KEY FEATURES:

- UL Listed to UL773
- Acting Light Level: ON: 10-20LUX, OFF: 30-80LUX
- Acting Time: <180 seconds
- Expected Lifetime (operations): >6,500 cycles
- Operating Temp.: -23° to 70° Celsius
- Compatible With: AL, AWP, BFL, JPACK, JPACK-G2, LUMOS, and WMFT Series Fixtures

Installation Notes:

- Button photocells must be mounted inside a light fixture or weatherproof box
- Button photocells are recommended to control only one light per photocell

Catalog Number and Specifications:

Catalog #	Description	ion Rated Voltage / Frequency	
A300	Button Photocell	120V 50/60Hz	600W
A299	Button Photocell	120-277V 50/60Hz	600W

Full technical specifications available. Additional variants and models may be available, contact a Jarvis representative for more information.





Stem Photocells

The A301, 302, 303, and 304 stem photocells can be mounted either outside a fixture's knockout or weatherproof box on the same circuit. The enclosure is made of UV stabilized, high impact plastic that stands up to the outdoors. The A301 model features instant ON function. The A302-304 models feature a delay action which is designed to eliminate loads switching OFF due to car headlights or lightning. All models include a light level slide adjustment.

KEY FEATURES:

- Certified or Listed to UL Standards
- Acting Light Level: A301 ON: 16LUX, OFF: 48LUX A302-304 ON: 10-50LUX, OFF: 32-160LUX
- Acting Time: A301: 2-5 seconds A302-304: 30-90 seconds
- Expected Lifetime (operations): A301: >10,000 cycles A302-304: 3,650 cycles
- Operating Temp.: -40° to 70° Celsius
- Compatible With: AL, AWP, BFL, CL-G2, JPACK, JPACK-G2, LUMOS, PGC, and WMFT Series Fixtures

Catalog Numbers and Specifications:

Catalog #	Description	Rated Voltage / Frequency	Rated Load
A301	Stem Photocell	120-277V 50/60Hz	1,000W
A302	Stem Photocell	208-277V 50/60Hz	3,100W
A303	Stem Photocell	347V 50/60Hz	5,205W
A304	Stem Photocell`	480V 50/60Hz	7,200W

Twist-Lock Photocell and Receptacle

The A306 twist-lock photocell and A307 receptacle offer automatic control of your Jarvis Lighting fixtures through ambient natural lighting levels. The A306, which is IP65 rated, features a delay action which is designed to eliminate loads switching OFF due to car headlights or lightning.

KEY FEATURES:

- UL Listed to UL773
- Acting Light Level: ON: 10LUX, OFF: 60LUX
- Acting Time: 15-120 seconds
- \cdot Operating Temp.: -40° to 70° Celsius
- \cdot Compatible With: JSAL, SAR2, ARJ, and FL Series Fixtures

Catalog Numbers and Specifications:

Catalog #	Description	Description Rated Voltage / Frequency	
A306	Twist-Lock Photocell	120-277V 50/60Hz	1,000W
A307	Twist-Lock Photocell Receptacle	120-480V 50/60Hz	7,200W







PhotoMotion[™] Sensors

Jarvis Lighting offers PhotoMotion[™] sensors designed to provide increased control and energy savings when installed into Jarvis Lighting fixtures. Featuring both microwave and PIR sensor solutions, each PhotoMotion[™] sensor functions as both a photocell and a motion sensor. The sensor will switch the light fixture off during the day. At nighttime, the light fixture runs at 30% brightness when no motion is detected. Upon detecting motion, the light fixture increases to 100% brightness and then dims back to 30% after motion is no longer detected. PhotoMotion[™] sensors are fully programmable and settings can be customized by using the A315 remote control. The PhotoMotion[™] sensors are available in multiple variants which can all be easily field-installed and some can be pre-installed into compatible fixtures. PhotoMotion[™] sensors are UL listed, feature a 5-year limited warranty and can be used to support California Title 24 compliant installations.

A311P PhotoMotion[™] PIR Sensor

The A311P comes pre-installed and pre-programmed on several Jarvis product series.

KEY FEATURES:

- UL listed to UL773A
- \bullet Detection Zone / Angle: Maximum coverage 60' diameter from 40' height / 360°
- Mounting Height: 8-40'
- Operating Temp.: -40° to 70° Celsius
- Compatible With: ARJ, PG, PGR, PGS, JSAL, and HBR Series Fixtures

Catalog Number and Specifications:

Catalog #	Description	Rated Voltage / Frequency	Dimming Control	Rated Load
A311P	PhotoMotion [™] Sensor	120-277V 50/60Hz	0-10V	600W

Additional technical specifications may be available. Additional variants and models may also be available, contact a Jarvis representative for more information.



PhotoMotion[™] Sensors

A312P & A313P Side Motion PhotoMotionTM PIR Sensor

The A312P & A313P can be side mounted into a ¹/₂" NPT knockout on most outdoor lighting fixtures and offers multi-level control based on motion and daylight contribution. Most commonly used in wall-mount applications.

KEY FEATURES:

- UL listed to UL773A
- Detection Zone / Angle: Maximum coverage 60' diameter from 40' height / 360°
- Mounting Height: 8-40'
- Operating Temp.: -40° to 70° Celsius
- Compatible With: AL, AWP, BFL, CL, WMFT, and WPFT Series Fixturess

Catalog Number and Specifications:

Catalog #	Description	Rated Voltage / Frequency	Dimming Control	Rated Load
A312P	Side Mount PhotoMotion [™] Sensor - Bronze	120-277V 50/60Hz	0-10V	600W
A313P	Side Mount PhotoMotion [™] Sensor - White	120-277V 50/60Hz	0-10V	600W

A314P Side Mount PhotoMotion[™] PIR Sensor

The A314P can be mounted into a 1/2" NPT knockout on most indoor lighting fixtures and offers multi-level control based on motion and daylight contribution. Most commonly used in indoor high and low bay lighting applications.

KEY FEATURES:

- UL listed to UL773A
- Detection Zone / Angle: Low Bay Lens - Maximum coverage 48' diameter from 8-20' height / 360° High Bay Lens - Maximum coverage 60' diameter from 8-50' height / 360°
- Mounting Height: Low Bay Lens - 8-20' High Bay Lens - 8-50'
- Operating Temp.: -40° to 75° Celsius
- Compatible With: A51, CL, HBL, LSL2, PGC, and PGR Series Fixtures

Catalog Number and Specifications:

Catalog #	Description	Rated Voltage / Frequency	Dimming Control	Rated Load
A314PLB	Low Bay Lens Side Mount PhotoMotion [™] Sensor	120-277V 50/60Hz	0-10V	600W
A314PHB	High Bay Lens Side Mount PhotoMotion [™] Sensor	120-277V 50/60Hz	0-10V	600W









Itestetett

PhotoMotion[™] Sensors

A316P Remote Head PhotoMotion[™] PIR Sensor

The A316P is designed to upgrade panel and troffer fixtures as well as retrofit kits with PhotoMotion[™] capabilities. Featuring a fast and easy field installation process, the sensor head can be mounted separately from the power supply to ensure the best sensor positioning and performance.

KEY FEATURES:

- UL listed to UL773A
- \bullet Detection Zone / Angle: Maximum coverage 48' diameter from 40' height / 360°
- Mounting Height: 8-40'
- Operating Temp.: -40° to 70° Celsius
- Compatible With: JSK and JLP Series Fixtures

Catalog Number and Specifications:

Catalog #	Description	Rated Voltage / Frequency	Dimming Control	Rated Load
A316P	Remote Head PhotoMotion [™] Sensor	120-277V 50/60Hz	0-10V	600W

A317M Panel + Troffer PhotoMotion[™] Microwave Sensor

The A317M is designed to upgrade panel and troffer fixtures as well as retrofit kits with PhotoMotion[™] capabilities. Featuring a fast and easy field installation process, the sensor can be secured using either the included magnets or adhesive strips.

KEY FEATURES:

- UL listed to UL773A
- \bullet Detection Zone / Angle: Maximum coverage 24' diameter from 8' height / 360°
- Mounting Height: 8-20'
- Operating Temp.: -40° to 70° Celsius
- Compatible With: JSK, JLP, and PLS Series Fixtures

Catalog Number and Specifications:

Catalog #	Description	Rated Voltage / Frequency	Dimming Control	Rated Load
A317M	Panel + Troffer PhotoMotion™ Sensor	120-277V 50/60Hz	0-10V	600W





PhotoMotion[™] Sensors

A318M Knockout PhotoMotion[™] Microwave Sensor

The A318M is a low profile sensor that can be mounted into a 1/2" NPT knockout on most outdoor lighting fixtures and offers multi-level control based on motion and daylight contribution. Most commonly used in wall-mount applications.

KEY FEATURES:

- UL listed to UL773A
- \bullet Detection Zone / Angle: Maximum coverage 29.5' diameter from 40' height / 360°
- Mounting Height: 6.5-40'
- Operating Temp.: -40° to 70° Celsius
- Compatible With: AL, AWP, WMFT, AL-EMER Series Fixtures

Catalog Number and Specifications:

Catalog #	Description	Rated Voltage / Frequency	Dimming Control	Rated Load
A318M	Knockout PhotoMotion™ Sensor	120-277V 50/60Hz	0-10V	600W

A315 Remote Control

The A315 remote control allows for custom programming of the A311P, A312P, A313P, A314P, A316P, A317M, A318M, and A336P PhotoMotion[™] Sensors. The remote can customize the following functions: detection range sensitivity, hold time, hold brightness, daylight sensor, stand-by brightness, and stand-by time.

KEY FEATURES:

• Remote Range: 50' Requires (2) AAA Batteries



1054 National Parkway, Schaumburg, IL 60173 (800) 363-1075 • orders@jarvislighting.com

www.jarvislighting.com