

# Fire Features

## HALO 48 ELEVATED ELECTRIC START ADJUSTABLE FLAME

NG & LP

Fire is beautiful and also dangerous if not handled properly. Please have a qualified gas fitter setup and install this product according to local codes.

This product has been tested and certified by Labtest Certification Inc. as being safe, as long as these minimum clearances to adjacent materials are maintained.

## FOR OUTDOOR USE ONLY

#### NORTH AMERICA SPECIFICATIONS

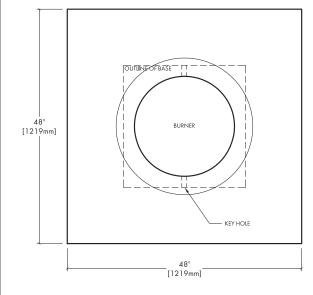
Gas type: Natural Gas | Propane |
Inlet press: 7.0" w.c. | 11" w.c |
Manifold press: 5.8" w.c. | 10.5"w.c. |
Heat Output: 60,000 BTU | 60,000 BTU

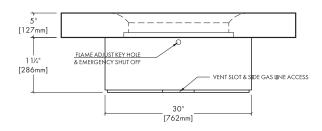
Electrical: 120 Vac,1.5A, 60Hz or

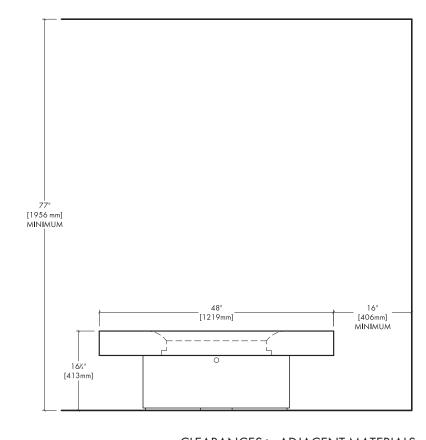
24Vac, 20VA

ANSI Z21.97-2014 CSA 2.17-2017









**CLEARANCES to ADJACENT MATERIALS** 

## NOTE:

The site Electrician must provide a <u>switched</u> electrical line to the firepit location. SEE: *Electronic Ignition Set up Schematic*.

# ACCESSORIES

- 1/ All Weather Fabric Cover /extends warranty.
- 2/ Clear Anodized Aluminum top / 1/4" plate with rubber feet / extends warranty
- 3/ Glass wind guard.

JOB / ORDER Name or Number:

Signature & Date:

### CONCRETE SPECS

Strength: 10,000 psi (proprietary) Weight: Top - 526 lbs / 239 Kg

Box & Base - 230 lbs / 105 Kg