

Compact Industrial Router
4G LTE, Dual SIM and Dual Ethernet Ports

# InRouter302 Series Industrial LTE Router

The InRouter302 (IR302) is an IoT cellular router that integrates 4G LTE, Wi-Fi, and VPN technologies to provide an easy, reliable, and secure Internet connectivity. With technologies such as 4G wireless wide area network and Wi-Fi wireless local area network, it provides uninterrupted multiple network access capabilities, and with its comprehensive security and wireless services, it realizes up to 10 thousands equipments networking and provides high-speed data access for equipment networking.

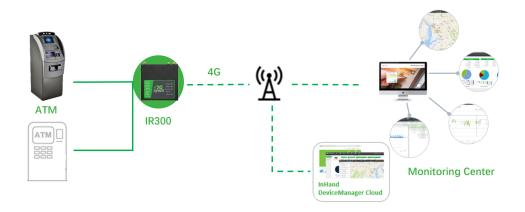
This product is suitable for the networking of unattended devices and sites. It is embedded with watchdog and multi-layer link detection mechanisms to ensure reliable and stable communications. The router can be deployed easily to build large scale networks scaling up to tens of thousands of devices. Using our InHand Device Manager cloud platform, users can manage their network efficiently.

The IR302 can be used in a wide range of industrial and commercial IoT applications, providing an option of good balance between cost and performance.

#### Key industries:

- Smart Commerce
  - ATM, POS
  - Unattended kiosk
  - Digital signage
  - Retail stand
- Smart Energy
  - EV charging
  - Power distribution, Meter reading
- Smart City
  - Heat & Water supply
    - Gas supply security, Traffic management
- Smart Manufacturing
  - Medical device networking and other applications

## Application Case



## Features and Advantages

- Supports both high-speed LTE CAT 4
   and low-speed LTE CAT 1 CAT M1/NB

   loT networks
- + Dual Ethernet ports, WAN/LAN
- + Multiple VPN protocols
- Built-in link redundancy, dual-SIM failover, ensure uninterrupted communications
- Supports InHand Device Manager cloud platform for efficient central network management
- + Compact in size, easy to install

#### Uninterrupted network access

Supports fast LTE WAN networks for business continuity and WAN diversity. Get device connected easily with the widely available 4G cellular network. Three optional network types: LTE CAT 4 (150/50Mbps DL/UL), LTE CAT 1 (10/5Mbps DL/UL), and LTE CAT M1 (1119/588kbps, DL/UL) and NB-IoT(127/158.5kbps DL/UL).

Supports Wi-Fi, both AP & STA modes, for users to easily set up secure wireless networks. Supports 802.11b/g/n, transmission rate up to 150Mbps, WEP/WPA/WPA2 encryption. Failover between 4G and Wi-Fi or 4G and WAN, effectively ensuring uninterrupted data transmission.

#### Strong security protection

- Data transmission: IPsec VPN (IKEv1, IKEv2), L2TP, PPTP, OPEN VPN, GRE and CA certificate.
- Network protection: supports SPI (Stateful Packet Inspection), SSH (Secure Shell), intrusion protection (forbidden ping), DDoS defense, attack defense, IP-MAC binding, etc., protecting the network against external attacks.
- Device access: supports user hierarchical authorization (CLI only), implementing secure access management by providing different roles and different permissions.

#### High reliability and stability

- Link layer detection: continuously detecting and auto redials when dropped off to maintain link connection.
- Dual SIM failover: automatically switches to the more stable carrier network.
- PPP layer detection: maintains connection to the carrier network, preventing forced hibernation, keeping network communications smooth.
- VPN tunnel detection: maintains stable connection of the VPN tunnel, ensuring continuous transmission.
- Device self-recovery: embedded hardware watchdog, self-recovers from malfunctions, maintaining high device availability.

#### Easy to use

Allows multiple network management methods including CLI, WEB, and a network management platform. Functions of the WEB interface are grouped according to the habits of IT personnel, which logic is clear immediately.

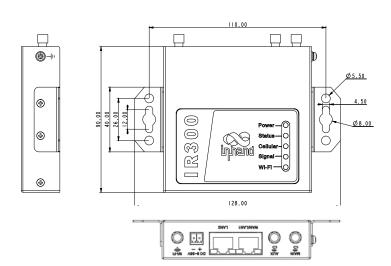
#### Central management and deployment

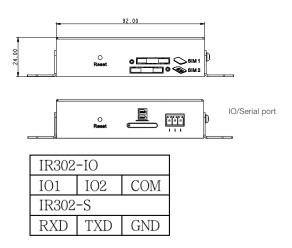
Supports InHand Device Manager cloud platform to facilitate remote monitoring and central management of large-scale device networks. Batch configure large numbers of devices, efficiently deploying and managing device networks. Add the user experience plan to access The InHand Networks cloud platform to enjoy efficient and convenient services.

#### Industrial-grade design

Metal shell, IP30 protection. Level 2 on EMC. Ethernet ports support 1.5KV isolation transformer protection. Wide operating temperature: -20°C~70°C. Wide voltage input: DC9-36V.

### Dimensions (mm)





# Product Specifications

	ware Specifications					
Hardware Platform	l <del>;</del>	·	·			
CPU Platform	580MHz	RAM	128MB DDR2			
Flash	32MB SPI					
Interface						
Ethernet Port	IR302: 2*10/100Mbps fast Ethernet port, LAN/WAN port 1.5KV network isolation transformer protection					
Serial Port (*Optional)	1*RS232					
I/O (*Optional)	Supports 2*IO (DO or DI can be configured)					
* Alternatives for I/O	O or Serial port					
Power Supply	DC9-36V, over-current protection, anti-reverse connection, 2 PIN industrial terminal block					
Reset Button	Pinhole reset button					
SIM Card	Dual drawer-type SIM ca	Dual drawer-type SIM card slots. 2FF SIM				
Wi-Fi (Optional)	IEEE 802.11b/g/n, 150Mk	pps				
Antenna	3G/4G: SMA x 1; W	/i-Fi: RP-SMA x 1				
Connector	Note: North America models (FQ38, FQ33): 2 x SMA 4G antenna connectors.					
Ground Terminal	Supports					
Mechanical Specs						
Dimensions	90 x 90 x 25mm	Weight	259g			
Installation Method	Panel mounting, rail mounting	Protection Rating	IP30			
Housing	Metal	Cooling	Fanless			
Power Rate		-,	·			
Working Power	100-120mA@12V	Standby Power	80-90mA@12V			
Peak Power	190mA@12.0V					
Wi-Fi Transmit Pov	ver					
Transmit Power	802.11g:16dBm +/-2dBm 802.11n@2.4GHz:16dBn	802.11b:16dBm +/-2dBm(11Mbps) 802.11g:16dBm +/-2dBm(54Mbps) 802.11n@2.4GHz:16dBm +/-2dBm(HT20 MCS7) 802.11n@2.4GHz:16dBm +/-2dBm(HT40 MCS7)				
Ambient Environm	ent					
Storage Temperature	-40 ~ 85°C	Operating Temperature	-20 ~ 70°C			
Ambient Humidity	5 ~ 95% (non-condensin	9)				
Indicator						
LED	Power, Status, Cellular, V	Vi-Fi, cellular Signal				
EMC						
Static	EN61000-4-2, level 2	Radiation Electric Field	EN61000-4-3, level 2			
Pulsed Electric Field	EN61000-4-4, level 2	Surge	EN61000-4-5, level 2			
Conducted Disturbance Immunity	EN61000-4-6, level 2	Shock Wave Resistance	EN61000-4-12, level 2			
Power Frequency Magnetic Field Resistance	EN61000-4-8, horizontal / vertical 400A/m (>level 2)					
Physical Specs						
Shockproof	IEC60068-2-27	Vibration Resistance	IEC60068-2-6			
Free Fall	IEC60068-2-32					
Certificate						

CE, FCC, PTCRB, IC, Verizon, AT&T, E-mark, T-mobile (in progress)

InRouter302 Software Specifications									
Network Connection									
Network Access	APN, VPDN, PrivateNetwork	Access Authentication	CHAP/PAP						
LAN Protocol	ARP	WAN Protocol	PPP, PPPoE, DHCP						
Network Type	GSM/GPRS/EDGE, UMTS/HSPA+/EVDO/TD-SCDMA, TDD LTE/FDD LTE (Please refer to the Ordering Guide for frequencies.)								
Network Protocol									
IP Application	Ping, RouteTrace, DHCP Server, DHCP Relay, DHCP Client, DNS relay, DDNS, Telnet								
IP Routing	Static routing								
NAT	Supports network address translation								
Security									
Network Security	Stateful Packet Inspection (SPI), DoS attack defense; Multicast filter/Ping probe packet, Access Control List (ACL); Content URL filter, port mapping, virtual IP mapping, IP-MAC binding								
Data Security	Supports PPTP, L2TP, GRE, IPSEC VPN (IKEv1, IKEv2), OPENVPN protocols Supports CA digital certificate								
Reliability									
Hot Backup	VRRP hot backup								
Link Detection	Sends heartbeat packets to detect, auto redials when disconnected								
Dual SIM Failover	Supports dual SIM failover								
Embedded Watchdog	Device runs self-detection, auto recovers from malfunctions								
WLAN (Optional)									
Protocol	IEEE 802.11b/g/n	Rate	Up to 150Mbps						
Mode	AP, Client and WDS mode	S							
Security	Open system, shared key, WPA/WPA2 certification WEP/TKIP/AES encryption								
Transmission Distance	80 meters by line of sight (Actual transmission distance depends on environment of the site.)								
Network Manageme	ent								
QoS Management	Bandwidth limit, IP speed limit								
Configuration	Telnet, web, ssh and console								
Upgrade	Web, DeviceManager								
Log	Local system log, remote log, and serial export of log. Power down saving of important logs.								
SMS Functions	Status query, configuration, restart								
Dial-on-demand	Dial-on-demand, data / SMS activation								
Network Management	Supports InHand DeviceManager, batch management Add the user experience plan to access The InHand Networks cloud platform to enjoy efficient and convenient services.								
SNMP	SNMP v1/v2c/v3, supports SNMP TRAP								
Traffic Management	Supports data traffic threshold, traffic statistics and traffic alarm								
Alarm	System restart alarm, LAN port online/offline alarm, data traffic alarm, SIM card failure alarm, etc.								
Maintenance Tools	Ping, route tracking, network speed test								
Status Query	System status, modem status, network connection status, and routing status								

# Ordering Guide

Model	Region (Operator Network Type )		Model code: IR302- <wmnn>-<wlan na="">-<io na="" s=""></io></wlan></wmnn>		
		<wmnn>: Cellular Type &amp; Module</wmnn>	<wlan na="">: Wi- Fi</wlan>	<io na="" s=""></io>	
IR302-LQ28- <wlan na=""><io na="" s=""></io></wlan>	China	LTE CAT4	FDD: B1/B3/B5/B8 TDD: B34/B38/B39/B40/B41 WCDMA: B1/B8 TD-SCDMA: B34/B39 EVDO/CDMA: BC0 GSM: B3/B8	WLAN: Wi-Fi <na>: no Wi-Fi</na>	IO: 2*IO S: 1*RS232 <na>: no interface</na>
IR302-FQ58- <wlan na="">-<io na="" s=""></io></wlan>	Europe & APAC	LTE CAT4	FDD: B1/B3/B7/B8/B20/B28A WCDMA: B1/B8 GSM: B3/B8	WLAN: Wi-Fi <na>: no Wi-Fi</na>	IO: 2*IO S: 1*RS232 <na>: no interface</na>
IR302-FQ38- <wlan na="">-<io na="" s=""></io></wlan>	North America AT&T, Verizon	LTE CAT4	FDD: B2/B4/B5/B12/B13/B14/B66/B71 WCDMA: B2/B4/B5	WLAN: Wi-Fi <na>: no Wi-Fi</na>	IO: 2*IO S: 1*RS232 <na>: no interface</na>
IR302-FQ78- <wlan na="">-<io na="" s=""></io></wlan>	Australia, Latin America	LTE CAT4	FDD: B1/B2/B3/B4/B5/B7/B8/B28 TDD: B40 WCDMA: B1/B2/B5/B8 GSM: B2/B3/B5/B8	WLAN: Wi-Fi <na>: no Wi-Fi</na>	IO: 2*IO S: 1*RS232 <na>: no interface</na>
IR302-FQ33- <wlan na="">-<io na="" s=""></io></wlan>	North America, AT&T, Verizon	LTE CAT1	FDD: B2/B4/ B5/B12/B13/B25/B26 WCDMA: B2/B4/B5	WLAN: Wi-Fi <na>: no Wi-Fi</na>	IO: 2*IO S: 1*RS232 <na>: no interface</na>
IR302-FQ53- <wlan na="">-<io na="" s=""></io></wlan>	EMEA	LTE CAT1	FDD: B1/B3/B7/B8/B20/B28 WCDMA: B1/B8 GSM/EDGE: B3/B8	WLAN: Wi-Fi <na>: no Wi-Fi</na>	IO: 2*IO S: 1*RS232 <na>: no interface</na>
IR302-LQ00- <wlan na="">-<io na="" s=""></io></wlan>	China	LTE CAT1	FDD: B1/B3/B5/B8 TDD: B34/B38/B39/B40/B41 GSM: 900/1800MHz	WLAN: Wi-Fi <na>: no Wi-Fi</na>	IO: 2*IO S: 1*RS232 <na>: no interface</na>
IR302-FQ02- <wlan na="">-<io na="" s=""></io></wlan>	Global	LTE CATM/NB	CAT M: B1/B2/B3/B4/B5/B8/B12/B13/B14/B18/B19/B20/B25/B26/B27/ B28/B66/B85 CAT NB: B1/B2/B3/B4/B5/B8/B12/B13/B18/B19/B20/B25/B26/B28/B66/ B71/B85 GSM/EDGE: 850/900/1800/1900 MHz	WLAN: Wi-Fi <na>: no Wi-Fi</na>	IO: 2*IO S: 1*RS232 NA: no interface
IR302-EN00- <wlan>-<io na="" s=""></io></wlan>			No cellular module	WLAN: Wi-Fi <na>: no Wi-Fi</na>	
Example: IR302-FQ38-WLAN: CAT 4, AT&T, VzW, Dual Ethernet port IR300 series cellular router, support IPSec / PPTP / L2TP / OPEN VPN, supports FDD, and WCDMA networks, supports Wi-Fi AP & Client mode					

Note: Users are asked to join InHand User Experience Plan at fist time login. If user agreed to join, the router will connect to InHand DeviceManager portal. If users want to disable it, please go to Services->User Experience Plan to change the setting.