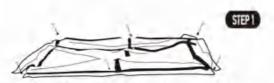
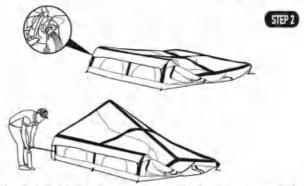
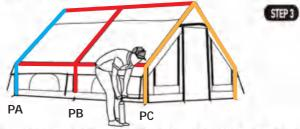
Instruction steps JFG-002BE



 Take out the tent and spread it flat on the ground. Secure the four corners and two middle points with six ground nails.



Adjust the inflatable valve to the closed state, connect the pump to the air valve, and inflate the first and the secend air column to 80%.



Inflate the third column to saturation, then fill the first two column to 100%.

* The inflatable column can be identified through the air valve.



4. Secure the tent with ground nails and windbreak ropes.