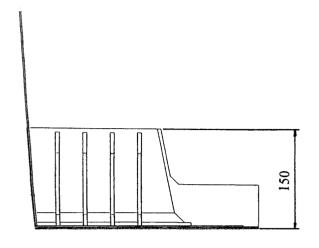
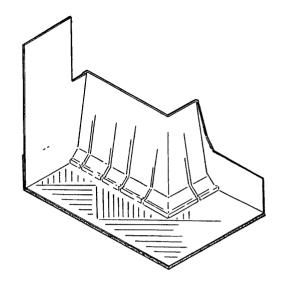
Manthorpe Building Products

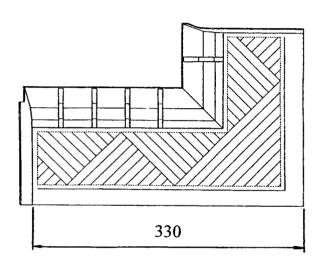
Product Information Sheet

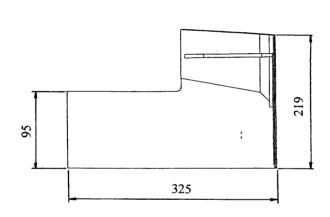
Block / Stonework Corner Catchment Tray Right Hand

CODE GW293 CC BS RH









COLOURS	Black
PACKING DETAILS	Packed in 25's in cardboard box (unleaded).
WEIGHT	5.9kg per box (unleaded)
MATERIAL	Polypropylene
MANUFACTURING PROCESS	Vacuum Formed
SUITABLE FOR CAVITY WIDTHS	50mm to 100mm
SUITABLE FOR PITCHES	17.5 to 50 degree
COURSE HEIGHT	Up to 225mm
BED SIZE	102.5mm

References:

BRE Building Elements Walls, Windows, Door

BRE **DIGEST 262/380**

BSI BS5628

BSI BS8000 Part 3

BSI BS8215

The company maintains a policy

of continuous development of its

product range and reserves the right to amend the specification

NHBC: Standards 6.1

MANTHORPE BUILDING PRODUCTS

MANTHORPE HOUSE **BRITTAIN DRIVE**

CODNOR GATE BUSINESS PARK

DERBYSHIRE DE5 3ND

TEL: 01773 303 000 FAX: 01773 303 300

EMAIL:

mbp.care@manthorpebp.co.uk

WEB:

www.manthorpebp.co.uk

DRN M.L.W.O

without notice.

Date 24.06.19

DRG No

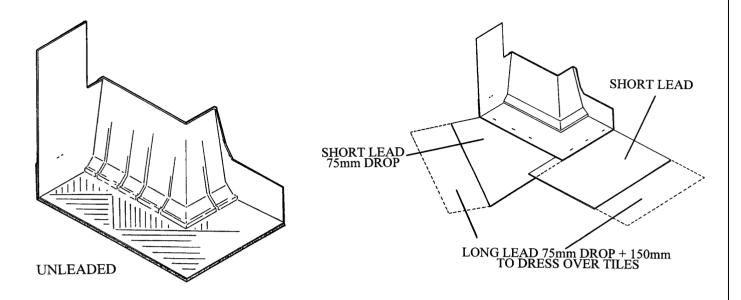
Issue

MBP 8135



Block / Stonework Corner Catchment Tray Right Hand

CODE GW293 CC BS RH



Description:

The GW293 CC BS Corner Catchment Tray is suitable for larger coursing heights typically 150mm, 225mm in either stonework or blockwork.

It is designed for situations where an abutment ends at a corner to shield the corner from water entry, and where restricted space prohibits the fitting of a standard catchment tray.

The tray has upstands at both ends of the tray ensure that the water which runs down from the trays above is collected and safely diverted out of the wall.

The flexible perpend protector attached to the tray prevents driving rain from penetrating the outer wall and tracking across the masonry.

A G950 Weep Vent must be used in conjunction with this tray to drain the collected water away.

The tray has a unique front mortar clip that can be removed at any time once the mortar has set leaving a 25mm deep aperture into which the lead is inserted and secured with lead wedges.

The GW293 CC BS Catchment Tray can be supplied with short or long lead stapled and sealed to the tray in either code 4 or code 5 (special order) lead.

Note: - When ordering trays please state roof pitch and whether short or long lead is required.

MANTHORPE BUILDING PRODUCTS LTD MANTHORPE HOUSE BRITTAIN DRIVE CODNOR GATE BUSINESS PARK

DERBYSHIRE DE5 3ND

RIPI FY

TEL: 01773 303 000 FAX: 01773 303 300

EMAIL:

mbp.care@manthorpebp.co.uk

WEB:

www.manthorpebp.co.uk

DRN M.L.W.O

Date 24.06.19

DRG No

Issue

The company maintains a policy of continuous development of its product range and reserves the right to amend the specification

without notice.

MBP 8135

В