

crosswate - LONDON -

17-67

Installation Instructions



Determine the location of the towel



in desired location



Drill 1/4" holes in marked locations



Drive the wall anchors into the drilled holes with a Philling screwdriver



Place the mounting brackets over the wall anchors. Secure them to the wall using the supplied screws.



Temporarily place the towel bar on the mounting brackets to check alignment. If necessary, loosen the screws and realign the mounting brackets






Place towel bar assembly on the mounting brackets. Secure it to the wall using the bottom set screws.

Please see the website for care instructions for specific finishes.



## Cleaning Instructions



Simichrome Polish® contains a protective film to enhance maintenance and is helpful in preventing water spot buildup.

Follow instructions to ensure optimum results.

Never use an abrasive material such as a brush or scouring pad to clean the surface. The use of abrasive cleaners. cleansers or disinfectants will alter the surface finish and void the warranty

Do not allow certain materials such as toothpaste, cologne, shaving cream, nail polish remover, vinegar, wine, drain and glass cleaners to remain on the surface. Prolonged contact will alter surface finishes and void the warranty. We DO NOT recommend using any household cleaners as many can cause damage to the finish.

Taos 7".18". 24" and 30" Towel Bars Installation Instructions

17-59.17-65. 17-66. 17-67



## Tools You Will Need



For ease of installation you will need:

- Before beginning installation, check for damage that . To read the installation instructions completely before may have occurred during transport.
- . To read all warnings, care, and maintenance information.
- Note: Damage claims cannot be made during or

after installation.



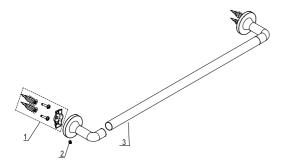
17-59 17-65 17-66 17-67

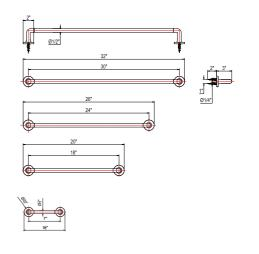


17-59 17-65 17-66 17-67

## Installation Dimensions

Replacement Parts		
No.	Description	Part No.
1	Mounting screws, anchors & plate	00071
2	Set screw	00309
3	Bar (18")	01103
	Bar (24")	01102
	Bar (30")	01108
	Bar (7")	01116





Warranty - This Crosswater London product is covered by a limited lifetime warranty. For full details, terms and conditions please visit our website.
For further information contact: Crosswater London, 393 Fortune Blvd., Milford, MA 01757 www.crosswaterlondon.Toll free number 844-WMTER 184-992-8871 in Ec 598-813-0438 fax 598-818-0608 email: technical increases waterlondon.com

Issue date: 15092019