

MGS-1C Mars Clay ISRU | Fact Sheet

002-06-001-0621

Simulant Name: MGS-1C Clay ISRU

Simulant Type: Water extraction applications Reference Material: M-WIP Reference Case C **Publication:** Cannon et al. 2019. Icarus 317,

470-478



As mixed.

Component	Wt.%	
Smectite	40.0	
Anorthosite	16.4	
Glass-rich basalt	13.7	
Pyroxene	12.2	
Olivine	8.2	
Mg-sulfate	2.4	
Ferrihydrite	2.1	
Hydrated silica	1.8	
Magnetite	1.1	
Anhydrite	1.0	
Fe-carbonate	0.8	
Hematite	0.3	

Safety

See SDS for details. Primary hazard is dust inhalation; wear a respirator in dusty conditions.

Photo credit Matthew Villegas.

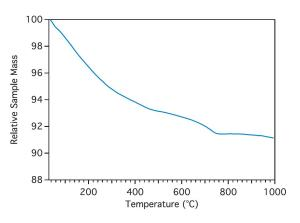
Bulk Chemistry

Measured by XRF.

Oxide	Wt.%	
SiO ₂	44.8	
Al ₂ O ₃	9.8	
CaO	15.3	
Fe ₂ O ₃	12	
K ₂ O	3.4	
MgO	9.9	
MnO	0.1	
P_2O_5	1.0	
TiO ₂	0.4	
SO ₃	2.3	
Cl	0.5	
Cr ₂ O ₃	0.1	
NiO	0.1	
SrO	0.2	
Total	100.0	

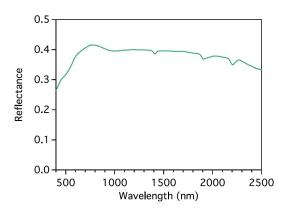
Volatile Release Pattern

As measured on a SAM-analog TG/EGA instrument at JSC. Total evolved water at 200° C is 3.5 wt.%.



Reflectance Spectrum

As measured on an ASD Fieldspec at 30° incidence and 0° emergence angles.

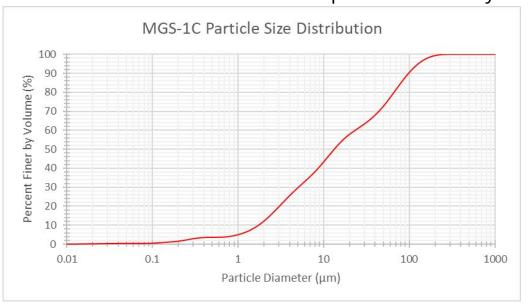


MGS-1C Mars Clay ISRU | Fact Sheet

002-06-001-0621

Volumetric Particle Size Distribution

From CILAS 1190 laser diffraction particle size analyzer



Sieve Analysis

Following ASTM Standard E11 using RO-TAP RX-30 sieve shaker

Sieve Number	Diameter	Mass of Soil Retained	Percent	Cumulative	Percent
	(µm)	on Each Sieve (g)	Retained by Mass (%)	Retained by Mass(%)	Finer by Mass(%)
18	1000.000	0.0000	0.0%	0.0%	100.0%
25	710.000	59.3333	6.0%	6.0%	94.0%
35	500.000	44.3333	4.4%	10.4%	89.6%
45	355.000	44.6667	4.5%	14.9%	85.1%
70	212.000	65.6667	6.6%	21.5%	78.5%
140	106.000	422.6667	42.4%	63.9%	36.1%
200	75.000	250.6667	25.2%	89.1%	10.9%
270	53.000	83.3333	8.4%	97.4%	2.6%
PAN		25.6667	2.6%	100.0%	0.0%

*Sieve analysis skews particle size larger, as many of the fines cling to the larger pieces of regolith. This is measured by mass percent rather than volume

