COLBOR



BP65 Φ65cm Bowens Para Softbox

User Manual

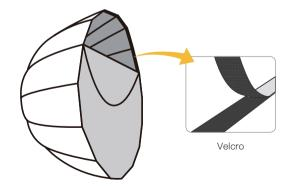
Thank you for choosing COLBOR product. Please read this manual carefully before use and follow all instructions mentioned herein.

Caring For Your COLBOR Product

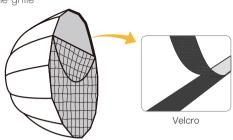
- Keep corrosive chemicals, liquids and heat source away from the product to prevent mechanics damage.
- Do not leave the product unattended while in use. Keep out of reach of children.
- The product is not waterproof. Do not handle with wet hands.
- Do not attempt to disassemble or modify the product. Doing so voids warranty.
- Please have the product checked or repaired by authorized technicians if any malfunctions happened.
- Malfunction may be caused by dropping, impact of external force.
- Failure to follow all the instructions may result in mechanics damage.
- Warranty does not apply to human errors.

Installation Instructions

- 1. Take out the product
- 2. Installation of Soft Cloth
- 1) Install the soft cloth

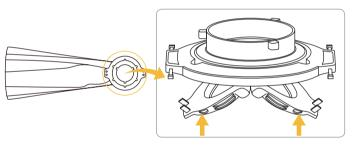


2 Install the grille

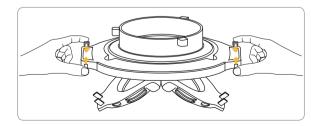


3. Installation and Disassembly of Para Softbox

When installing, buckle the handles on both sides with both hands and lift them vigorously (in the direction shown in the picture).



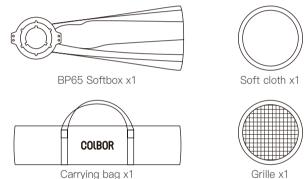
When disassembling, press the two top rods of the buckle with both hands fingers to loosen the buckle.



4. Installation completed



Package List



Product Parameter

Unfold Dimension	ф65*43cm
Packaging Dimension	68*25*13cm
Weight	1.5kg
Material	Aluminum Alloy Soft Cloth

WARRANTY

Warranty Period

Thank you for purchasing COLBOR products.

- 1. Customers are entitled to free replacement or repair service in case of quality defect(s) found in the product under normal use within 30 days upon receipt of the product.
- 2. Original COLBOR products are entitled to 12-month limited warranty service. The warranty period begins on the date of purchase of brand new, unused products by the first end-user.

Within the warranty period, if product defect or failure is attributable to material defection or technological problem, the defective product or defective part will be repaired or replaced without charge (service and materials fee).

Warranty Exclusions and Limitations

- 1. Faults resulted from inappropriate use of a product without following its operation specification
- 2. Artificial damage, e.g. crash, squeeze, scratch, soaking, exposing to rain or damp
- 3. Modifications to a product by its user or a third party without prior written consent of COLBOR, e.g. replacement of element or circuit, label alteration
- 4. The code on product is inconsistent with that of warranty certificate, or the code on the product or warranty certificate is altered or torn off
- 5. All consumable accessory attached to a product, like cable, cover
- 6. Faults as a result of force majeure, such as fire, flood, lightning, etc.

Warranty Claim Procedure

- 1. If failure or any problem occurs to your product after purchase, please contact a local agent for assistance, or you can always contact COLBOR's customer service through email.
- Please retain your sales receipt and warranty certificate as proof of purchase. If any of these documents is missing, only sales return or chargeable service will be provided.
- 3. If the COLBOR product is out of the warranty coverage, the service and the parts cost will be charged.

WARRANTY CERTIFICATE		
Please register your warranty. Meanwhile, you are welcomed to contact us via Email.		
USER INFORMATION	Customer Name:	
	Phone Number:	
	Email:	
	Address:	
SALES INFORMATION	Sales Date:	
	Model:	
	Product Code:	
	Dealer:	
REPAIR RECORD	Service Date:	
	Technician:	
	Issue:	
RESULT	□ Solved □ Unsolved □ Returned(Replaced)	

Guangzhou Zhiying Technology Co., Ltd

- support@colborlight.com