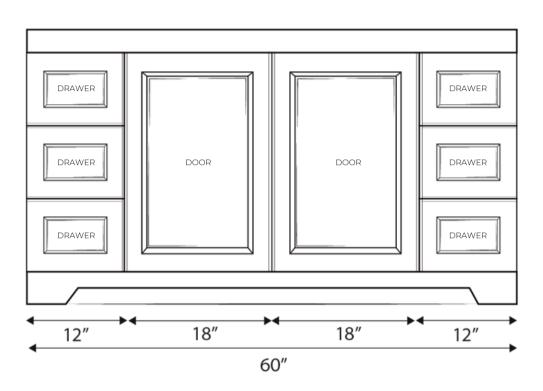






# **CHST60S-MAPLE**

# **FRONT VIEW**





# 331/2" 18 1/2" DRAWER BOX 22"

# **DIMENSIONS**

### CABINET

WIDTH	60"	1524 mm
HEIGHT	33.5"	851 mm
DEPTH	22"	558 mm

### COUNTERTOP

LENGTH	61"	1549 mm
WIDTH	22.5"	571 mm

# SINK (INNER)

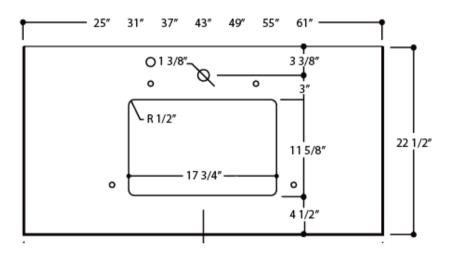
LENGTH	12.4"	315 mm
WIDTH	18.75"	475 mm
DEPTH	7"	178 mm

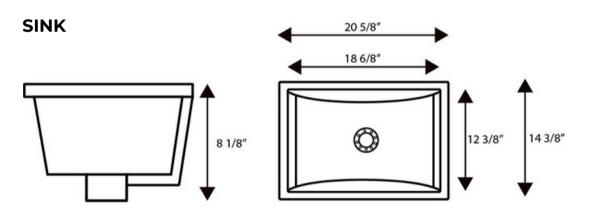






### COUNTERTOP





# **FEATURES**

- Solid-wood drawers and doors
- Compressed wood cabinet box
- 6 operational drawers and 2 doors
- 2cm premium quartz countertop
- cUPC approved ceramic sink

- Matching quartz backsplash included
- Universal side-splash included
- 1/2" cabinet filler strip included
- Wood sealed for protection
- Requires minimal assembly