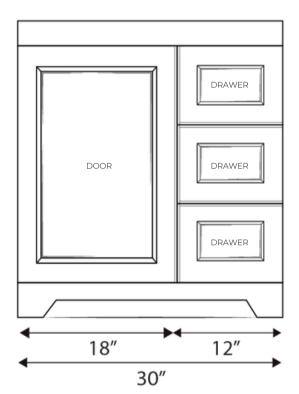


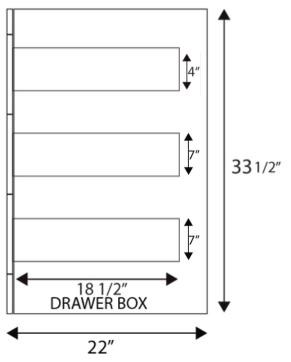


CHST30-MAPLE



FRONT VIEW





DIMENSIONS

CABINET WIDTH 30" 762 mm HEIGHT 33.5" 851 mm DEPTH 22" 558 mm

COUNTERTOP

LENGTH	31"	787 mm
WIDTH	22.5"	571 mm

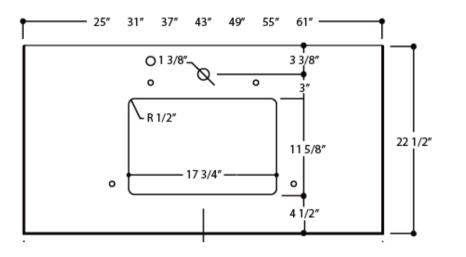
SINK (INNER)

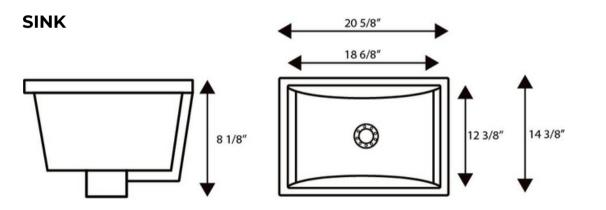
LENGTH	12.4"	315 mm
WIDTH	18.75"	475 mm
DEPTH	7"	178 mm





COUNTERTOP





FEATURES

- Solid-wood drawers and doors
- Compressed wood cabinet box
- 3 operational drawers and 1 door
- 2cm premium quartz countertop
- cUPC approved ceramic sink

- Matching quartz backsplash included
- Universal side-splash included
- 1/2" cabinet filler strip included
- Wood sealed for protection
- Requires minimal assembly