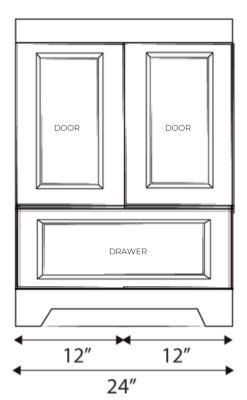


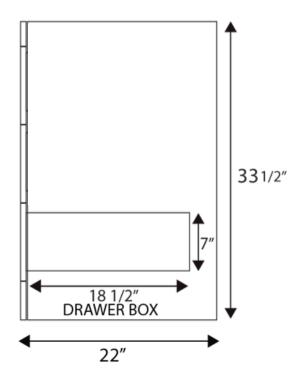


CHST24-MAPLE



FRONT VIEW

SIDE VIEW



DIMENSIONS

CABINET

WIDTH	24"	610 mm
HEIGHT	33.5"	851 mm
DEPTH	22"	558 mm

COUNTERTOP

LENGTH	25"	635 mm
WIDTH	22.5"	571 mm

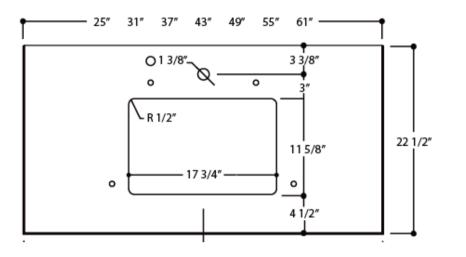
SINK (INNER)

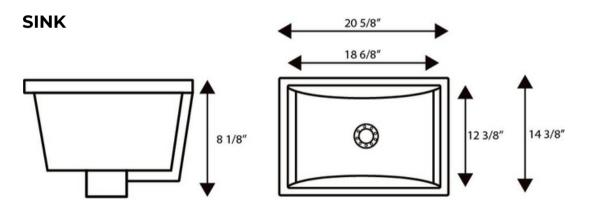
LENGTH	12.4"	315 mm
WIDTH	18.75"	475 mm
DEPTH	7"	178 mm





COUNTERTOP





FEATURES

- Solid-wood drawers and doors
- Compressed wood cabinet box
- 1 operational drawer and 2 doors
- 2cm premium quartz countertop
- cUPC approved ceramic sink

- Matching quartz backsplash included
- Universal side-splash included
- 1/2" cabinet filler strip included
- Wood sealed for protection
- Requires minimal assembly