The Moonlight Post

issue **#21**

THE CANDLE ISSUE



CANDLES not only set the mood during a ritual, they are much more than that.

CANDLES represent the element of Fire. They also invite the spirits you want to join you in your magick.

CANDLES are also used to burn or light something as part of your ritual.

A candle, depending on its color, brings with it a type of energy that's useful in your spells. It represents your intention, and communicates your desire to the Divine.

Another thing you can do is to carve symbols, runes, initials and more into the candle – according to what you wish to achieve.

In this issue, I will talk about each candle and how to use it to achieve what you desire.

I hope with this knowledge you will have an easier time with your magick and rituals :)



BLACK

The black candle is used in protection spells, getting rid of nasty habits, negation, banishing evil or negativity, repelling, binding. The black candle is also used in combination with white candles to represent balance, opposites, union of opposing forces.

VERY POWERFUL CANDLE

The black candle is a very powerful candle and should only be used with extreme caution. Many people associate this candle with black magick and evil. But that's only for those who have evil purposes in mind.

The black candle absorbs negative energy, wards off evil spirits, reversing or removing hexes, neutralizing magick.

Use the black candle to do good. If used incorrectly, this candle can have disastrous results. Remember, what you put out will come back 3 times.

Here's a simple banishing spell you can use to banish every form of negativity. It is important to make your intentions clear. Your intention help you get the spell right.

"I Banish This" Spell

WHAT YOU NEED:

A black candle Pieces of Paper Pen A working toilet

WHAT YOU NEED TO DO:

- 1. Using the pen, write down the name of the person, thing, or cause that you want or need to banish.
- 2. Draw a pentacle on the other side of a paper.
- 3. Visualize the person, thing, or cause being drawn away from you.
- 4. Ask the Goddess for assistance and light the black candle.
- 5. Take the first piece of paper and burn it, saying:

"I banish this with the power of fire. So mote it be."

6. Take the second one and bury another one in dirt, saying:

"I banish this with the power of Earth. So mote it be."

7. Take the third one to the toilet and flush it down saying:

"I banish this with the power of Water. So mote it be."

8. Take the fourth one and tear it into little pieces and throw it out the window, saying:

"I banish this with the power of Wind. So mote it be."

9. Once done, just let your black candle burn down.





BLUE

There is a specific purpose for every shade of blue:

DARK BLUE CANDLES promote joy and laughter.


ROYAL BLUE CANDLES are for loyalty and devotion.

LIGHT BLUE CANDLES are for inspirational meditations, truth, harmony and guidance. And also for creativity and perception.

Blue candles are candles of communication, truth, peace, calm, weight loss, wisdom, understanding, protection, harmony, inspiration, truth, patience, health and luck, happiness, communication, loyalty, peaceful, cooling, contentment, healing, idealism, harmony, devotion, meditation.

Blue candles are the most popular for healing spells and rituals. They are also used in the examination of emotions and the attainment of wisdom and relaxing sleep.





Blue Candle Spell of Healing

This blue candle spell is for those with physical ailments of their own or have loved ones who are physically ill or are recuperating from surgery or treatment.

This is also for those who are ailing emotionally or have loved ones who are.

The good thing about this spell is that you can invite the person you wish to heal to participate in it. The more people you have present with the same intention, the stronger that it will be.

If you have a loved one suffering from an addiction or poor life choices and you are staging an intervention, this would be a perfect way to send healing energy to your loved one.

You can perform this as often as you would like without negative consequences.

Alight blue candle for mental/emotional health issues or a dark blue candle for physical health issues

A piece of parchment A writing quill

WHAT YOU NEED TO DO:

- 1. Light the candle and visualize a healing ball of blue energy above the candle.
- 2. Once the ball is clear, write the name of the person that you wish to heal.
- 3. Light the parchment on fire.
- 4. Sit back and meditate on the energy settling on the person that you desire to heal. Visualize their body filling with healing energy and say:

"Healing hands and healing heart. I send this healing light in a time of need. Send this healing energy, With no harm so mote it be."

- 5. Repeat until you feel the healing energy engulf the person you wish to heal.
- 6. When you feel done, just leave the candle to burn all the way out.

GOLD

The gold candle is used for enlightenment, protection, success, wealth, money, masculinity, playfulness, luck, divination, victory. It enhances communication and attracts the power of cosmic influences.

It is widely used in rituals which are designed to guarantee a win or a victory.



Gold Candle Victory Spell

This is best done on the night before a contest or a court house appearance.

WHAT YOU NEED:

A gold candle Lovage root Chalice Justice tarot card

WHAT YOU NEED TO DO:

- 1. Brew the lovage root.
- 2. Place it in the chalice and bless it.
- 3. Take the gold candle with you to bathe.
- 4. Light the gold candle.
- 5. Prepare your bath water and pour the contents of the tea in it.

- 6. Get in the bath and visualize yourself winning.
- 7. Your body and spirit will absorb the positive vibrations of the brewed tea.
- 8. After bathing, and before going to bed, take the justice tarot card and place it under your pillow.
- 9. In the morning, say the following affirmation 3x:

"LET THE ODDS BE IN MY FAVOR."

10. Take the justice tarot card with you to the event.



GREEN

The green candle attracts abundance and earthly well-being. It is most used widely in prosperity, positive luck, good health, and Nature spells.

MONEY AND MATERIAL BLESSINGS

The green candle is the best candle to use when you seek material blessings. Green candle spells have been successful in encouraging financial abundance. This is why you are recommended to burn a green candle if you are having money issues. A green candle can also help bring back possessions and money into the bank.



Green Candle Spell For Wealth and Prosperity

WHAT YOU WILL NEED:

1 green candle As much gold, copper or silver coins that you have Green velvet cloth Cinnamon powder

WHAT YOU NEED TO DO:

- 1. Spend a few moments meditating on the material wealth that you desire.
- 2. Charge you candle with your intent.
- 3. Slowly place the coins around the green candle,


visualizing your wealth increasing. 4. Light the candle and say the following:


> "Money flows," "Money grows." "Money that's rightfully mine" "Will be mine"

5. Sprinkle cinnamon all over the velvet pouch.6. While picking up each coin say this following:

"Bring me money 3 x 3" "As I will it, so mote it be"

- 7. Place the coins in the velvet pouch. This will serve as your mojo bag.
- 8. Carry it with you at all times and visualize your wealth growing.







NORE THAN 15, 000 HAPPY CUSTOMERS

GRAY

The gray candle is best used if you are experiencing a lot of negative influence in your life. It is the color that helps remove negative influences and loneliness.

Here's a spell you can cast when you are feeling overwhelmed by loneliness.

GRAY CANDLE REMOVER OF LONELINESS SPELL

WHAT YOU WILL NEED:

Gray candle Anointing oil Moon Goddess necklace

WHAT YOU NEED TO DO:

- 1. Find a quiet, comfortable place where you will not be disturbed.
- 2. Anoint your forehead with the anointing oil.
- 3. Wear your Moon Goddess necklace around your neck.
- 4. Light the gray candle.
- 5. Lie down and holding the necklace, ask for the energy of the moon goddess to help you.
- 6. Visualize your loneliness disappearing. Your Moon Goddess pendant will serve as your touchstone. Hold it and breathe deeply. You carry the energy of every other being in the universe because we all come from the same source.
- 7. Say the following:

"Alone but never lonely when the universe is mine. I am whole and I am free. I am one and I am complete. I make my day and I make my night. I make them bright and filled with delight. I am taking care of me and I am happy. So mote it be."

- 8. You may take your time in this state for as long as you like. Be aware of your new thoughts of connectivity and kinship with everything. Remember to share yourself to the world and give love to receive love. Think of the Threefold Law, if you give out love and happiness and positivity, then it is what you will receive threefold.
- 9. Blow out the gray candle and give thanks to the Moon Goddess.



ORANGE

The orange candle is symbolic of:

Justice Success Ambition Luck Creativity

It is used in spells and rituals of:

General Success Property Deals Successful Sales Legal Matters

ORANGE CANDLE SPELL TO WELCOME SUCCESS YOUR HOME

WHAT YOU NEED:

An orange 7-day burning candle White sage Feather (optional) Abalone shell or smudging bowl

WHAT YOU NEED TO DO:

- 1. Opening all doors and windows.
- 2. Light the orange candle and say:

"May this light protect and bring success to all who live here."

3. Then, light the sage and say:

"This is my home and a blessing to me. This is my home and I love it here. May success, happiness, and fulfillment remain in these walls."

- 4. Let the smoke from wafting from the sage engulf the walls, windows, and doors. Use the feather if you need to direct the direction of the smoke.
- 5. Using the sage, draw a star in the air at the main entryway of your home and say:

"Let no unwanted entities pass through this door. All those that wish harm and failure shall not enter here. So mote it be"

Once you feel a rush of invigorating energy coming alive in your home, place the sage in the shell or smudging bowl and let it go out on it's own. Leave the orange candle to burn for 7 days and say a blessing every time you pass it.



PURPLE

The Purple candle is associated with the following:

The third Eye Psychic Ability Hidden Knowledge Influence Spiritual Power

It is used in spells of success, confidence, protection, divination, expansion, spiritual protection, power, wisdom, healing, and recognition.

When used in ritual with a white candle it helps to neutralize the effects of karma and ego and opens the third eye and the psychic center.





themoonlightshop.com



ORANGE CANDLE SPELL TO WELCOME SUCCESS YOUR HOME

This spell is will allow you to catch a glimpse of the future while you are asleep. So you need to do this before going to bed.

A smaller candle is better in this case like a purple tealight candle. This spell might make you fall asleep and you might not be able to snuff out the candle.

WHAT YOU WILL NEED:

A small tealight purple candle Lavender spray mist Dream journal or Book of Shadows

WHAT YOU NEED TO DO:

1. Prepare to go to bed.

2. Place the purple by your bedside table so you can lie in your bed while meditating on the candle.

- 3. Clear our mind and be free of worries. A lavender
- spray mist or incense should help with this.
- 4. Light the small candle and then chant:

"With this guiding light by my side, Show me the future in my dreams tonight."

- 5. Keep chanting to yourself as you drift off to sleep.
- 6. Remember to write your dreams down in your dream journal or BOS the moment you wake up in the morning, lest you forget them!

RED

Red Candles are used for energy, vitality, inciting passion, arousing anger, pure lust and for physical gratification.

THE DANGERS OF RED

The danger with the color red is that it is quite inflammatory, and placed in the wrong hands, it can be used for negative effects. Red candles are used in spells for revenge, anger, courage, determination, and dealing with enemies. Red candles have also been used to incite wars, anarchy, and cruelty.

PASSION AND DESIRE

Red candles are also used for protection against psychic attacks. They are also used for increasing self-confidence, bestowing energy, strength, dynamism, inspiring passionate love, and increasing physical desire, willpower, and athletic ability.

MAGICKAL WORKINGS

Workings using the red candles need the power of the root chakra and should be performed on Tuesdays when Mars is strongly placed and waxing.

Cast spells and perform rituals using red candles with the intent of:

energy, vitality, and strength, health, passion, sex, love, protection, fire, fertility, fast action, strength, potency, lust, blood, passion, courage, warmth, energy, attraction, magnetism, desire, action, physical strength, power, willpower.

RED CANDLE SPELL

This is a love spell to help you find love again. This is good to cast long after a break-up since you want to allow proper time for your heart to heal.

This spell will call forth a new love in your life rather than try to bring back a past lover.

When you are determined to move on, this is a red candle spell to get you going in the right direction.

WHAT YOU NEED:

Picture of your ex 1 cauldron All the love notes and mementos from your previous relationship 1 Red candle

WHAT YOU NEED TO DO:

1. Light the red candle and say:

"Out with the old and in with the new. I am ready for love anew. Passion fire burning bright, bring to me someone who is right."

- 2. Visualize everything about your old relationship of the past burning to ashes.
- 3. Place all the mementos and pictures of your ex relationship into the cauldron.
- 4. Light them with the red candle and spit into the cauldron. This act signifies the end to your previous relationship and clears the air for your new love to come.
- 5. Leave everything to burn to ash.
- 6. Take a pinch of the ash and blow it to the wind and say:

"My love that was wrong is gone. Happy and healthy love come to me. I am ready for a new beginning now that I have reached the end."

- 7. Dispose the rest of your ashes outside on the ground.
- 8. As the red candle burns out, visualize a new love in your life and a future full of love and happiness.

9. When the candle burns out, go to the place where you disposed of the ashes and pour the wax on top of the area.



SILVER CANDLE SPELL TO INVOKE THE MOTHER GODDESS

If you can memorize this invocation, it's better so you can speak from your heart. Use this to invoke the Mother Goddess to join you in your ritual or spell. You may begin with your ritual or spell after the invocation.

What you will need:

A silver candle A moonstone, clear quartz stone, or a moon goddess pendant

What you need to do:

1. Wear your moon goddess pendant or bracelet. If you have a moonstone or a clear

- quartz stone, place it next to the silver candle.
- 2. Light the silver candle.
- 3. Say the following:
- "O Mother Goddess, Beautiful in All Thy Names, I call Thee, with every breath of my body. I call Thee, with the beat of my heart. I call Thee, with the pulse of my life. I call Thee, with the words that i speak, I call Thee, with the thoughts in my mind. I call Thee, The creator of life. I call Thee, my Mother and Moon Goddess!"
- 4. You may begin your spell or ritual now.

SILVER

The silver candle features a sophisticated color and represents intuition, imagination and illusion. It also represents dreams and desire for fulfillment beyond the material world.

It represents moon energy and that's why it is associated with mystery, femininity and female power. The silver candle also attracts the energy of the Mother Goddess.

In times of stress and sorrow, silver candles can remove negativity and promote inner stability.

The best day for silver candle rituals is Monday. Use moonstones, mother of pearl, and clear quartz stones together with your silver candle spells.



WHITE

WHITE CANDLES are used for spiritual enlightenment, cleansing, clairvoyance, healing, truth-seeking, purity, innocence, clarity, unity, purification, peace, truth, protection, spirituality.

In magick, it is used to cleanse, repel negativity, bring peace, spiritual strength, truth, purity, heal emotions, and provide protection.

The awesome thing about white candles is that they can be used in place of any other candle color and is suitable for any ritual. For white is the balancer of all colors.





themoonlightshop.com

WHITE CANDLE BLESSING SPELL

Cast this spell if you want to send out good fortune, positive luck or good health to a loved one.

WHAT YOU NEED:

Parchment paper Dove's blood ink A white candle Anointing oil Candle snuffer

WHAT YOU NEED TO DO:

- 1. Using the dove's blood ink, write down your blessings on the parchment paper. Include the name of the person and what kind of blessing you are sending him or her.
- 2. Carve the name of the person into the white candle.
- 3. Anoint the candle with blessing oil.
- 4. Light the candle.
- 5. Read out loud your blessing and well-wishes.
- 6. Focus on the intent of your wishes. Say some thing like:

"May you be blessed, May all good things come to you. May you keep away from harm, May your heart be filled with light. May your travels be safe, May your health be good and your mind sound, May love abound. May you be blessed in every way, Not only once but every day."

- 7. Snuff the candle flame.
- 8. Cast the spell every day for a week.
- 9. Re-anoint the candle once a week.



YELLOW

The yellow candle is symbolic of:

The Element of Air The Sun The Mind (fresh ideas, inspiration)

It is used in spells and rituals to:

Break down Mental Blocks Advance learning Aid memory Enhance intelligence Improve Logic Increase success in school

Gold Candle Victory Spell

Sometimes our minds become blocked that we are unable to perform according to our abilities, which unfortunate especially when you need to take an exam whether at school or at work. This spell is best done the night before a test while studying.

WHAT YOU NEED:

Hematite bracelet Yellow Candle

WHAT YOU NEED TO DO:

- 1. Wear your hematite bracelet while focusing on your intention for this spell.
- 2. Light the yellow candle and say:

"Here I am, Focusing on the task at hand. Intelligence and memory come to me, And do not fail me, So mote it be."

- 3. Meditate on the task that you need excellent memory for. Is it a written exam? A driving test? An interview? Whatever it may be, have the yellow candle burning while you think about it and also have the same yellow candle burning while you study. When you feel that you are ready you can extinguish the candle.
- 4. Light the yellow candle again in the morning before you head to your exam. Blow out before you leave the house.

WIN A FREE PENTACLE OF THE BLACK ONYX NECKLACE!

Record a short video review of the magazine (be sure to show the magazine on your tablet, computer, in kindle or print) Post it on Youtube and send the link to: info@themoonlightshop.com

(include the link: <u>http://</u> <u>themoonlightpost.com</u> in the video description) Get your new Pentacle of the Black Onyx necklace 100% free of charge.

ENJOY!

