multi-CLIN™ Drug Screen Test Device

Instruction Sheet for testing of any combination of the following drugs: AMP/BAR/BZO/COC/THC/MDMA/OPI/ OXY/PCP/PPX/TCA

A rapid, one step screening test for the simultaneous, qualitative detection of multiple drugs and drug metabolites in human urine with on-board procedural controls.

For professional, in vitro diagnostic use only.

INTENDED USE

The multi-CLIN™ Drug Screen Test Device is a lateral flow chromatographic immunoassay for the qualitative detection of multiple drugs and drug metabolites in urine at the following cut-off concentrations:

Test	Calibrator	Cut-off
Amphetamine (AMP)	d-Amphetamine	1,000 ng/mL
Barbiturates (BAR)	Secobarbital	300 ng/mL
Benzodiazepines (BZO)	Oxazepam	300 ng/mL
Cocaine (COC)	Benzoylecgonine	300 ng/mL
Marijuana (THC)	11-nor-Δ ⁹ -THC-9 COOH	50 ng/mL
Methylenedioxymeth- amphetamine (MDMA)	3,4-Methylenedioxy- methamphetamine	500 ng/mL
Opiates (OPI)	Morphine	300 ng/mL
Oxycodone (OXY)	Oxycodone	100 ng/mL
Phencyclidine (PCP)	Phencyclidine	25 ng/mL
Propoxyphene (PPX)	Propoxyphene	300 ng/mL
Tricyclic Anti- depressants (TCA)	Nortriptyline	1,000 ng/mL

This assay provides only a preliminary analytical test result. A more specific alternate chemical method must be used in order to obtain a confirmed analytical result. Gas chromatography/ mass spectrometry (GC/MS) is the preferred confirmatory method. Clinical consideration and professional judgment should be applied to any drug of abuse test result, particularly when preliminary positive results are indicated.

SUMMARY

The multi-CLIN[™] Drug Screen Test Device is a rapid urine screening test that can be performed without the use of an instrument. The test utilizes monoclonal antibodies to selectively detect elevated levels of specific drugs in urine.

AMPHETAMINE (AMP)

Amphetamine is a Schedule II controlled substance available by prescription (Dexedrine[®]) and is also available on the illicit market. Amphetamines are a class of potent sympathomimetic agents with therapeutic applications. They are chemically related to the human body's natural catecholamines: epinephrine and norepinephrine. Acute higher doses lead to enhanced stimulation of the central nervous system and induce euphoria, alertness, reduced appetite, and a sense of increased energy and power. Cardiovascular responses to Amphetamines include increased blood pressure and cardiac arrhythmias. More acute responses produce anxiety, paranoia, hallucinations, and psychotic behavior. The effects of Amphetamines generally last 2-4 hours following use and the drug has a half-life of 4-24 hours in the body. About 30% of Amphetamines are excreted in the urine in unchanged form, with the remainder as hydroxylated and deaminated derivatives. It is also important to note that Amphetamine is a metabolite of Methamphetamine and will appear in the urine of a person who has taken Methamphetamine, d-Methamphetamine, commonly known as crystal^{*}, ice^{*} and "speed", metabolizes into d-Amphetamine (AMP) assay on this device.

The **multi-CLIN™** Drug Screen Test Device yields a positive result when Amphetamines in urine exceed 1,000 ng/mL. This is the suggested screening cut-off for positive samples set by the Substance Abuse and Mental Health Services Administration (SAMHSA, USA).¹

BARBITURATES (BAR)

Barbiturates are central nervous system depressants. They are used therapeutically as sedatives, hypnotics, and anticonvulsants. Barbiturates are almost always taken orally as capsules or tablets. The effects resemble those of intoxication with alcohol. Chronic use of barbiturates leads to tolerance and physical dependence.

Short acting Barbiturates taken at 400 mg/day for 2-3 months can produce a clinically significant degree of physical dependence. Withdrawal symptoms experienced during periods of drug abstinence can be severe enough to cause death.

Only a small amount (less than 5%) of most Barbiturates are excreted unaltered in the urine. The approximate detection time limits for Barbiturates are: Short acting (e.g. Secobarbital) 100 mg PO (oral) 4.5 days Long acting (e.g. Phenobarbital) 400 mg PO (oral) 7 days²

The **multi-CLIN™ Drug Screen Test Device** yields a positive result when the Barbiturates in urine exceed 300 ng/mL.

BENZODIAZEPINES (BZO)

Benzodiazepines are medications that are frequently prescribed for the symptomatic treatment of anxiety and sleep disorders. They produce their effects via specific receptors involving a neurochemical called gamma aminobutyric acid (GABA). Because they are safer and more effective, Benzodiazepines have replaced barbiturates in the treatment of both anxiety and insomnia. Benzodiazepines are also used as sedatives before some surgical and medical procedures, and for the treatment of seizure disorders and alcohol withdrawal.

Risk of physical dependence increases if Benzodiazepines are taken regularly (e.g., daily) for more than a few months, especially at higher than normal doses. Stopping abruptly can bring on such symptoms as trouble sleeping, gastrointestinal upset, feeling unwell, loss of appetite, sweating, trembling, weakness, anxiety and changes in perception.

Only trace amounts (less than 1%) of most

Benzodiazepines are excreted unaltered in the urine; most of the concentration in urine is conjugated drug. The detection period for the Benzodiazepines in the urine is 3-7 days.

The **multi-CLIN™** Drug Screen Test Device yields a positive result when the Benzodiazepines in urine exceed 300 ng/mL.

COCAINE (COC)

Cocaine is a potent central nervous system (CNS) stimulant and a local anesthetic. Initially, it brings about extreme energy and restlessness while gradually resulting in tremors, over-sensitivity and spasms. In large amounts, cocaine causes fever, unresponsiveness, difficulty in breathing and unconsciousness.

Cocaine is often self-administered by nasal inhalation, intravenous injection and free-base smoking. It is excreted in the urine in a short time primarily as Benzoylecgonine.³ Benzoylecgonine, a major metabolite of cocaine, has a longer biological half-life (5-8 hours) than cocaine (0.5-1.5 hours), and can generally be detected for 24-48 hours after cocaine exposure.³

The **multi-CLIN™ Drug Screen Test Device** yields a positive result when the cocaine metabolite in urine exceeds 300 ng/mL. This is the suggested screening cut-off for positive samples set by the Substance Abuse and Mental Health Services Administration (SAMHSA, USA).

MARIJUANA (THC)

THC (Δ° --tetrahydrocannabinol) is the primary active ingredient in cannabis (marijuana). When smoked or orally administered, THC produces euphoric effects. Users have impaired short term memory and slowed learning. They may also experience transient episodes of confusion and anxiety. Long-term, relatively heavy use may be associated with behavioral disorders. The peak effect of marijuana administered by smoking occurs in 20-30 minutes and the duration is 90-120 minutes after one cigarette. Elevated levels of urinary metabolites are found within hours of exposure and remain detectable for 3-10 days after smoking. The main metabolite excreted in the urine is 11-nor- Δ° -tetrahydrocannabinol-9-carboxylic acid (Δ° -THC-COOH).

The **multi-CLIN™** Drug Screen Test Device yields a positive result when the concentration of THC-COOH in urine exceeds 50 ng/mL. This is the suggested screening cut-off for positive samples set by the Substance Abuse and Mental Health Services Administration (SAMHSA, USA).¹

METHYLENEDIOXYMETHAMPHETAMINE (MDMA)

Methylenedioxymethamphetamine (ecstasy) is a designer drug first synthesized in 1914 by a German drug company for the treatment of obesity. Those who take the drug frequently report adverse effects, such as increased muscle tension and sweating. MDMA is not clearly a stimulant, although it has, in common with amphetamine drugs, a capacity to increase blood pressure and heart rate. MDMA does produce some perceptual changes in the form of increased sensitivity

to light, difficulty in focusing, and blurred vision in some users. Its mechanism of action is thought to be via release of the neurotransmitter serotonin. MDMA may also release dopamine, although the general opinion is that this is a secondary effect of the drug. The most pervasive effect of MDMA, occurring in virtually all people who took a reasonable dose of the drug, was to produce a clenching of the jaws.⁴

The **multi-CLIN™** Drug Screen Test Device yields a positive result when the Methylenedioxymethamphetamine in urine exceeds 500 ng/mL.

OPIATES (OPI)

Opiate refers to any drug that is derived from the opium poppy, including the natural products, morphine and codeine, and the semi-synthetic drugs such as heroin. Opioid is more general, referring to any drug that acts on the opioid receptor.

Opioid analgesics comprise a large group of substances which control pain by depressing the central nervous system. Large doses of morphine can produce higher tolerance levels, physiological dependency in users, and may lead to substance abuse. Morphine is excreted unmetabolized, and is also the major metabolic product of codeine and heroin.³

The **multi-CLIN™ Drug Screen Test Device** yields a positive result when the concentration of opiates exceeds the 300 ng/mL cut-off level.

OXYCODONE (OXY)

Oxycodone is a semi-synthetic opioid with a structural similarity to codeine. The drug is manufactured by modifying thebaine, an alkaloid found in the opium poppy. Oxycodone, like all opiate agonists, provides pain relief by acting on opioid receptors in the spinal cord, brain, and possibly directly in the affected tissues. Oxycodone is prescribed for the relief of moderate to high pain under the well-known pharmaceutical trade names of OxyContin[®], Tylox[®], Percodan[®] and Percocet[®]. While Tylox, Percodan and Percocet contain only small doses of oxycodone hydrochloride combined with other analgesics such as acetaminophen or aspirin, OxyContin consists solely of oxycodone hydrochloride in a time-release form.

Oxycodone is known to metabolize by demethylation into oxymorphone and noroxycodone. In a 24-hour urine, 33-61% of a single, 5mg oral dose is excreted with the primary constituents being unchanged drug (13-19%), conjugated drug (7-29%) and conjugated oxymorphone (13-14%)³. The window of detection for oxycodone in urine is expected to be similar to that of other opioids such as morphine.

The **multi-CLIN™ Drug Screen Test Device** yields a positive result when the oxycodone level in urine exceeds 100 ng/mL. At present, the Substance Abuse and Mental Health Services Administration (SAMHSA) does not have a recommended screening cutoff for oxycodone positive samples.

PHENCYCLIDINE (PCP)

Phencyclidine, also known as PCP or Angel Dust, is a hallucinogen that was first marketed as a surgical

anesthetic in the 1950's. It was removed from the market because patients receiving it became delirious and experienced hallucinations.

Phencyclidine is used in powder, capsule, and tablet form. The powder is either snorted or smoked after mixing it with marijuana or vegetable matter. Phencyclidine is most commonly administered by inhalation but can be used intravenously, intra-nasally, and orally. After low doses, the user thinks and acts swiftly and experiences mood swings from euphoria to depression. Self-injurious behavior is one of the devastating effects of Phencyclidine.

PCP can be found in urine within 4 to 6 hours after use and will remain in urine for 7 to 14 days, depending on factors such as metabolic rate, user's age, weight, activity, and diet.⁵ Phencyclidine is excreted in the urine as an unchanged drug (4% to 19%) and conjugated metabolites (25% to 30%).⁶

The **multi-CLIN™ Drug Screen Test Device** yields a positive result when the phencyclidine level in urine exceeds 25 ng/mL. This is the suggested screening cut-off for positive samples set by the Substance Abuse and Mental Health Services Administration (SAMHSA, USA).

PROPOXYPHENE (PPX)

Propoxyphene is a narcotic analgesic compound bearing structural similarity to methadone. DarvocetTM, one of the most common brand names for the drug, contains 50-100 mg of propoxyphene napsylate and 325-650 mg of acetaminophen. After a typical 100 mg oral dose of propoxyphene napsylate, peak plasma concentrations of 0.05 μ g/mL to 0.1 μ g/mL are achieved from 2 to 2½ hours post dose. Repeat doses of propoxyphene at 6-hour intervals leads to increasing plasma concentrations, with a plateau after the ninth dose at 48 hours. In the case of overdose, propoxyphene blood concentrations can reach significantly higher levels.

Propoxyphene is metabolized in the liver to yield norpropoxyphene. Norpropoxyphene has a longer half-life (30 to 36 hours) than parent propoxyphene (6 to 12 hours).⁵

The **multi-CLIN™ Drug Screen Test Device** yields a positive result when the concentration of Propoxyphene or Norpropoxyphene in urine exceeds 300 ng/mL. At present, the Substance Abuse and Mental Health Services Administration (SAMHSA) does not have a recommended screening cutoff for propoxyphene positive samples.

TRICYCLIC ANTIDEPRESSANTS (TCA)

TCA (Tricyclic Antidepressants) are commonly used for the treatment of depressive disorders. TCA overdoses can result in profound central nervous system depression, cardiotoxicity and anticholinergic effects. TCA overdose is the most common cause of death from prescription drugs. TCAs are taken orally or sometimes by injection. TCAs are metabolized in the liver. Both TCAs and their metabolites are excreted in urine mostly in the form of metabolites for up to ten days. The **multi-CLIN™ Drug Screen Test Device** yields a positive result when the concentration of Tricyclic Antidepressants in urine exceeds 1,000 ng/mL.

PRINCIPLE

The **multi-CLIN™ Drug Screen Test Device** is an immunoassay based on the principle of competitive binding. Drugs which may be present in the urine sample compete against their respective drug conjugate for binding sites on their specific antibody.

During testing, a urine sample migrates upward by capillary action. A drug, if present in the urine sample below its cut-off concentration, will not saturate the binding sites of its specific antibody. The antibody will then react with the drug-protein conjugate and a visible colored line will show up in the test line region of the specific drug strip. The presence of drug above the cutoff concentration will saturate all the binding sites of the antibody. Therefore, the colored line will not form in the test line region.

A drug-positive urine sample will not generate a colored line in the specific test line region of the strip because of drug competition, while a drug-negative urine sample will generate a line in the test line region because of the absence of drug competition.

Internal Procedural Controls

To serve as an internal procedural control, the test includes both a Positive and Negative Control Region.

Positive Control

When the test is manufactured, an antigen-BSA conjugate is striped in the Positive Control Region (POS) with a water-soluble blue dye as a visual marker. The positive control antigen is included in the label pad. When the test is run properly, the migration of the sample will make this blue line disappear. Therefore, the absence of a line in the Positive Control Region (POS) serves as an internal positive procedural control. The presence of a blue line in the Positive Control Region (POS) could indicate that an immunochemical reaction did not occur and the results should be considered invalid.

Negative Control

A line in the Negative Control Region (NEG) confirms that proper volume of sample has been added and membrane wicking has occurred. There must be a line present in the Negative Control Region (NEG) for the test results to be valid.

The absence of a Positive Control line confirms the internal procedural control and, along with the appearance of the Negative Control line, the validity of the test results. If the test is working properly, a line should always appear in the Negative Control Region (NEG) and NO line should appear in the Positive Control Region (POS).

REAGENTS

Each test line contains anti-drug mouse monoclonal antibody and corresponding drug-protein conjugates. Control line contains goat anti-rabbit IgG polyclonal antibodies and rabbit IgG.

PRECAUTIONS

- · For professional, in vitro diagnostic use only.
- Do not use after the expiration date.
- The test device should remain in the sealed pouch until use.
- All samples should be considered potentially hazardous and handled in the same manner as an infectious agent.
- The used test device should be discarded according to federal, state and local regulations

STORAGE AND STABILITY

Store as packaged in the sealed pouch at 2-30°C. The test device is stable through the expiration date printed on the sealed pouch. The test device must remain in the sealed pouch until use. DO NOT FREEZE. Do not use beyond the expiration date.

SAMPLE COLLECTION AND PREPARATION

Urine Assay

The urine sample must be collected in a clean and dry container. Urine collected at any time of the day may be used. Urine samples exhibiting visible precipitates should be centrifuged, filtered, or allowed to settle to obtain a clear supernatant for testing.

Sample Storage

Urine samples may be stored at 2-8°C for up to 48 hours prior to testing. For prolonged storage, samples may be frozen and stored below -20°C. Frozen samples should be thawed and mixed well before testing.

MATERIALS

Materials Provided

- Test devices
- · Disposable droppers
- Package insert
- Procedure card

Materials Required But Not Provided

- Sample collection container
- Timer
- Positive and Negative Controls

DIRECTIONS FOR USE

Allow test device and urine sample to reach room temperature (15-30°C) before testing.

- 1. Remove the test device from the sealed pouch. Use it as soon as possible.
- Place the test device on a clean and level surface. Add 100µL of urine (3 full drops using the included pipette) to <u>each</u> of the sample wells of the test device. [See image (1).] Start the timer. Avoid trapping air bubbles in the sample well.
- Wait for the colored lines(s) to appear. [See image (2).] The results should be read at 5 minutes. Test results will be stable for at least 8 hours after test initiation.

RESULT INTERPRETATION

[Please refer to image (4).]

First, confirm the validity of the results by reviewing the Negative and Positive Control Lines. If there is a line in the Positive Control Region (POS), the result is INVALID. There must be a line in the Negative Control Region (NEG) for the result to be VALID. Before interpreting testing results, make sure that there is no line next to "POS" and a visible line next to "NEG". [See image (3).]

NEGATIVE RESULT:* A colored line appears in the Negative Control region (NEG), no line appears in the Positive Control Region (POS) and a colored line appears in the Test region next to a specific drug tested. Up to four colored lines may appear in each result window. One line will be in the Negative Control region (NEG). Up to three lines will be next to the drug names in the Test region. This negative result means that the drug concentration in the urine sample is below the detectable level for a certain drug tested.

***NOTE:** The shade of the colored line(s) in the Test region may vary. The result should be considered negative when there is even a faint color line.

POSITIVE RESULT: A colored line appears in the Negative Control region (NEG), no line appears in the Positive Control Region (POS) and NO line appears in the Test region next to the name of a certain drug tested. The positive result means that the drug concentration in the urine sample is greater than the detectable level for a certain drug tested.

INVALID: No line appears in the Negative Control region (NEG) and/or a line appears in the Positive Control Region (POS). Not enough sample volume or incorrect procedural techniques are the most likely reasons for an invalid result. Review the directions for use and repeat the test with a new test device. If the problem continues, contact Technical Service.

QUALITY CONTROL

A procedural control is included in the test. The presence of a red line in the Negative Control region (NEG) and the absence of a line in the Positive Control Region (POS) are considered internal procedural controls. This confirms sufficient sample volume, adequate membrane wicking and correct procedural technique.

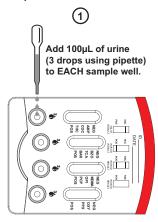
The internal procedural controls contained within the device satisfy the daily control testing requirement provided they are used in conjunction with a comprehensive laboratory Quality Assurance program.

It is recommended that external positive and negative controls be tested when a new kit is opened, after prolonged kit storage and as deemed necessary by your internal laboratory procedures. External Positive and Negative Controls are available separately. Please contact your distributor for a list of approved controls that have been validated with the **multi-CLIN™ Drug Screen Test Device**. Use of any other control material is not advised and could produce irregular results.

User should follow Federal, State and Local guidelines for quality control testing.

LIMITATIONS


- The multi-CLIN[™] Drug Screen Test Device provides only a qualitative, preliminary analytical result. A secondary analytical method must be used to obtain a confirmed result. Gas chromatography/ mass spectrometry (GC/MS) is the preferred confirmatory method.¹
- There is a possibility that technical or procedural errors, as well as other interfering substances in the urine sample may cause erroneous results.



3

Confirm validity of results by checking NEG and POS Control Regions.

There should be NO line in the Positive Control Region (POS) and a visible line in the Negative Control Region (NEG).

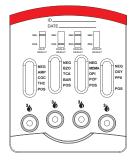


EXAMPLES OF VALID RESULTS

- Adulterants, such as bleach and/or alum, in urine samples may produce erroneous results regardless of the analytical method used. If adulteration is suspected, the test should be repeated with another urine sample.
- A Positive result does not indicate level or intoxication, administration route or concentration in urine.
- A Negative result may not necessarily indicate drugfree urine. Negative results can be obtained when drug is present but below the cut-off level of the test.
- 6. Test does not distinguish between drugs of abuse and certain medications.
- A positive test result might be obtained from certain foods or food supplements.

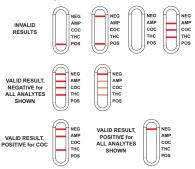


Wait 5 minutes to read results.





Interpret Results at 5 minutes.



PERFORMANCE CHARACTERISTICS

Accuracy

A side-by-side comparison was conducted using the **multi-CLIN™ Drug Screen Test Device** and commercially available drug rapid tests. Testing was performed on 1,704 samples previously collected from subjects presenting for Drug Screen Testing. Presumptive positive results were confirmed by GC/MS. Negative urine samples were screened initially by Predicate test. The following compounds were quantified by GC/MS and contributed to the total amount of drugs found in presumptive positive urine samples tested in the following clinical studies:

Test	Compounds Contributed to the Totals of GC/MS
AMP	Amphetamine
BAR	Secobarbital, Butalbital, Phenobarbital, Pentobarbital
BZO	Oxazepam, Nordiazepam, Alprazolam, α-OH, Desalkylflurazepam
COC	Benzoylecgonine
THC	11-nor-Δ ⁹ -tetrahydrocannabinol-9-carboxylic acid
MDMA	3,4-Methylenedioxymethamphetamine, Methylenedioxyamphetamine
OPI	Morphine, Codeine
OXY	Oxycodone
PCP	Phencyclidine
PPX	Propoxyphene
TCA	Nortriptyline

The following results were tabulated:

Meth	od	GC/MS					
		Negative*	Negative (<-25% cutoff)	Near cutoff Negative (-25% cutoff to cutoff)	Near cutoff Positive (cutoff to +25% cutoff)	Positive (>+25% cutoff)	% agreement with GC/MS
AMP	+	0	0	6	20	114	98%
AIVIP	-	300	2	6	2	0	90%
BAR	+	0	1	3 5 1	2 3 1	96	99%
DAR	-	300	0	5	1	1	99%
BZO	+	0	1		3	136	>99%
BZO	-	300	2	6		0	-99/0
COC	+	0	2 3 9	15	14	105	96%
000	-	300	3	5 7	0	0	3070
THC	+	0	9	7	11	105	95%
1110	-	300	9	2	3 6	2	0070
MDMA	+	0	0	4		82	99%
IVIDIVI/ (-	300	0	1	0	0	0070
OPI	+	0	2	7	10	130	98%
	-	300		0	0	0	
OXY	+	0	1	2	2	138	99%
	-	300	2	4		0	
PCP	+	0	4	0	11	74	99%
	-	300	0	0	1	0	
PPX	+	0	0	0	2	143	>99%
	-	300	0	4		0	
TCA**	+	0	13	9	14	18	94%
	-	300	16	0	0	0	

* Negative urine samples were screened by predicate tests and approximately 10% were confirmed negative by GC/MS.

**Note: TCA concentration was based on HPLC data.

Method			ate Test sults	% Agreement with Predicate	
		Pos.	Neg.	Test	
	AMP	Pos.	140	0	× 000/
	AIVIE	Neg.	3	307	>99%
	BAR	Pos.	103	0	× 000/
	DAN	Neg.	0	307	>99%
	BZO	Pos.	122	1	>99%
	020	Neg.	0	302	299%
	COC	Pos.	132	4	99%
	000	Neg.	0	308	3370
multi-CLIN™ Screen Test Device	THC	Pos.	132	0	98%
ě	mo	Neg.	9	307	90%
₹	MDMA	Pos.	91	1	>99%
multi-CLIN™ Screen Test I	WIDWA	Neg.	0	301	299%
것는	OPI	Pos.	149	0	>99%
ee Iti	011	Neg.	0	300	29970
l n is	OXY	Pos.	141	2	>99%
- 0	0/1	Neg.	0	307	- 3370
Drug	PCP	Pos.	89	0	>99%
	1.01	Neg.	0	301	- 3370
	PPX	Pos.	135	0	>99%
		Neg.	0	305	- 3970
	TCA	Pos.	54	0	>99%
	TOA	Neg.	0	316	- 3970

Analytical Sensitivity

A drug-free urine pool was spiked with drugs to various concentrations. >99% agreement with expected results was found at \pm 50% cut-off for each drug tested (with a 95% confidence interval).

Analytical Specificity

The following table lists the concentration of compounds (ng/mL) that are detected positive in urine by the **multi-CLINTM Drug Screen Test Device** at 5 minutes.

Compound	ng/mL
AMPHETAMINE	
d-Amphetamine	1,000
d,I-Amphetamine	3,000
I-Amphetamine	50,000
p-Hydroxyamphetamine	3,125
3,4-Methylenedioxyamphetamine (MDA)	2,000
Phentermine	3,000
BARBITURATES	
Secobarbital	300
Amobarbital	300
Alphenol	150
Aprobarbital	200
Butabarbital	75
Butalbital	2,500
Butethanol	100
Cyclobarbital	400
Cyclopentobarbital	600
Pentobarbital	300
Phenobarbital	100
BENZODIAZEPINES	
Oxazepam	300
Alprazolam	196
Alprazolam, α-OH	1,262
Bromazepam	1,562
Chlordiazepoxide	1,562

Clobazam 98 Clonazepate 195 Delorazepate 195 Delorazepate 195 Delorazepate 195 Estazolam 2,500 Flunitrazepam 390 (±) Lorazepam 1,562 RS-Lorazepam glucuronide 156 Midazolam 12,500 Nitrazepam 98 Norchlordiazepoxide 195 Nordiazepam 98 Triazolam 2,500 Triazolam 2,500 COCAINE Benzoylecgonine Benzoylecgonine 300 Cocaine 780 Cocaethylene 12,500 Ecgonine 32,000 MARIJUANA (THC) 50 11-nor-Δ ⁸ -THC-9 COOH 50 Caranabinol 20,000 11-nor-Δ ⁸ -THC-9 COOH 50 Caranabinol 20,000 11-nor-Δ ⁸ -THC-9 COOH 50 Caranabinol 20,000 14-nor-Δ ⁸ -THC-9 COOH 50 Ca	Compound	ng/mL
Clorazepate195Delorazepate1,562Desalkyffurazepam380Diazepam195Estazolam2,500Flunitrazepam390(±) Lorazepam glucuronide156Midazolam12,500Nitrazepam98Norchlordiazepoxide195Nordiazepam98Triazolam2,500COCAINE98Benzoylecgonine300Cocaine780Cocaine780Cocaethylene12,500MARIJUANA (THC)11-nor- Λ^8 -THC-9 COOH11-nor- Λ^8 -THC-9 COOH50Cannabinol20,00011-nor- Λ^8 -THC-9 COOH30 Λ^8 -THC15,000 Λ^8 -THC15,000 Λ^8 -THC15,000 Λ^8 -THC15,000 Λ^8 -THC300 Λ^9 -THC300 Λ^4 -Methylenedioxymphetamine (MDA)3,0003,4-Methylenedioxymphetamine (MDA)3,0003,4-Methylenedioxymphetamine (MDA)3,0003,4-Methylenedioxymphetamine (MDA)3,0003,4-Methylenedioxymphetamine (MDA)1,500Codeine300Codeine6,250Hydrocodone6,250Norcodeine6,250Norcodeine6,250Norcodeine100,000Oxycodone100Oxycodone10006-Acetylcodeine100,000Codeine25,000Hydrocodone6,250Hydrocodone6,250Hydromorp		98
Delorazepam1.562Desalkyfflurazepam390Diazepa195Estazolam2,500Flunttrazepam390(\pm) Lorazepam glucuronide156Midazolam12,500Nitrazepam98Norchiordiazepoxide195Nordiazepam390Triazolam2,500Triazolam2,500Triazolam2,500COCAINE98Benzoylecgonine300Cocare780Cocate780Cocatine780Cocatine50Ecgonine32,000MARIJUANA (THC)11-nor-A ⁹ -THC-9 COOH11-nor-A ⁹ -THC-9 COOH50Canabinol20,00011-nor-A ⁹ -THC-9 COOH30 Δ^a -THC15,000 Δ^a -THC15,000 Δ^a -THC15,000 Δ^a -THC300Codeine300Codeine300Codeine300Codeine300Codeine300Codeine300Codeine300Ethylmorphine6,250Normorphone1,500Hydrocodone60,000Hydrocodone100,000OPIATE 300 (OPI)00Morphine 3-β-d-glucuronide100,000Norcodeine30,000Ozycodone30,000Opine25,000Hydrocodone6,250Normorphone100,000Oxycodone100,000Otocoline25,000	Clonazepam	781
Desalkylflurazepam 390 Diazepam 195 Estazolam 2,500 Flunitrazepam 390 (t) Lorazepam 1,562 RS-Lorazepam glucuronide 156 Midazolam 12,500 Nitrazepam 98 Norchlordiazepoxide 195 Nordiazepam 98 Triazolam 2,500 COCAINE 98 Benzoylecgonine 300 Cocaethylene 12,500 Econore 780 Cocaethylene 12,500 Econore 780 Cocaethylene 12,500 Econore 780 Cocaethylene 12,500 Econore 780 Cocaethylene 12,500 MARIJUANA (THC) 11-nor-4 ⁰ -THC-9 COOH 50 11-nor-4 ⁰ -THC-9 COOH 30 A ⁴ -THC 15,000 A ⁴ -THC 15,000 J.4-Methylenedioxymethamphetamine (MDA) 3,000 3,4-Methylenedioxymethamphetamine (MDEA) <td>Clorazepate</td> <td>195</td>	Clorazepate	195
Diazepam 195 Estazolam 2,500 Flunitrazepam 390 (±) Lorazepam glucuronide 1,562 RS-Lorazepam glucuronide 156 Midazolam 12,500 Nitrazepam 98 Norchlordiazepoxide 195 Nordiazepam 390 Triazolam 2,500 COCAINE	Delorazepam	1,562
Estazolam 2,500 Flunitrazepam 390 (±) Lorazepam glucuronide 156 Midazolam 12,500 Nitrazepam glucuronide 195 Norchiordiazepoxide 195 Nordiordiazepoxide 195 Nordiordiazepoxide 195 Nordiazepam 380 Triazolam 2,500 COCAINE Benzoylecgonine Benzoylecgonine 300 Cocaethylene 12,500 Ecgonine 32,000 MARIJUANA (THC) 11-nor- A^0 -THC-9 COOH 11-nor- A^0 -THC-9 COOH 50 Canabinol 20,000 11-nor- A^0 -THC-9 COOH 50 3,4-Methylenedioxymethamphetamine (MDA) 500 I-Methamphetamine 100,000 3,4-Methylenedioxyamphetamine (MDA) 3,000 3,4-Methylenedioxyamphetamine (MDA) 3,000 Codeine 300 Ethylmorphine 6,250 Nydrocodone 50,000 Hydrocodone 6,250 Normorphone	Desalkylflurazepam	390
Flunitrazepam 390 (t) Lorazepam 1,562 RS-Lorazepam glucuronide 156 Midazolam 12,500 Nitrazepam 98 Norchlordiazepoxide 195 Nordiazepam 98 Trinzolam 2,500 COCAINE 98 Benzoylecgonine 300 Cocaethylene 12,500 Ecocaethylene 12,500 Cocaethylene 12,500 Cocaethylene 12,500 Econone 780 Cocaethylene 12,500 Cocaethylene 12,500 Cocaethylene 12,500 Cocanabinol 20,000 11-nor-4 ⁰ -THC-9 COOH 50 Cannabinol 20,000 11-nor-4 ⁰ -THC-9 COOH 30 A ⁴ -THC 15,000 A ⁴ -THC 15,000 3,4-Methylenedioxymethamphetamine (MDA) 3,000 3,4-Methylenedioxymethamphetamine (MDA) 3,000 3,4-Methylenedioxymethamphetamine (MDEA) 300		
(土) Lorazepam 1,562 RS-Lorazepam glucuronide 156 Midazolam 12,500 Nitrazepam 98 Norchlordiazepoxide 195 Nordiazepam 390 Temazepam 98 Triazolam 2,500 COCAINE 98 Benzoylecgonine 300 Cocaethylene 12,500 Ecgonine 32,000 MARIJUANA (THC) 11-nor-Δ ⁹ -THC-9 COOH 11-nor-Δ ⁹ -THC-9 COOH 50 Canabinol 20,000 11-nor-Δ ⁸ -THC-9 COOH 30 Δ ⁸ -THC 15,000 A ⁸ -THC 15,000 Δ ⁸ -THC 15,000 J-Methylenedioxymethamphetamine (MDA) 3,000 3,4-Methylenedioxymphetamine (MDA) 3,000 3,4-Methylenedioxymphetamine (MDA) 3,000 SA-Methylenedioxymphetamine (MDA) 3,000 Codeine 300 Ethylmorphine 6,250 Hydrocodone 50,000 Hydroronphone 100,000 <td></td> <td></td>		
RS-Lorazepam glucuronide 156 Midazolam 12,500 Nitrazepam 98 Norchiordiazepoxide 195 Nordiazepam 390 Temazepam 98 Triazolam 2,500 COCAINE 98 Benzoylecgonine 300 Cocaine 780 Cocaethylene 12,500 Ecgonine 32,000 MARUJANA (THC) 50 11-nor-Δ ⁸ -THC-9 COOH 50 Cannabinol 20,000 11-nor-Δ ⁸ -THC-9 COOH 30 Δ ⁸ -THC 15,000 Δ ⁹ -THC 15,000 Δ ⁹ -THC 15,000 Δ ⁹ -THC 100,000 3,4-Methylenedioxymethamphetamine (MDA) 3,000 3,4-Methylenedioxyethylamphetamine (MDA) 300 Codeine 300 Codeine 300 Ethylmorphine 6,250 Hydrocodone 50,000 Hydrocodone 100,000 Norcodeine 30,000 <t< td=""><td>Flunitrazepam</td><td></td></t<>	Flunitrazepam	
Midazolam 12,500 Nirtazepam 98 Norchlordizzepoxide 195 Nordiazepam 390 Temazepam 98 Triazolam 2,500 COCAINE 98 Benzoylecgonine 300 Cocaine 780 Cocaethylene 12,500 Egonine 32,000 MARIJUANA (THC) 50 11-nor-Ű-THC-9 COOH 50 Cannabinol 20,000 11-nor-Ű-THC-9 COOH 30 A ² -THC 15,000 A ³ -THC 15,000 A ³ -THC 15,000 A ³ -THC 30,000 3,4-Methylenedioxymethamphetamine (MDA) 3,000 3,4-Methylenedioxyamphetamine (MDA) 3,000 3,4-Methylenedioxyethylamphetamine (MDA) 300 Codeine 300 Ethylmorphine 6,250 Hydrocodone 50,000 Hydrocodone 6,250 Normorphone 1,500 6-Monoacetylmorphine 400 <td></td> <td></td>		
Nitrazepam 98 Norchlordiazepoxide 195 Norcliazepam 390 Temazepam 98 Triazolam 2,500 COCAINE 98 Benzoylecgonine 300 Cocaethylene 12,500 Ecgonine 32,000 MARIJUANA (THC) 1 11-nor-Δ ⁹ -THC-9 COOH 50 Canabinol 20,000 11-nor-Δ ⁹ -THC-9 COOH 30 Δ ⁸ -THC 15,000 Δ ¹ -THC 15,000 Δ ¹ -THC 15,000 METHYLENEDIOXYMETHAMPHETAMINE 3,4-Methylenedioxymphetamine (MDA) 3,4-Methylenedioxymphetamine (MDA) 3,000 3,4-Methylenedioxymphetamine (MDA) 3,000 3,4-Methylenedioxyethylamphetamine (MDA) 3,000 Codeine 300 Ethylmorphine 6,250 Hydrocodone 50,000 Hydromorphone 1,500 Evorphanol 1,500 6-Monoacetylmorphine 400 Normorphone 100,000		
Norchlordiazepoxide 195 Norchlordiazepam 390 Temazepam 98 Triazolam 2,500 COCAINE Benzoylecgonine Benzoylecgonine 300 Cocaine 780 Cocaine 780 Cocaine 780 Cocaethylene 12,500 Ecgonine 32,000 MARIJUANA (THC) 50 11-nor-Å®-THC-9 COOH 50 Cannabinol 20,000 11-nor-Å®-THC-9 COOH 300 Δ ⁸ -THC 15,000 Å®-THC 15,000 A ⁹ -THC 100,000 3,4-Methylenedioxymethamphetamine (MDA) 3,000 3,4-Methylenedioxymethamphetamine (MDA) 3,000 3,4-Methylenedioxyethylamphetamine (MDA) 3,000 3,4-Methylenedioxyethylamphetamine (MDA) 3,000 3,4-Methylenedioxyethylamphetamine (MDA) 3,000 J+Methylenedioxyethylamphetamine (MDA) 3,000 J-Methylenedioxyethylamphetamine (MDA) 3,000 J-Methylenedioxyethylamphetamine (MDA)		
Nordiazepam 390 Temazepam 98 Triazolam 2,500 COCAINE 98 Benzoylecgonine 300 Cocaine 780 Cocaethylene 12,500 Ecgonine 32,000 MARIJUANA (THC) 1 11-nor-Δ ⁹ -THC-9 COOH 50 Cannabinol 20,000 11-nor-Δ ⁹ -THC-9 COOH 30 Δ ² -THC 15,000 Δ ³ -THC 15,000 Δ ³ -THC 15,000 J-A-Rethylenedioxymethamphetamine (MDA) 500 J-Methylenedioxymethamphetamine (MDA) 3000 3,4-Methylenedioxyamphetamine (MDA) 3000 J-A-Methylenedioxyamphetamine (MDA) 3000 Codeine 300 Ethylmorphine 6,250 Nydrocodone 50,000 Hydrocodone 1,500 Godine 30,000 Godine 1,000 Morphine 3-β-4-glucuronide 1,000 Norrodeine 6,250 Normorphone		
Temazepam 98 Triazolam 2,500 COCAINE 300 Benzoylecgonine 300 Cocaethylene 12,500 Ecgonine 32,000 MARIJUANA (THC) 11-nor-Δ ⁹ -THC-9 COOH 11-nor-Δ ⁹ -THC-9 COOH 50 Canabinol 20,000 11-nor-Δ ⁹ -THC-9 COOH 30 Δ ⁸ -THC 15,000 Δ ¹ -THC 15,000 Δ ¹ -THC 15,000 METHYLENEDIOXYMETHAMPHETAMINE 3,4-Methylenedioxymethamphetamine (MDA) 3,4-Methylenedioxymphetamine (MDA) 3,000 3,4-Methylenedioxyethylamphetamine (MDEA) 300 Codeine 300 Ethylmorphine 6,250 Hydroacodone 50,000 Hydromorphone 1,1500 6-Monoacetylmorphine 400 Norcodeine 6,250 Normorphone 100,000 Oxycodone 100,000 Oxycodone 100 0.5200 25,000 Dihydrocodeine 12,500		
Triazolam 2,500 COCAINE 300 Benzoylecgonine 300 Cocaine 780 Cocaine 780 Cocaethylene 12,500 Ecgonine 32,000 MARLUANA (THC) 11-nor-Δ ⁰ -THC-9 COOH 11-nor-Δ ⁰ -THC-9 COOH 50 Cannabinol 20,000 Δ ¹ -THC 15,000 Δ ² -THC 15,000 Δ ¹ -THC 15,000 Δ ¹ -THC 15,000 3,4-Methylenedioxymethamphetamine (MDA) 3,000 3,4-Methylenedioxyamphetamine (MDA) 3,000 3,4-Methylenedioxyamphetamine (MDA) 3,000 3,4-Methylenedioxyamphetamine (MDA) 3,000 3,4-Methylenedioxyethylamphetamine (MDA) 3,000 3,4-Methylenedioxyethylamphetamine (MDA) 3,000 Codeine 300 Codeine 300 Ethylmorphine 6,250 Hydrocodone 10,000 Morphine 3-β-d-glucuronide 1,000 Norcodeine 100,000 Oxycodone		
COCAINE		
Benzoylecgonine 300 Cocaethylene 780 Cocaethylene 12,500 Ecgonine 32,000 MARIJUANA (THC) 11-nor-Δ ⁹ -THC-9 COOH 11-nor-Δ ⁹ -THC-9 COOH 30 Δ ⁹ -THC 15,000 Δ ⁹ -THC 15,000 Δ ⁹ -THC 15,000 Δ ⁹ -THC 15,000 J-Methylenedioxymethamphetamine (MDMA) 500 I-Methamphetamine 100,000 3,4-Methylenedioxymphetamine (MDA) 3,000 3,4-Methylenedioxymphetamine (MDA) 3,000 3,4-Methylenedioxyethylamphetamine (MDA) 3,000 Codeine 300 Codeine 300 Ethylmorphine 6,250 Hydrocodone 50,000 Hydrocodone 10,000 Norcodeine 6,250 Normorphone 100,000 Oxycodone 100,000 Oxycodone 100,000 Oxycodone 100,000 Codeine 25,000 Thydrocodeine 12,500	Triazolam	2,500
Benzoylecgonine 300 Cocaethylene 780 Cocaethylene 12,500 Ecgonine 32,000 MARIJUANA (THC) 11-nor-Δ ⁹ -THC-9 COOH 11-nor-Δ ⁹ -THC-9 COOH 30 Δ ⁹ -THC 15,000 Δ ⁹ -THC 15,000 Δ ⁹ -THC 15,000 Δ ⁹ -THC 15,000 J-Methylenedioxymethamphetamine (MDMA) 500 I-Methamphetamine 100,000 3,4-Methylenedioxymphetamine (MDA) 3,000 3,4-Methylenedioxymphetamine (MDA) 3,000 3,4-Methylenedioxyethylamphetamine (MDA) 3,000 Codeine 300 Codeine 300 Ethylmorphine 6,250 Hydrocodone 50,000 Hydrocodone 10,000 Norcodeine 6,250 Normorphone 100,000 Oxycodone 100,000 Oxycodone 100,000 Oxycodone 100,000 Codeine 25,000 Thydrocodeine 12,500	COCAINE	
Cocaine 780 Cocaethylene 12,500 Ecgonine 32,000 MARIJUANA (THC) 11-nor-Δ ⁰ -THC-9 COOH 11-nor-Δ ⁰ -THC-9 COOH 50 Cannabinol 20,000 11-nor-Δ ⁰ -THC-9 COOH 30 Δ ⁰ -THC 15,000 Δ ⁰ -THC 15,000 Δ ⁰ -THC 15,000 METHYLENEDIOXYMETHAMPHETAMINE 3,4-Methylenedioxymethamphetamine (MDA) 3,4-Methylenedioxymethamphetamine (MDA) 3,000 3,4-Methylenedioxyamphetamine (MDA) 3,000 3,4-Methylenedioxyethylamphetamine (MDA) 3,000 3,4-Methylenedioxyethylamphetamine (MDA) 3,000 Codeine 300 Ethylmorphine 6,250 Hydrocodone 50,000 Hydrocodone 1,500 Hydrocodone 100,000 Norcodeine 100,000 Oxycodone 30,000 Oxycodone 100,000 Oxycodone 100,000 Oxycodone 100,000 Oxycodone 100,000		300
Cocaethylene 12,500 Ecgonine 32,000 MARIJUANA (THC) 11-nor-A ⁰ -THC-9 COOH 11-nor-A ⁰ -THC-9 COOH 30 A ⁰ -THC 15,000 AA ⁰ -THC 100,000 3,4-Methylenedioxymethamphetamine (MDA) 3,000 3,4-Methylenedioxyenthylamphetamine (MDA) 3,000 3,4-Methylenedioxyethylamphetamine (MDEA) 300 OPIATE 300 (OPI) Morphine Morphine 3,020 Codeine 300 Ethylmorphine 6,250 Hydrocodone 50,000 Hydromorphone 1,500 Evorphanol 1,500 6-Monoacetylmorphine 400 Morphine 3-β-4-glucuronide 100,000 Oxycodone 30,000 Oxymorphone 100,000 Codeine 25,000		
Ecgonine 32,000 MARIJUANA (THC) 11-nor-Δ ⁹ -THC-9 COOH 50 11-nor-Δ ⁹ -THC-9 COOH 30 3/ Δ ⁸ -THC 15,000 30 Δ ⁹ -THC 15,000 30 Δ ⁹ -THC 15,000 3/ METHYLENEDIOXYMETHAMPHETAMINE 3,4-Methylenedioxymphatamine (MDA) 5,000 J-Methylenedioxymphetamine (MDA) 3,000 3,4-Methylenedioxymphetamine (MDA) 3,000 3,4-Methylenedioxymphetamine (MDA) 3,000 3,000 3,4-Methylenedioxymphetamine (MDA) 3,000 OPIATE 300 (OPI) 0 0 0 0 Morphine 6,250 1,500 6,250 Hydrocodone 50,000 1,500 6,250 Hydrocodone 6,250 100,000 0 Norcodeine 6,250 100,000 0 Norcodeine 6,250 100,000 0 Norcodeine 100,000 0 25,000 100,000 Oxycodone 100 6-Acetylcodeine 100,000 25,000 1		
11-nor-Δ ⁹ -THC-9 COOH 50 Cannabinol 20,000 11-nor-Δ ⁹ -THC-9 COOH 30 Δ ⁹ THC 15,000 Δ ¹ -THC 15,000 METHYLENEDIOXYMETHAMPHETAMINE 3,4-Methylenedioxymethamphetamine (MDA) 3,4-Methylenedioxymphetamine (MDA) 3,000 3,4-Methylenedioxymphetamine (MDA) 3,000 3,4-Methylenedioxyemphetamine (MDA) 3,000 3,4-Methylenedioxyemphetamine (MDA) 3,000 3,4-Methylenedioxyemphetamine (MDA) 3,000 3,4-Methylenedioxyethylamphetamine (MDEA) 300 Ethylmorphine 6,250 Hydrocodone 50,000 Hydrocodone 50,000 Hydrocodone 1,500 6-Monoacetylmorphine 400 Norroophone 1,000 Norcodeine 6,250 Normorphone 100,000 Oxycodone 30,000 Oxymorphone 100,000 Oxycodone 100 Oxycodone 100,000 Codeine 25,000 Hydrocodeine 1		
11-nor-Δ ⁹ -THC-9 COOH 50 Cannabinol 20,000 11-nor-Δ ⁹ -THC-9 COOH 30 Δ ⁹ THC 15,000 Δ ¹ -THC 15,000 METHYLENEDIOXYMETHAMPHETAMINE 3,4-Methylenedioxymethamphetamine (MDA) 3,4-Methylenedioxymphetamine (MDA) 3,000 3,4-Methylenedioxymphetamine (MDA) 3,000 3,4-Methylenedioxyemphetamine (MDA) 3,000 3,4-Methylenedioxyemphetamine (MDA) 3,000 3,4-Methylenedioxyemphetamine (MDA) 3,000 3,4-Methylenedioxyethylamphetamine (MDEA) 300 Ethylmorphine 6,250 Hydrocodone 50,000 Hydrocodone 50,000 Hydrocodone 1,500 6-Monoacetylmorphine 400 Norroophone 1,000 Norcodeine 6,250 Normorphone 100,000 Oxycodone 30,000 Oxymorphone 100,000 Oxycodone 100 Oxycodone 100,000 Codeine 25,000 Hydrocodeine 1		
Cannabinol 20,000 11-nor-A ⁵ -THC-9 COOH 30 Δ ⁸ -THC 15,000 Δ ⁹ -THC 15,000 Δ ⁹ -THC 15,000 A ⁹ -THC 15,000 A ⁹ -THC 15,000 A ⁹ -THC 15,000 A-Methylenedioxymethamphetamine (MDMA) 500 I-Methamphetamine 100,000 3,4-Methylenedioxyamphetamine (MDA) 3,000 3,4-Methylenedioxyethylamphetamine (MDA) 300 Codeine 300 Codeine 300 Codeine 300 Ethylmorphine 6,250 Hydrocodone 50,000 Hydrocodone 1,500 6-Monoacetylmorphine 400 Morphine 3-β-d-glucuronide 1,000 Norcodeine 6,250 Normorphone 100,000 Oxycodone 100,000 Codeine 25,000 Oxycodone 100,000 Codeine 25,000 Dihydrocodeine 12,500 Ethylmorphine	MARIJUANA (THC)	50
11-nor Δ^8 -THC-9 COOH 30 Δ^8 -THC 15,000 Δ^8 -THC 15,000 METHYLENEDIOXYMETHAMPHETAMINE 3,4-Methylenedioxymethamphetamine (MDA) 3,4-Methylenedioxymethamphetamine (MDA) 500 I-Methamphetamine 100,000 3,4-Methylenedioxyamphetamine (MDA) 3,000 3,4-Methylenedioxyethylamphetamine (MDA) 3,000 3,4-Methylenedioxyethylamphetamine (MDEA) 3,000 3,4-Methylenedioxyethylamphetamine (MDEA) 3,000 3,4-Methylenedioxyethylamphetamine (MDEA) 3,000 Coperation 300 Coperation 300 Coperation 300 Ethylmorphine 6,250 Hydrocodone 50,000 Hydrocodone 1,500 6-Monoacetylmorphine 400 Norrodeine 6,250 Normorphone 100,000 Oxycodone 30,000 Oxycodone 100,000 Oxycodone 100,000 Oxycodone 100,000 Codeine 25,000 Dihydrocodei		
Δ ⁸ -THC 15,000 Δ ⁸ -THC 15,000 METHYLENEDIOXYMETHAMPHETAMINE 3,4-Methylenedioxymethamphetamine (MDA) 500 J.4-Methylenedioxymethamphetamine (MDA) 500 3,4-Methylenedioxyamphetamine (MDA) 3,000 3,4-Methylenedioxyamphetamine (MDA) 3,000 3,4-Methylenedioxyamphetamine (MDA) 3,000 3,4-Methylenedioxyamphetamine (MDA) 300 0 0 OPIATE 300 (OPI) 0 0 Morphine 6,250 300 Ethylmorphine 6,250 1,500 Hydrocodone 50,000 1,500 Hydromorphone 1,500 6-Monoacetylmorphine 400 Norrodeine 6,250 Normorphone 100,000 Levorphanol 1,500 6-Monoacetylmorphine 100,000 Norcodeine 6,250 Normorphone 100,000 Doxycodone 30,000 25,000 100,000 Oxycodone 100 6,250 100 6-Acetylcodeine 100,000 Codeine 25,000 100,000 6-Acetylcodeine </td <td></td> <td></td>		
Δ ⁹ -THC 15,000 METHYLENEDIOXYMETHAMPHETAMINE 3,4-Methylenedioxymethamphetamine (MDA) 500 J.4-Methylenedioxyamphetamine (MDA) 3,000 3,4-Methylenedioxyamphetamine (MDA) 3,000 3,4-Methylenedioxyamphetamine (MDA) 3,000 3,000 3,4-Methylenedioxyamphetamine (MDA) 3,000 3,4-Methylenedioxyamphetamine (MDA) 300 OPIATE 300 (OPI) Morphine Morphine 300 Codeine 300 Ethylmorphine 6,250 Hydrocodone 50,000 Hydrocodone 1,500 6-Monoacetylmorphine 400 Morphine3-β-d-glucuronide 1,000 Norcodeine 6,250 Normorphone 100,000 Oxycodone 100,000 Oxycodone 100,000 Thebaine 6,250 OXYCODONE 100,000 Codeine 125,000 Dihydrocodeine 12,500 Ethylmorphine 25,000 Hydromorphone 12,500 Hydrocodone <	11-nor-∆-THC-9 COOH	
METHYLENEDIOXYMETHAMPHETAMINE 3,4-Methylenedioxymethamphetamine (MDA) 500 I-Methamphetamine 100,000 3,4-Methylenedioxyamphetamine (MDA) 3,000 3,4-Methylenedioxyamphetamine (MDA) 3,000 3,4-Methylenedioxyamphetamine (MDA) 3,000 3,4-Methylenedioxyethylamphetamine (MDEA) 3000 OPIATE 300 (OPI)		
3.4-Methylenedioxymethamphetamine (MDMA) 500 I-Methylenedioxyamphetamine (MDA) 3,000 3.4-Methylenedioxyamphetamine (MDA) 3,000 3.4-Methylenedioxyamphetamine (MDA) 300 3.4-Methylenedioxyamphetamine (MDA) 300 OPIATE 300 (OPI) Morphine 300 Codeine 300 Ethylmorphine 6,250 Hydrocodone 50,000 Hydrocodone 50,000 Hydrocodone 1,500 6-Monoacetylmorphine 400 Morphine 6,250 Norroophone 100,000 Oxycodone 30,000 Oxycodone 100,000 Thebaine 6,250 OXYCODONE 100 Oxycodone 100,000 Hydrocodeine 12,500 Ethylmorphine 25,000 Dihydrocodeine 12,500 Hydrocodone 6,250 Morphine 12,500 Hydrocodone 6,250 Oxycodone 100,000	Δ -IHC	15,000
I-Methamphetamine 100,000 3,4-Methylenedioxyamphetamine (MDA) 3,000 3,4-Methylenedioxyethylamphetamine (MDEA) 300 3,4-Methylenedioxyethylamphetamine (MDEA) 300 OPIATE 300 (OPI)	METHYLENEDIOXYMETHAMPHETAMINE	
3,4-Methylenedioxyamphetamine (MDA) 3,000 3,4-Methylenedioxyethylamphetamine (MDEA) 300 OPIATE 300 (OPI)	3,4-Methylenedioxymethamphetamine (MDMA)	500
3,4-Methylenedioxyethylamphetamine (MDEA) 300 OPIATE 300 (OPI)		100,000
OPIATE 300 (OPI) Morphine 300 Codeine 300 Ethylmorphine 6,250 Hydrocodone 50,000 Hydrocodone 50,000 Hydrocodone 50,000 Hydrocodone 3,125 Levorphanol 1,500 6-Monoacetylmorphine 400 Morphine 3β-d-glucuronide 1,000 Norcodeine 6,250 Normorphone 100,000 Oxycodone 30,000 Oxycodone 100,000 Thebaine 6,250 OXYCODONE 00 Oxycodone 100,000 Godeine 125,000 Dihydrocodeine 12,500 Hydromorphone 12,500 Hydrocodone 6,250 Mydrocodeine 12,500 Ethylmorphine 25,000 Hydrocodeine 12,500 Levorphanol 100,000 Monoacetylmorphine 12,500 Levorphanol 100,000 Morphine 3,6-d-glucur		
Morphine 300 Codeine 300 Codeine 300 Ethylmorphine 6,250 Hydrocodone 50,000 Hydromorphone 3,125 Levorphanol 1,500 6-Monacetylmorphine 400 Morphine 3-β-d-glucuronide 1,000 Norcodeine 6,250 Normorphone 100,000 Oxycodone 30,000 Oxymorphone 100,000 Thebaine 6,250 OXYCODONE 00 Oxycodone 100 C-Acetylcodeine 100,000 Codeine 25,000 Hydrocodeine 12,500 Ethylmorphone 100,000 Codeine 12,500 Hydromorphone 12,500 Hydromorphone 12,500 Hydromorphone 100,000 Gescon 100,000 Morphine 100,000	3,4-Methylenedioxyethylamphetamine (MDEA)	300
Morphine 300 Codeine 300 Codeine 300 Ethylmorphine 6,250 Hydrocodone 50,000 Hydromorphone 3,125 Levorphanol 1,500 6-Monacetylmorphine 400 Morphine 3-β-d-glucuronide 1,000 Norcodeine 6,250 Normorphone 100,000 Oxycodone 30,000 Oxymorphone 100,000 Thebaine 6,250 OXYCODONE 00 Oxycodone 100 C-Acetylcodeine 100,000 Codeine 25,000 Hydrocodeine 12,500 Ethylmorphone 100,000 Codeine 12,500 Hydromorphone 12,500 Hydromorphone 12,500 Hydromorphone 100,000 Gescon 100,000 Morphine 100,000	OPIATE 300 (OPI)	
Codeine 300 Ethylmorphine 6,250 Hydrocodone 50,000 Hydromorphone 3,125 Levorphanol 1,500 6-Monoacetylmorphine 400 Morphine 3-β-d-glucuronide 1,000 Norcodeine 6,250 Normorphone 100,000 Oxycodone 30,000 Oxycodone 100,000 Thebaine 6,250 OXYCODONE 100 Oxycodone 100,000 Godeine 25,000 Dihydrocodeine 12,500 Ethylmorphine 25,000 Hydrocodone 6,250 Oxycodone 100,000 Godeine 12,500 Levorphanol 100,000 Hydrocodone 6,250 Hydrocodone 6,250 Hydrocodone 6,250 Hydrocodone 6,250 Hydrocodone 6,250 Hydrocodone 100,000 Hydromorphone 12,500 Levorphanol<		300
Ethylmorphine 6.250 Hydrocodone 50,000 Hydromorphone 3,125 Levorphanol 1,500 6-Monoacety/morphine 400 Morphine 3-β-d-glucuronide 1,000 Norcodeine 6,250 Normorphone 100,000 Oxycodone 30,000 Oxycodone 100,000 Thebaine 6,250 OXYCODONE 00 Oxycodone 100 Codeline 25,000 Dihydrocodeine 12,500 Hydrocodone 6,250 Migradone 12,500 Litylmorphine 25,000 Hydrocomphone 100,000 Godeine 12,500 Litylmorphine 25,000 Hydrocomphone 12,500 Levorphanol 100,000 Hydrocodeine 12,500 Levorphanol 100,000 Morphine 100,000 Morphine 100,000		
Hydrocodone 50,000 Hydromorphone 3,125 Levorphanol 1,500 6-Monoacetylmorphine 400 Morphine 3-β-d-glucuronide 1,000 Norcodeine 6,250 Normorphone 100,000 Oxycodone 30,000 Oxymorphone 100,000 Oxycodone 6,250 Nemorphone 100 Oxycodone 100 6-Acetylcodeine 100,000 Codeine 25,000 Dihydrocodeine 12,500 Hydrocodone 6,250 Hydrocodeine 12,500 Levorphanol 100,000 Gomoacetylmorphine 12,500 Hydromorphone 12,500 Morphine 100,000 Morphine 100,000		
Hydromorphone 3,125 Levorphanol 1,500 6-MonoacetyImorphine 400 Morphine 3-β-d-glucuronide 1,000 Norcodeine 6,250 Normorphone 100,000 Oxycodone 30,000 Oxymorphone 100,000 Thebaine 6,250 OXYCODONE 00 Oxycodone 100 Coxycodone 100 Coxetylcodeine 100,000 Codeine 25,000 Dihydrocodeine 12,500 EthyImorphine 25,000 Hydromorphone 12,500 EthyImorphine 25,000 Hydrocodone 6,250 Hydrocodone 6,250 Hydromorphone 12,500 Levorphanol 100,000 6-MonoacetyImorphine 100,000 Morphine 100,000 Morphine 3-β-d-glucuronide 100,000		
Levorphanol 1,500 6-Monoacety/morphine 400 Morphine 3-β-d-glucuronide 1,000 Norcodelne 6,250 Normorphone 100,000 Oxycodone 30,000 Oxycodone 100,000 Thebaine 6,250 OXYCODONE 100,000 Oxycodone 100,000 Codeline 100,000 Codeline 25,000 Dihydrocodeine 12,500 Hydrocodeine 12,500 Hydrocodeine 12,500 Levorphanol 100,000 6-Acstylcodeine 12,500 Ethylmorphine 25,000 Hydrocodene 6,250 Levorphanol 100,000 6-Monoacety/morphine 100,000 Morphine 100,000		
6-Monoacetylmorphine 400 Morphine 3-β-d-glucuronide 1,000 Norcodeine 6,250 Normorphone 100,000 Oxycodone 30,000 Oxymorphone 100,000 Oxycodone 6,250 Ormorphone 100,000 Thebaine 6,250 Oxycodone 100 6-Acetylcodeine 100,000 Codeine 25,000 Dihydrocodeine 12,500 Hydrocodone 6,250 Hydrocodeine 12,500 Hydromorphone 100,000 Monoacetylmorphine 12,500 Levorphanol 100,000 Morphine 100,000 Morphine 100,000		1.500
Morphine 3-β-d-glucuronide 1,000 Norcodeline 6,250 Normorphone 100,000 Oxycodone 30,000 Oxymorphone 100,000 Oxycodone 30,000 Oxycodone 100,000 Oxycodone 100 6-Acetylcodeine 100,000 Codeine 25,000 Dihydrocodeine 12,500 Ethylmorphine 25,000 Hydrocodone 6,250 Hydrocodone 100,000 Costerine 25,000 Dihydrocodeine 12,500 Ethylmorphine 25,000 Hydromorphone 12,500 Levorphanol 100,000 Monoacetylmorphine 100,000 Morphine 100,000 Morphine 100,000		
Norcodeine 6,250 Normorphone 100,000 Oxycodone 30,000 Oxycodone 100,000 Thebaine 6,250 OXYCODONE 0 Oxycodone 100 Oxycodone 100 Oxycodone 100 Oxycodone 100 Oxycodone 100 Coxectylcodeine 100,000 Codeine 25,000 Dihydrocodeine 12,500 Ethylmorphine 25,000 Hydrocodone 6,250 Hydromorphone 12,500 Levorphanol 100,000 6-Monoacetylmorphine 100,000 Morphine 100,000		1,000
Normorphone 100,000 Oxycodone 30,000 Oxymorphone 100,000 Thebaine 6,250 OXYCODONE 00 Oxycodone 100,000 Oxycodone 100,000 Codeine 25,000 Dihydrocodeine 12,500 Ethylmorphine 25,000 Hydrocodone 6,250 Hydrocomphone 12,500 Levorphanol 100,000 6-honoacetylmorphine 100,000 Morphine 3-β-d-glucuronide 100,000		
Oxycodone 30,000 Oxymorphone 100,000 Thebaine 6,250 OXYCODONE	Normorphone	
Oxymorphone 100,000 Thebaine 6,250 OXYCODONE 100 Oxycodone 100,000 Goxycodone 100,000 Goxectylcodeine 25,000 Dihydrocodeine 12,500 Ethylmorphine 25,000 Hydrocodone 6,250 Hydrocodone 6,250 Hydromorphone 12,500 Levorphanol 100,000 6-Monoacetylmorphine 100,000 Morphine 100,000 Morphine 3-β-d-glucuronide 100,000		
Thebaine 6,250 OXYCODONE 000000000000000000000000000000000000		100,000
Oxycodone 100 6-Acetylcodeine 100,000 Codeine 25,000 Dihydrocodeine 12,500 Ethylmorphine 25,000 Hydrocodone 6,250 Hydrocomphone 12,500 Levorphanol 100,000 6-Monoacetylmorphine 100,000 Morphine 100,000 Morphine 3-β-d-glucuronide 100,000	Thebaine	6,250
Oxycodone 100 6-Acetylcodeine 100,000 Codeine 25,000 Dihydrocodeine 12,500 Ethylmorphine 25,000 Hydrocodone 6,250 Hydrocomphone 12,500 Levorphanol 100,000 6-Monoacetylmorphine 100,000 Morphine 100,000 Morphine 3-β-d-glucuronide 100,000	OXYCODONE	
6-Acetylcodeine 100,000 Codeine 25,000 Dihydrocodeine 12,500 Ethylmorphine 25,000 Hydrocodone 6,250 Hydromorphone 12,500 Levorphanol 100,000 6-Monoacetylmorphine 100,000 Morphine 100,000 Morphine 3-β-d-glucuronide		100
Codeine 25,000 Dihydrocodeine 12,500 Ethylmorphine 25,000 Hydrocodone 6,250 Hydromorphone 12,500 Levorphanol 100,000 6-Monoacetylmorphine 100,000 Morphine 100,000 Morphine 100,000		
Dihydrocodeine 12,500 Ethylmorphine 25,000 Hydrocodone 6,250 Hydromorphone 12,500 Levorphanol 100,000 6-Monoacetylmorphine 100,000 Morphine 100,000 Morphine 3-β-d-glucuronide 100,000		
Ethylmorphine 25,000 Hydrocodone 6,250 Hydromorphone 12,500 Levorphanol 100,000 6-Monoacetylmorphine 100,000 Morphine 100,000 Morphine 3-β-d-glucuronide 100,000		
Hydrocodone 6,250 Hydromorphone 12,500 Levorphanol 100,000 6-Monoacetylmorphine 100,000 Morphine 100,000 Morphine 100,000 Morphine 100,000		
Hydromorphone 12,500 Levorphanol 100,000 6-Monoacetylmorphine 100,000 Morphine 100,000 Morphine 100,000 Morphine 100,000		
Lévorphanol 100,000 6-MonoacetyImorphine 100,000 Morphine 100,000 Morphine 3-β-d-glucuronide 100,000		
6-Monoacetylmorphine 100,000 Morphine 100,000 Morphine 3-β-d-glucuronide 100,000		
Morphine 100,000 Morphine 3-β-d-glucuronide 100,000		
Morphine 3-β-d-glucuronide 100,000		

Compound	ng/mL
Normorphone	100,000
Oxymorphone	780
Procaine	100,000
Thebaine	25,000
PHENCYCLIDINE	
Phencyclidine	25
4-Hydroxyphencyclidine	12,500
PROPOXYPHENE	
d-Propoxyphene	300
Norpropoxyphene	300
TRICYCLIC ANTIDEPRESSANTS	
Nortriptyline	1,000
Amitriptyline	1,500
Clomipramine	12,500
Cyclobenzaprine	6,250
Desipramine	200
Doxepin	2,000
Imipramine	400
Maprotiline	2,000
Nordoxepin	1,000
Perphenazine	50,000
Promazine	1,500
Promethazine	25,000
Trimipramine	3,000

Precision

A study was conducted at three physician offices for Amphetamine, Barbiturates, Benzodiazepines, Cocaine, Marijuana, Methylenedioxymethamphetamine, Opiates, Oxycodone, Phencyclidine, Propoxyphene and Tricyclics by untrained operators using three different lots of product to demonstrate the within run, between run and between operator precision. An identical panel of coded samples, containing drugs at the concentration of \pm 50% cut-off level was labeled as a blind and tested at each site. The correlation with expected results was >99% across all lots and sites (with a 95% confidence interval).

Effect of Urinary Specific Gravity

Urine samples of low, normal and high specific gravity (1.004-1.034) were spiked with drugs at \pm 50% cut-off levels and analyzed. The results demonstrate that varying ranges of urinary specific gravity do not affect the test results.

Effect of the Urinary pH

Urine samples with pH ranges from 5-9 in 1 pH unit increments were spiked with drugs at \pm 50% cut-off levels and analyzed. The results demonstrate that varying ranges of pH (5-9) do not interfere with the performance of the test.

Cross-Reactivity

A study was conducted to determine the crossreactivity of the test with compounds in either drug-free urine or Amphetamine, Barbiturates, Benzodiazepines, Cocaine, Marijuana, Methylenedioxymethamphetamine, Opiates, Oxycodone, Phencyclidine, Propoxyphene and Tricyclic positive urine. The following compounds show no cross-reactivity when tested with the **multi-CLIN™ Drug Screen Test Device** at a concentration of 100 µa/mL.

Non-Cross Reacting Compounds

Acetaminophen Acetophenetidin Acetvisalicvlic acid Albuterol Amoxapine Ampicillin I-Ascorbic acid Atronine Benzilic acid Benzoic acid Bilirubin Buprenorphine Caffeine Carisoprodol Chloramphenicol Chlorothiazide Chlorpromazine Chlorprothixene Cimetidine Clozapine I-Cotinine Deoxycorticosterone Dextromethorphan Dicyclomine Digitoxin (+)-cis-Diltiazem 4-Dimethylaminoantipyrine 5,5-Diphenylhydantoin Dopamine Droperidol EDDP EMDP I-Ephedrine I-Epinephrine Ervthromvcin Estrone-3-sulfate Ethyl-p-aminobenzoate Famprofazone Fenoprofen Fluoxetine Gentamicin d(+)Glucose Haloperidol Hydralazine Hydrocortisone p-Hydroxymethamphetamine Hydroxyzine Indomethacin Iproniazid . Isoxsuprine Ketamine Labetalol Lindane I operamide Mephentermine Methadone Methagualone Methylphenidate Metoprolol Nalidixic acid Naloxone α-Naphthaleneacetic Acid Niacinamide Nimesulide Norfluoxetine d/l-Octopamine

Acetone N-Acetylprocainamide Albumin Aminopyrine Amoxicillin Apomorphine Aspartame Baclofen Benzocaine Benzphetamine* d/l-Brompheniramine Buspirone Cannabidiol Chloralhydrate Chloroquine d/l-Chlorpheniramine Chlorpropamide Cholesterol Clonidine Cortisone Creatinine R(-)Deprenyl Diclofenac Diflunisal Diaoxin Dimenhydrinate Diphenhydramine Disopyramide Doxylamine Ecoonine methyl ester Efavirenz* Enhedrine [1R,2S](-)Ephedrine (±)Epinephrine **B-Estradiol** Ethanol (Ethyl alcohol) Etodolac Fenfluramine Fentanyl Furosemide Gentisic acid Guaiacol Glyceryl Ether Hemoalobin Hydrochlorothiazide o-Hydroxyhippuric acid p-Hydroxynorephedrine Ibuprofen Insulin I-Isoproterenol Kanamycin Ketoprofen Lidocaine Lithium Meperidine Meprobamate d-Methamphetamine Methoxyphenamine Methyprylon Metronidazole Nalorphine Naltrexone Naproxen Nifedipine Norethindrone Noscapine Orphenadrine

Oxolinic acid Oxalic acid Oxymetazoline Papaverine Pemoline Penicillin-G Pentazocine Phenelzine Pheniramine Phenothiazine Trans-2-phenylcyclopropylamine I-Phenylephrine β-Phenylethylamine Phenylpropanolamine (±) Phenylpropanolamine (d/-Norephedrine) Prednisolone Prednisone 5-8-pregnane-3g, 17g, 21-triol-20-one Procaine d/l-Propranolol Quinacrine d-Pseudoephedrine Quinine Quindine Ranitidine Riboflavin Salbutamol Salicylic acid Sodium chloride Serotonin Spironolactone Sulfamethazine Sulfamethoxazole Sulfisoxazole Sulindac Tetracycline Tetrahydrocortisone 3-acetate Tetrahydrozoline Theophylline Thiamine Thioridazine Thiothixene I-Thyroxine Tobramvcin Tolbutamide Tramadol Trazodone Trimethobenzamide Triamterene Trifluoperazine Trimethoprim Tryptamine Tyramine d/l-Tryptophan d/I-Tyrosine Uric acid Verapamil Zomepirac Zopiclone

*Parent compound only

BIBLIOGRAPHY

- Procedures for Transportation Workplace Drug and Alcohol Testing Programs, 49 CFR 40. Reprinted by the Department of Transportation, Drug and Alcohol Policy and Compliance Office, 400 7th St., SW, Washington, DC 20550, (202) 366-3784.
- Tietz NW. <u>Textbook of Clinical Chemistry</u>. W.B. Saunders Company. 1986, 1734.
- Baselt R. <u>Disposition of Toxic Drugs and Chemicals in Man</u>, 6th Ed. Biomedical Publications. 2002.
- Climko RP. Ecstacy: A Review of MDMA and MDA. Int'l J Psychiatry in Medicine. 16(4); 1986-1987, 359-372.
- Hardman J, Limbird LE (Eds). <u>Goodman & Gilman's The</u> <u>Pharmacological Basis of Therapeutics, 1 0th Ed.</u>, McGraw-Hill Publishing, 2001, 598.

Manufactured by ACON Laboratories, Inc. San Diego, CA 92121 multi-CLIN™ is a trademark of ACON Laboratories, Inc.

DN: 1150288602 Eff.Date:2005-09-02