



5.75" DOT MOTORCYCLE HEADLIGHT

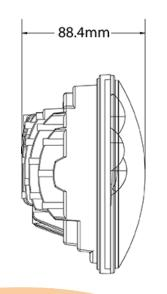


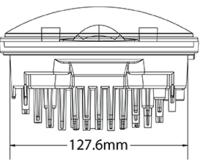


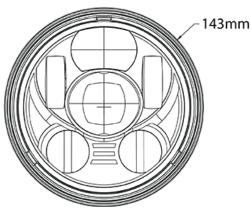
FEATURES & BENEFITS

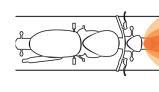
- FITS MOST POPULAR MOTORCYCLE MODELS
- HIGH BEAM 3250 LUMENS @ 3.75 AMPS
- LOW BEAM 2200 LUMENS @ 2.5 AMPS
- POLYCARBONATE LENS
- DIE-CAST ALUMINUM HOUSING
- 2 YEAR WARRANTY

	5.75" DOT MOTORCYCLE HEADLIGHT DRIVING BEAM	
BEAM		
DESCRIPTION	SILVER-OPS	BLACK-OPS
PART#	10-20207	10-20208









DRIVING