
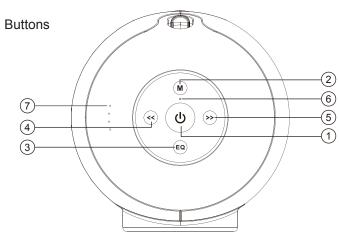
# BURLEIGH

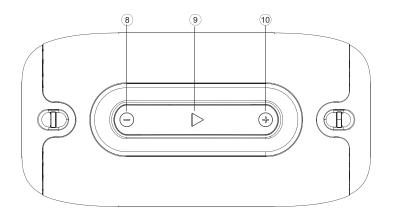


### Welcome to the BlueAnt Burleigh Powerful Bluetooth speaker

The BlueAnt Burleigh speaker is a powerful portable Bluetooth speaker designed to output great sounding and super loud audio. Featuring multiple input options and different EQ settings to match your mood, your music with sound better than ever before. To learn how to get the most out of your BlueAnt Burleigh please read through this manual.

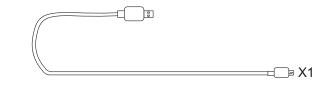


Item	Button	Function
1		Power button - short press to power on/off
2	м	Mode button - click to change modes
3	EQ	EQ Button - Click to change EQ
4	>>	Skip forward button - Click to skip
5	<<	Skip backward button - Click to skip
6	o	Indicator light
7	0 ° ° 0	Battery Indicator

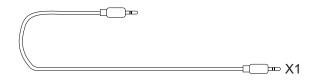


Item	Button	Function
8	0	Volume down - Single click or hold
9	$\triangleright$	Play/Pause button-Click to play/pause, Double Click for SIRI/GOOGLE.Click to answer/end, Double Click to reject call.
10	÷	Volume up - Single click or hold

USB Cable



### AUX In Cable



### Carry Strap



### Behind the port cover

Item	Button	Function
11	() ¥	MicroUSB Charge slot – please use supplied AC charger and USB cable, charge time upto 3.5 hours. The Burleigh also features an iPhone battery meter.
12	[] -	Micro SD card slot – upto 32GB card supported MP3, WMA, WAV, APE,FLAC audio formats, card sold separately
13	Ø	Aux in Jack 3.5mm – Aux in cable supplied
14	Π	Carry strap hooks for use with supplied carry strap.

### AC Charger



AU



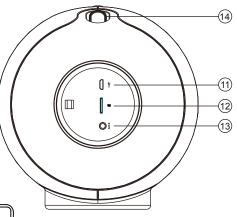


EU

UK



BODY



### Power on/off

Short press <sup>(b)</sup> button to power on/off the speaker.

The indicator light will flash blue. The speaker has a memory function and when powered will enter the same mode as prior to power off. Each time the speaker powers on it will reset to 25% volume. After 10 mins with no activity/connection the Burleigh will automatically power off to conserve battery.

### Modes

### Bluetooth Mode

### A) Pairing

Power on the speaker and enter Bluetooth mode. The light indicator will flash. On your smartphone search Bluetooth devices for the "BlueAnt Burleigh". Once connected the speaker will announce it is "connected" and the indicator light will cease flashing.

### B) Music

### C) Calls

$\triangleright$	Click to play/pause
<<	Click for previous track
>>	Click for next track
	Click to decrease volume
÷	Click to increase volume

$\triangleright$	Click to answer an incoming call
$\triangleright$	Click to end the active call
$\triangleright$	Double click to reject an incoming call

### D) SIRI/GOOGLE

	Double click to activate/cancel Siri/Google voice dialing.
--	--

### E) Disconnect

connection. The	o disconnect the current Bluetooth Burleigh will prompt "disconnected". Then devices can find and pair with the Burleigh.
-----------------	---

### Micro SD Card Mode

When you insert a Micro SD Card into the Burleigh it will switch to Micro SD card playback and announce memory card playback Please press the play button to commence playing music from the card.

Please note the Burleigh supports Micro SD cards upto 32GB, FAT32 format and MP3, WMA, WAV, APE, FLAC audio formats:

If you wish to switch modes please press the **M** button.

$\triangleright$	Click to play/pause
<<	Click for previous track
>>	Click for next track
_	Click to decrease volume
÷	Click to increase volume

### Aux in Mode

Use the 3.5mm audio cable included to connect the speaker to an audio source (PC, MP3/MP4, mobile phone). Short press the M button to enter "AUX IN" mode (the speaker will prompt "Aux in" mode). The speaker will play the music from the audio source.

	Click to mute play back
-	Click to decrease volume
÷	Click to increase volume

To change or control tracks please use your music source when in Aux in mode.

### EQ

The Burleigh features three different EQs: Standard, Bass Boost, Movies.

EQ Click to change EQ settings.

The default EQ is Standard EQ. This is for use when music is already very Bass heavy and you need to pull it back a bit. Standard EQ is the loudest option. Bass Boost EQ will enhance the level of bass. Movie EQ enables using the Burleigh as a soundbar with low latency playback and the ability to hear the dialogue and all the action without compromise.



### LEGALS

SUPPORT

**Please protect your ears.** BlueAnt devices can reach volumes above 100 decibels. Prolonged use at high volumes may affect your hearing capacity and may result in noise induced hearing loss (NIHL). Please read the enclosed safety card for information about the safe use of BlueAnt products. The Bluetooth word mark and logos are registered trademarks owned by Bluetooth SIG, Inc. and any use of such marks by BlueAnt Wireless is under license. Google Now is a trademark of Google Inc., Siri is a trademark of Apple Inc., registered in the U.S. and other countries. BlueAnt and other trademarks are trademarks of BlueAnt and other organizations and may not be used without permission. The BlueAnt logo is registered in the U.S. Patent and Trademark Office and globally with the World Intellectual Property Organization under the Madrid protocol.

SPLASHPROOFThe BlueAnt Burleigh features an IPX4 rating making it splashproof. For help and support visit: **support.blueantwireless.com** Register your Burleigh for updates**register.blueantwireless.com** By using this product you agree to the terms and conditions listed on the BlueAnt website: **www.blueantwireless.com** 

# SAFETY INFORMATION AND WARRANTY TERMS

# **Important Safety Information**

PLEASE READ THIS ENTIRE DOCUMENT CAREFULLY, BECAUSE IT CONTAINS IMPORTANT INFORMATION ABOUT THE SAFE USE OF BLUEANT DEVICES

# WARNING - PROTECT YOUR HEARING

BLUEANT DEVICES CAN REACH VOLUMES ABOVE 100 DECIBELS.

PROLONGED USE AT HIGH VOLUMES MAY AFFECT YOUR HEARING CAPACITY AND MAY RESULT IN NOISE INDUCED HEARING LOSS (NIHL). TURN OFF THE POWER TO YOUR DEVICE WHEN NOT IN USE. Please ensure that the device and any associated components such as ear gels or chargers are stored safely and that any packaging or unwanted contents are disposed of thoughtfully. Do not place the product on the floor or leave it in a place where young children could access it, or someone could trip over it.

### **Using Ear Gels**

Your BlueAnt headset will come with ear gels or foam tips that are designed to provide a secure fit in your ear while providing high quality audio.

Ear gels and tips are designed to sit comfortably in your ear and should not be forced into your ear at any time. If

you have trouble fitting the ear gel or foam please refer to the owner's manual for correct insertion and usage information.

Always make sure that the ear gel or foam is fitted securely to your device before placing it in your ear.

# WARNING

NOTE THAT NON- COMPLIANCE, MISUSE OR FORCING THE EAR GEL OR FOAM MAY CAUSE DAMAGE TO YOUR EAR CANAL OR EARDRUM, OR MAY OTHERWISE CAUSE BODILY HARM

### **Smart Practices While Driving**

Check the laws and regulations on the use of mobile devices and accessories such as your BlueAnt device in the areas where you drive. Always obey them. **DO NOT** 

### USE MOBILE DEVICES AND ACCESSORIES IN AREAS WHERE THEIR USE IS PROHIBITED. ENSURE THAT YOUR USE COMPLIES WITH ANY RESTRICTIONS.

- Your BlueAnt device lets you communicate by voice when wireless service is available and safe conditions allow. When driving a car, driving is your first responsibility.
- If you choose to use your Bluetooth device while driving, remember the following tips:
- Get to know your BlueAnt device and its features such as speed dial and redial. These features help you to place your call without taking your attention off the road.
- If you receive an incoming call at an inconvenient time, let your voice mail answer it for you.
- Let the person you are speaking to know you are driving; if necessary, suspend the call in heavy traffic or hazardous weather conditions. Rain, sleet, snow, ice, and heavy traffic can be hazardous.
- Do not take notes or look up phone numbers while driving. Remember that your primary responsibility is driving safely.

• Do not engage in stressful or emotional conversations that may be distracting.

Make people you are talking to aware you are driving and suspend conversations that can divert your attention away from the road.

- In the case of fire, traffic accidents, medical or other serious emergencies, dial the local emergency number.
- Call roadside assistance or a special non-emergency wireless assistance number when necessary.

### **Care and Handling**

Your BlueAnt Bluetooth device is a precision engineered instrument.To ensure its ongoing performance, you should look after it as you would any quality consumer electronic product, and use it in accordance with the instructions. BlueAnt recommends that you take the following precautions. Avoid leaving your device in direct sunlight, such as on the dashboard

- or console of a car or truck. Do not leave your device unattended in your vehicle.
- Do not leave your device, or use your device, in any area where the temperature may exceed 60 degrees Centigrade

(140 degrees Fahrenheit), such as inside a closed car on a hot day. Remember that on a hot day the temperature inside a closed car may be significantly higher than the outside air temperature.

- Do not leave your device, or use your device, in any area where the temperature is likely to drop below O degrees Centigrade (32 degrees Fahrenheit).
- Do not leave your device, or use your device, in any area exposed to humidity, dust, soot, other foreign objects, smoke, or steam as this may cause your device to malfunction.
- Do not use any household or industrial grade detergents or cleaners to clean your device. If your device becomes dirty or smeared, in most instances a wipe with a dry or slightly damp cloth should be sufficient to clean it.
- Do not leave your Bluetooth device plugged into a wall or carcharger for long periods after it is fully charged. BlueAnt does not recommend long periods of continued charging.
- Before charging your BlueAnt device, make sure that the AC outlet, adaptor and cable are not damaged. If you notice any abnormalities, seek advice from a qualified professional.
- If traveling internationally, ensure that your BlueAnt wall or car power adapter is approved for use in the country where you plan to use it and hat the adapter voltage is suited to the local power supply.

 Should a fault develop with your BlueAnt product, contact BlueAnt for advice on how to proceed.
Do not attempt to repair or alter any BlueAnt product yourself.

### **Approved Accessories**

The use of accessories not approved by BlueAnt, including but not limited to batteries, antennas, wall adapters, car chargers, ear gels and foam tips and convertible covers, may cause your BlueAnt device to malfunction or in the case of non-approved electrical accessories may cause the device to exceed RF energy exposure guidelines.

Use of non approved accessories will void your device's warranty. For a list of approved BlueAnt accessories, visit our website at: **www.blueantwireless.com** 

### **Electromagnetic Interference**

Nearly every electronic device is susceptible to electromagnetic interference (EMI) if inadequately shielded, electromagnetic configured for electromagnetic compatibility. Similar to a mobile phone, your BlueAnt device is a low power transmitter / receiver and is covered by regulations pertaining to such devices. Turn off your BlueAnt device in any facility where posted notices instruct you to do so. These facilities may include hospitals or health care facilities that may be using equipment that is sensitive to external RF energy.

- When instructed to do so, turn off your BlueAnt device when on board an aircraft. Any use of a mobile device must be in accordance with applicable laws, regulations and airline crew instructions.
- Some Bluetooth devices may interfere with some hearing aids. In the event of such interference, you may want to consult your hearing aid manufacturer or physician to discuss alternatives.
- If you use any other personal medical device, consult the manufacturer of your device to determine if it is adequately shielded from RF energy. Your doctor or physician may be able to assist you in obtaining this information.
- If you are in doubt about whether your BlueAnt device be safely turned on or used, please consult an authorized person in the location you want to use your BlueAnt device. If no authorized person is available or you remain uncertain, BlueAnt recommends that you turn off your Bluetooth device and any mobile phones unless they are required in an emergency situation.

### **Recycling Bluetooth Accessories**

Do not dispose of Bluetooth accessories, such as chargers or headsets, with your household waste. In some countries or regions, collection systems are set up to handle electrical and electronic waste items, and may prohibit or restrict how such items are disposed of. Check he laws and regulations for your areas to determine how to properly dispose of such items. Contact your regional authorities for more details. If collection systems are not available, please return unwanted accessories to any BlueAnt Approved Service Center for your region.

## **BlueAnt Limited Global Warranty**

This product is covered by BlueAnt's limited global warranty for one (1) year from the date of purchase by the first consumer purchaser of the Product. Please refer to **warranty.blueantwireless.com** for full terms and conditions.

### THANK YOU FOR CHOOSING A BLUEANT PRODUCT.

### AUSTRALIAN CONSUMER LAW

Our goods come with guarantees that cannot be excluded under the Australian Consumer Law. You are entitled to a replacement or refund for a major failure and compensation for any other reasonably foreseeable loss or damage. You are also entitled to have the goods repaired or replaced if goods fail to be of acceptable quality and the failure does not amount to a major failure.

For warranty and technical support please visit www.blueantwireless.com or call 1300 669 049 BlueAnt Wireless.

1-7 Weston St, Brunswick, Victoria, 3056, Australia



