WTRD REFRIGERATORS WITH DRAWERS

BEVERAGE-AIR

WTRD72AHC Six Drawer Worktop with Foamed-in Place Backsplash Hydrocarbon Series



WTRD72AHC-6-FIP

OPTIONS & ACCESSORIES

- Stainless steel back and grille
- Stainless steel interior
- □ Right or left hinged door
- Locks (solid doors only)
- Bun rack
- Wire shelf divider
- Cutting board
- □ Thermometer digital or stem type dial
- 3" Casters or 6" legs
- Low profile casters
- Remote option

 Project:

 Item:

 Location:

 Approved:

MODELS:

WTRD72AHC-6-FIP

3 Year Parts/Labor Warranty Additional 2 Year Compressor Warranty

CABINET CONSTRUCTION

- Stainless steel front, sides, and drawers (galvanized back & bottom)
- Interior liner is made of corrosion resistant aluminum
- Stainless steel worktop for added durability
- Full electronic control
- Interior thermometer is standard
- Foamed-in place backsplash
- Painted aluminum drawer handles
- Snap-in drawer gaskets
- Upper and lower pull-out drawers accommodate 6" deep pans
- Stainless steel drawer frames supported on telescoping drawer slides
- Drawer slides include locking mechanism that prevents drawer from being inadvertently pulled off cabinet
- 6" Casters, 2 with brakes standard
- Maintains product temperature between 36°F and 38°F

REFRIGERATION SYSTEM

- Refrigeration system uses R290 refrigerant to comply with all environmental concerns
- Automatic, non-electric defrost
- Epoxy coated evaporator coil

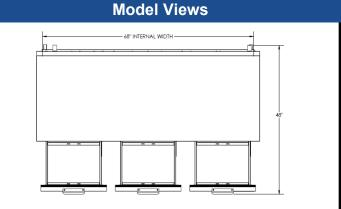


3779 Champion Blvd., Winston-Salem, NC 27105 1-888-845-9800 Fax: 1-336-245-6453 Beverage-Air.com sales@bevair.com

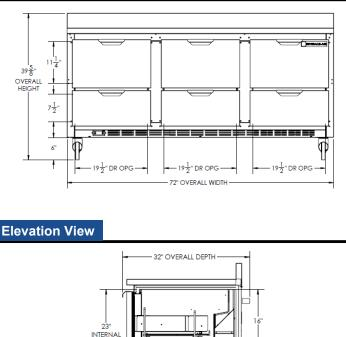


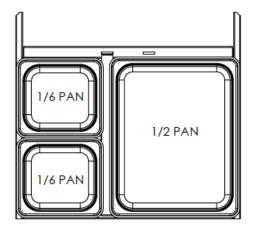
MODEL	WTRD72AHC-6-FIP
EXTERNAL DIMENSIONAL DATA	
Width Overall	72"
Depth Overall with Handle & Bumper	32"
Height Overall with 6" Casters	39 5/8"
Depth with Drawer Open 90°	48"
Drawer Opening (in)	Upper 19 1/2" x 11 1/4" Lower 19 1/2" x 7 1/2"
INTERNAL DIMENSIONAL DATA	
NET Capacity (cubic ft.)	17.88
Internal Width Overall (in)	68"
Internal Depth Overall (in)	23 1/2"
Internal Depth Useable (in)	Upper 18 1/2" Lower 15 3/8"
Internal Height Overall (in)	23"
Number of Drawers	6
ELECTRICAL DATA	
Full Load Amperes 115/60/1	3.0
REFRIGERATION DATA	
Horsepower	1/5
Capacity (BTU/Hr)*	1350
WEIGHT DATA	
Gross Weight (Crated lbs)	370 lbs
Height - Crated	43"
Width - Crated	74"
Depth - Crated	33"

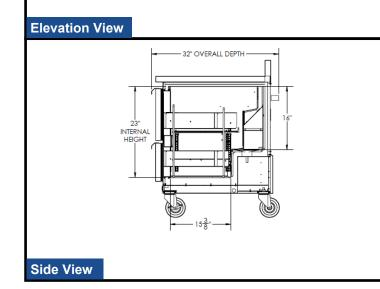
Worktop Refrigerators – With Drawers Models: WTRD72AHC-6-FIP



Plan View







ELECTRICAL CONNECTION



Units pre-wired at factory and include 8' long cord and plug set.



an Ali Group Company

