BEVERAGE-AIR

Project: AIA	
	AIA#
Item:	
Location: SIS	SIS#
Approved:	

MODELS:

WTRD72AHC-4-FIP

WTRD REFRIGERATORS WITH FOUR DRAWERS WTRD72AHC Worktop Foamed-in Place Backsplash

Hydrocarbon Series

WTRD72AHC-4-FIP

Stainless steel back and grille

Stainless steel interior

Right or left hinged door

Locks (solid doors only)

Wire shelf divider

3" Casters or 6" legs

Low profile casters

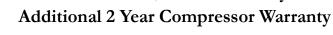
Remote option

Cutting board

Bun rack

OPTIONS & ACCESSORIES

Thermometer digital or stem type dial



3 Year Parts/Labor Warranty

CABINET CONSTRUCTION

- Stainless steel front, sides, door and drawers (galvanized back & bottom)
- Interior liner is made of corrosion resistant aluminum
- Interior thermometer is standard
- Foamed-in place backsplash
- Self-closing doors with 120° stay-open feature, on cartridge style hinges
- Magnetic gasket attached to door for positive seal
- Painted aluminum door and drawer handles
- Top and bottom drawers accommodates 6" deep pans
- Stainless drawer frames supported on telescoping drawer slides
- Drawer slides include locking mechanism that prevents drawer from being inadvertently pulled off cabinet
- 6" Casters, two (2) with brakes standard
- Two epoxy-coated steel wire shelves are standard
- Maintains product temperature between 36°F and 38°F

REFRIGERATION SYSTEM

- Refrigeration system uses R290 refrigerant to comply with all environmental concerns
- Automatic, non-electric defrost
- Epoxy coated evaporator coil

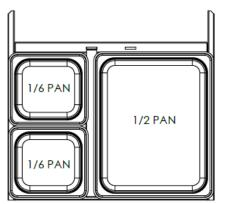


3779 Champion Blvd., Winston-Salem, NC 27105 1-888-845-9800 Fax: 1-336-245-6453 Beverage-Air.com sales@bevair.com

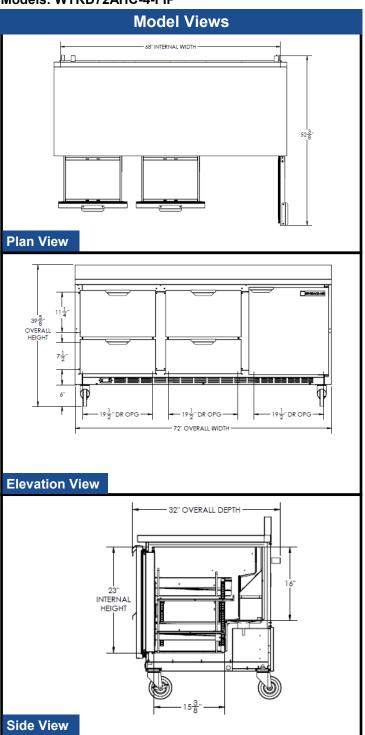


BEVERAGE-AIR

MODEL	WTRD72AHC-4-FIP
EXTERNAL DIMENSIONAL DATA	
Width Overall	72"
Depth Overall with Handle & Bumper	32"
Height Overall with 6" Casters	39 5/8"
Number of Doors	1
Depth with Door Open 90°	52 3/8"
Number of Drawers	4
Depth with Drawer Open 90°	48"
Drawer Opening (in)	Upper 19 1/2" x 11 1/4" Lower 19 1/2" x 7 1/2"
INTERNAL DIMENSIONAL DATA	
NET Capacity (cubic ft.)	17.88
Internal Width Overall (in)	68"
Internal Depth Overall (in)	23 1/2"
Internal Depth Useable (in)	Upper 18 1/2" Lower 15 3/8"
Internal Height Overall (in)	23"
Number of Shelves	2
ELECTRICAL DATA	
Full Load Amperes 115/60/1	3.0
REFRIGERATION DATA	
Horsepower	1/5
Capacity (BTU/Hr)*	1350
WEIGHT DATA	
Gross Weight (Crated lbs)	370 lbs
Height - Crated	43"
Width - Crated	74"
Depth - Crated	33"



Worktop Refrigerators – With Drawers Models: WTRD72AHC-4-FIP



ELECTRICAL CONNECTION



Units pre-wired at factory and include 8' long cord and plug set.









3779 Champion Blvd., Winston-Salem, NC 27105 1-888-845-9800 Fax: 1-336-245-6453 Beverage-Air.com sales@bevair.com