TM


ideas

THE LATEST IN BATHROOM INSPIRATION robertson design.ideas

ROBERTSON DESIGNIDEAS.CO.NZ











Italian bathroom brand Zucchetti unveiled Isy22 at Salone del Mobile.Milano 2022.

Designed by Italian designer and architect Matteo Thun and Spanish designer Antonio Rodriguez, Isy22 celebrates the 20th anniversary of the iconic Isy* taps, remaining faithful to the original inspiration that guided the form and function of the former taps, while ascribing to contemporary design through using the latest material finishes.

The Isy tap collection marked a revolution in bathroom design with simple and effective design mimicking the natural flow of water. This inspiration stays unchanged in the latest Isy22 collection, interpreted by the Matteo Thun & Partners duo to fit in with contemporary design with a renewed and original design – enhanced in size and character.

The tapware is sophisticated and balanced in size and shape. They comprise several collections, namely the single-lever mixer and the classic two handle version. Each of these collections come in varied finishes some of which are generic and some exclusive for each collection. Out of these, the Mediterranean blue finish stands out. The single lever mixer and two handle series with levers, washed in the intense and vibrant Mediterranean blue, instantly draw attention to themselves. On the other hand, the progressive mixer is washed in a combination of bold and bright colours, seeking again to grab attention.


Another addition in the Isy22 collection that differentiates it from its predecessor is the 'no touch' electronic tap. Cognizant of current times, this feature effectively meets the needs posed by todays lifestyle. A combination of minimalistic features, technologically advanced features and high-quality finishing gives Isy22 an unmistakable character that sets it apart as an iconic design for today and tomorrow.

ZUCCHETTI. KOS









For 2022 Samuel Heath launched their iconic brassware collections to include an all new kitchen tap, a myriad of control options and an antique brass finish.

With 200 years of heritage in manufacturing excellence, Samuel Heath tapware, showers, bathroom accessories and architectural hardware continue to be manufactured in their brass foundry in Birmingham, UK, using a combination of time-honoured craftsmanship and the latest in engineering technology.

The brass interiors industry has faced significant challenges during the recent pandemic, however Samuel Heath continues to work towards new innovations. Following the positive impact of their most recent One Hundred Collection and a succession of factory developments, including further investment in state of the art machinery, Samuel Heath are proud to release an exciting array of products with signature style, quality and performance.

SAMUEL HEATH

since 1820




















POP OUT TO MT WELLINGTON, AUCKLAND TO NOT ONLY
SEE CURRENT BATHROOM IDEAS AND TRENDS, BUT TO
IMMERSE YOURSELF IN OUR REFRESHED SHOWROOM WITH
A MULTITUDE OF BRAND, DESIGN AND STYLE OPTIONS, ALL
WITH THE FULL ASSISTANCE OF OUR KNOWLEDGEABLE
CONSULTANTS WHO BRING A WEALTH OF EXPERIENCE,
CREATIVE IDEAS AND TROUBLE-SHOOTING TO ANY
PROJECT. RECENT PRODUCT ADDITIONS INCLUDE THE
NEW COLOUR TAPWARE FINISHES FROM ZUCCHETTI,
BATHS BY VICTORIA + ALBERT, ELEMENTI FURNITURE,
SHOWERS BY GROHE AND MUCH MORE!











Affectionately known for it's twin barns set perpendicular to one another, the Two Barns was designed by Space Studio as a luxury retreat and located in the historic Cardrona Valley.

Nestled into the gentle slope and across from the river at the base of the valley, the barns are situated to take in the dramatic landscape and draw on the valley's rich gold mining history for inspiration. Each barn has a purpose with the living quarters featuring a double height open ceiling and dramatic central window at one end with a courtyard at the other. In contrast, the second barn is divided into two stories, with ample accommodation, bathrooms, drying room, media room and garage.

The lean-to structure which connects the two barns uses Clutha stone and schist in the entrance and is juxtaposed with wide oak floorboards, tile and board and batten wall linings throughout the space. Generous, cosy furnishings and soft lighting create a feeling of warmth and comfort in the expansive open-plan space.











EACH PUZZLE BOX BELOW PORTRAYS A BRAND COLLECTION.
CAN YOU GUESS WHAT EACH IS? ALL COLLECTIONS FEATURED ARE
CURRENTLY ON OUR ROBERTSON DESIGN IDEAS WEBSITE.

ROBERTSON DESIGNIDEAS.CO.NZ





AUCKLAND

ROBERTSON

25 Vestey Drive, Mt Wellington Ph: (09) 573 0490

Open Monday to Friday 8.30am - 5pm Closed Saturday and Sunday

KITCHEN | LUXURY Things | Collection

26 Morrow Street, Newmarket Ph: (09) 522 8375

Open 7 days 10am - 6pm




WELLINGTON

ROBERTSON

23 Marion St, Te Aro Ph: (04) 595 1165

Open Monday to Friday 8.30am - 5pm Closed Saturday and Sunday

For a bathware consultation please make an appointment by emailing sales@robertson.co.nz



CHRISTCHURCH

HOME IDEAS

37 Mandeville Street Riccarton Ph: (03) 348 2863

Open Monday to Firday 9am - 4pm Saturday and Sunday 10am - 2pm

Request our latest brochures...

Our latest IDEAS brochure is a treasure trove of innovative product and great design, while our GROHE brochure features the finest sanitaryware from the masters of design and technology. Request your FREE copy now!

sales@robertson.co.nz



PH: +64 9 573 0490 FAX: +64 9 573 0495 EMAIL: sales@robertson.co.nz