#### JAMES MCCABE

BELEAST + LONDON

# INSTRUCTION MANUAL



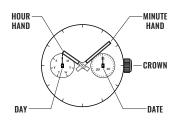
#### STURGIS CALENDAR

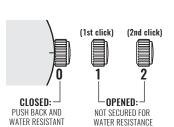
This watch is equipped with a unique multi-function calendar feature with a quick adjust date and day of week display feature.

For more details on operating this timepiece please refer to the enclosed booklet or visit :

im.mccabewatches.com

Vol.1.49 FN

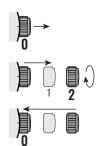






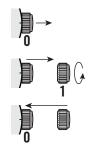
### HOW TO SET THE TIME AND DAY

- 1. Pull the crown out to position [2]-(2nd click).
- 2. Turn the crown to set Hour and Minute hands.
- 3. Rotate the crown to set the day of the week.
- 4. Push the crown back to position [0].



#### HOW TO SET THE DATE

- 1. Pull the crown out to position [1]-(1st click).
- 2. Rotate the crown to set the correct date.
- 3. Push the crown back to position [**0**].



\* Do not set the date between 10:00 P.M. and 2:00 A M

#### WATER RESISTANCE

The water resistance indicated on your timepiece serves only as a guide. Actual water resistance may vary depending on a number of important factors including temperature, water salinity, and actual use under water.

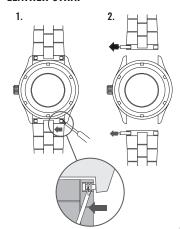
The water resistance of your timepiece may eventually be compromised over time with general wear and tear and the use of your watch under adverse conditions.

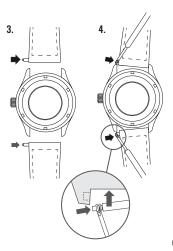
Always remember to employ the screw down crown (if available) to maintain the water resistance of your timepiece. Warranty may be voided if the screw down crown has not been properly employed.

Note that you should **NEVER** wear your watch in a jacuzzi, hot shower or steam room where steam may enter the case despite the watertight seals used to protect your watch

The steam may cause condensation inside your watch, which may affect and damage the inner workings of your watch – which would also not be covered by the warranty.

## HOW TO CHANGE THE BRACELET TO LEATHER STRAP

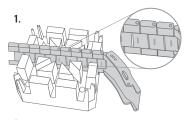






#### **HOW TO RESIZE METAL BRACELET**

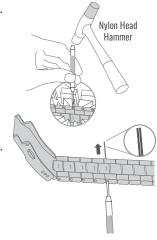
On the inside of the bracelet, you will see some small arrows engraved on removeable links.



2.



3.



5. 7. Nylon Head Hammer 6. 8. FINISH 10

