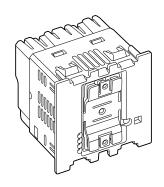
L | ∨ | N G Cat. No(s): K4411CM2

n o w

Connected dimmer 2m



1. USE

Connected switch without neutral with dimmer option, configured by default as ON/OFF.

Can be combined with one or more wireless lighting controls (dimmer mode can be activated from the Home + Control app).

For local or remote control of your lighting.

Supplied with an active power compensator (Cat. No. 0 401 49), mandatory to ensure optimum operation with commercially-available lamps. One compensator per lighting circuit is sufficient.

Easy to install in place of a standard switch in a box 40 mm deep (minimum).

Claw and/or screw fixing.

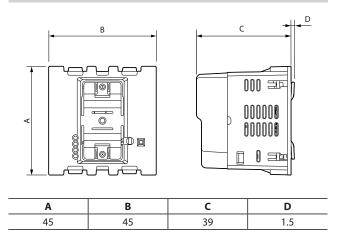
2. RANGE

Designation	Cat. Nos.	Rated Cover code
For use in conjunction with the starter pack. Connected switch without neutral with dimmer option. With LED indicator (configuration) and RESET button (hidden) used to return to factory settings.	K4411CM2	☐ KW 33M2 ■ KM33M2 ■ KG33M2

Colours code:

- □White
- Sand
- Black

3. DIMENSIONS (mm)



4. CONNECTION

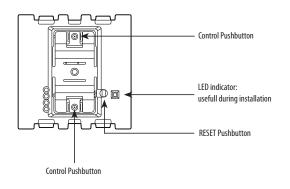
Terminal type: screw

Terminal capacity: 2 x 1.5 mm² or 2 x 2.5 mm²

Stripping length:

8 mm flat screwdriver: 3 mm

5. OPERATION



6. TECHNICAL CHARACTERISTICS

■ 6.1 Mechanical characteristics

Protection against impacts: IK 04

Protection against solid bodies/liquids: IP 20 without plate and rocker-plate

■ 6.2 Material characteristics

Mechanism casing: PC

Halogen-free

UV resistant

Self-extinguishing:

- + 850°C/30 s for insulating parts holding live parts in place.
- $+\,650^{\circ}\text{C}/30$ s for the other insulating components.

now

Connected dimmer 2m

6. TECHNICAL CHARACTERISTICS (continued)

■ 6.3 Electrical characteristics

Voltage: 100/240 V~ Power: 300 W Frequency: 50/60 Hz

Standby consumption: < 0.2 mW

		R	L			
			LED 🙀		* <u>†</u>	(**) P/L/
		:‡-	⊒ Z[⊗	⊒ Z[≱	⊒ Z[≱	□ II⊗
240 V~	Max.	300 W	(*)60 W	60 W	300 VA	300 VA
	Min.	7 W	5 W	9 W	10 VA	35 VA
100 V~	Max.	150 W	(*)30 W	30 W	150 VA	150 VA
	Min.	7 W	5 W	9 W	10 VA	35 VA

^(**) Or 10 lamps max. For comfortable lighting, we recommend using bulbs of the same type and make.

Zigbee technology 2.4 GHz to 2.4835 GHz

Power level: < 100 mW

Range: 200 m of unobstructed space 10 m between products indoors

7. CARE

Clean the surface with a cloth.

Do not use acetone, tar-removing cleaning agents or trichloroethylene.

Caution: Always test before using special cleaning products.

cleaning products, pre-impregnated wipes.

The plates must not be painted.

9. STANDARDS AND APPROVALS

Compliant with installation and manufacturing standards. See e-catalogue.

The undersigned, BTICINO, declares that the radio-electric equipment type (K4411CM2) complies with directive 2014/53/EU.

The full text of the EU declaration of conformity is available on the following website: www.bticino.it/red

Technical data sheet: F02739EN/00 Updated:

^(***)The ferromagnetic transformers must be charged to more than 60% of their power. When calculating the permissible power, the ferromagnetic transformer efficiency must be taken into account. A load must be connected before programming and using the product.