


# COMMERCIAL AND DOMESTIC DRAINAGE PRODUCT RANGE



















# STAINLESS STEEL DRAINAGE



Bespoke stainless steel grates & channels, made to your specifications. We understand that no two jobs are the same, so ordering directly from the manufacturer enables you to get the exact widths, depths and lengths required for your specific project.

Our made to measure stainless steel drains are offered in standard widths of 100mm and 75mm, plus the option to customise the width to your specification. Being the most common sizes, we have these channels pre-folded in stock to get them to you faster and at the most affordable price. This gives you the freedom of a custom length, outlet size and position without a custom order lead time.



PRODUCT CODE: G2GWW75 | G2GWW100

#### **WEDGE WIRE GRATE & CHANNEL**

Width: 75mm, 100mm

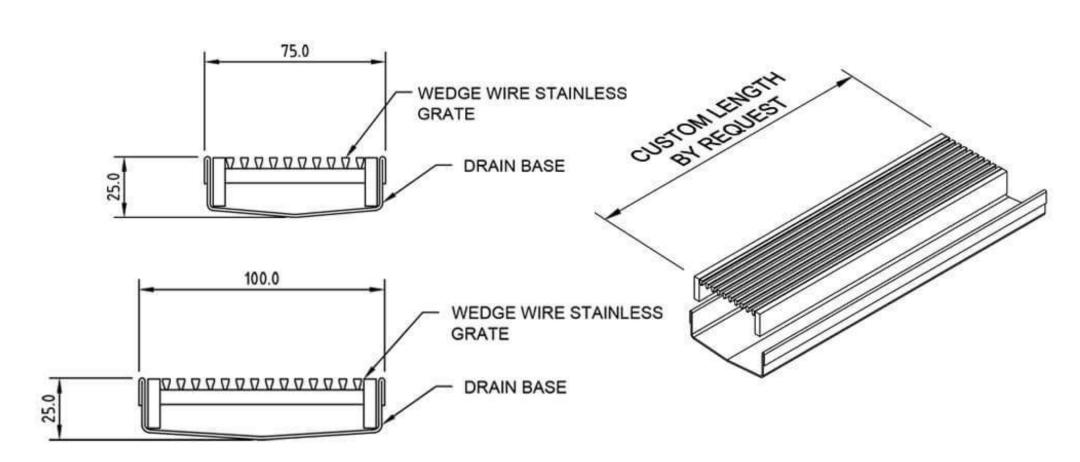
Depth: 25mm

Length: Custom

Outlet Sizes: 38mm, 44mm, 51mm, 63mm,

76mm, 85mm

Outlet Position: Custom





PRODUCT CODE: G2GTI75 | G2GTI100

#### **TILE INSERT CHANNEL**

Width: 75mm, 100mm

Depth: 25mm (35mm available in

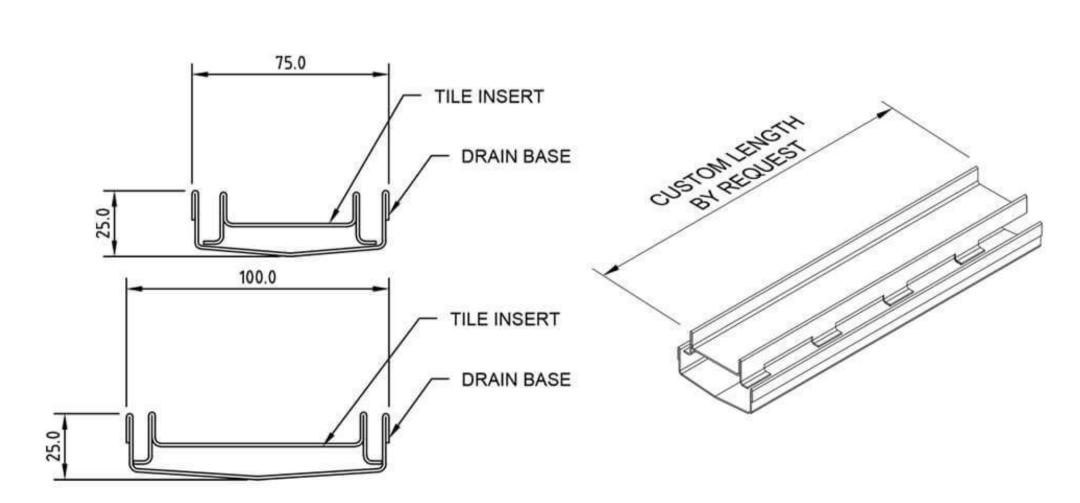
100mm width)


Length: Custom

Outlet Sizes: 38mm, 44mm, 51mm, 63mm,

76mm, 85mm

Outlet Position: Custom





PRODUCT CODE: G2GFP75 | G2GFP100

#### **FLOW PATTERN GRATE & CHANNEL**

Width: 75mm, 100mm

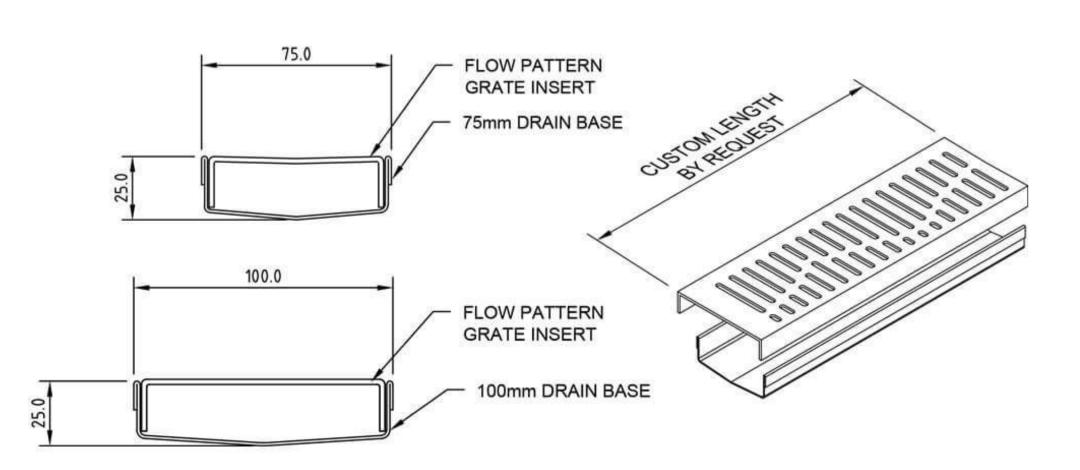
Depth: 25mm

Length: Custom

Outlet Sizes: 38mm, 44mm, 51mm, 63mm, 76mm,

85mm

Outlet Position: Custom





PRODUCT CODE: G2GBP75 | G2GBP100

# **BRICK PATTERN GRATE & CHANNEL**

Width: 75mm, 100mm

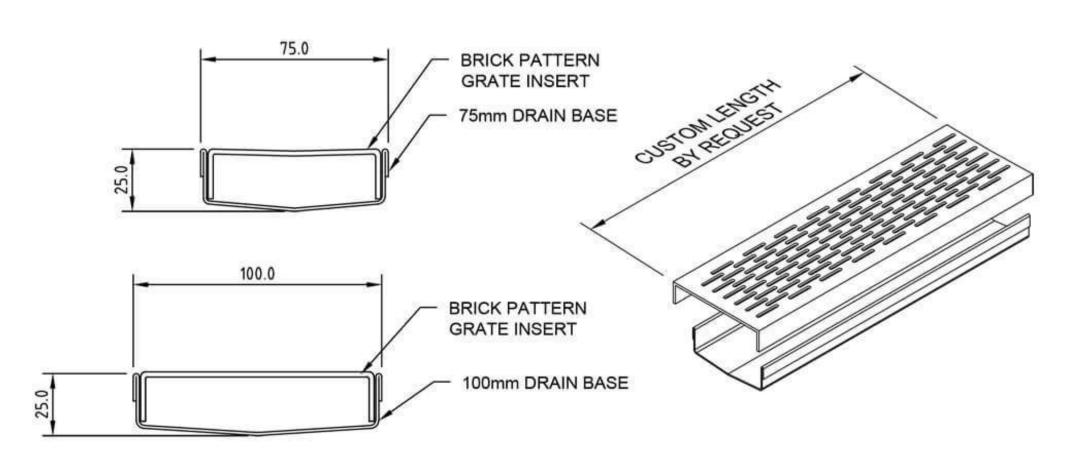
Depth: 25mm

Length: Custom

Outlet Sizes: 38mm, 44mm, 51mm, 63mm,

76mm, 85mm

Outlet Position: Custom





#### **TILE INSERT DRAIN & ADJUSTABLE SPIGOT**

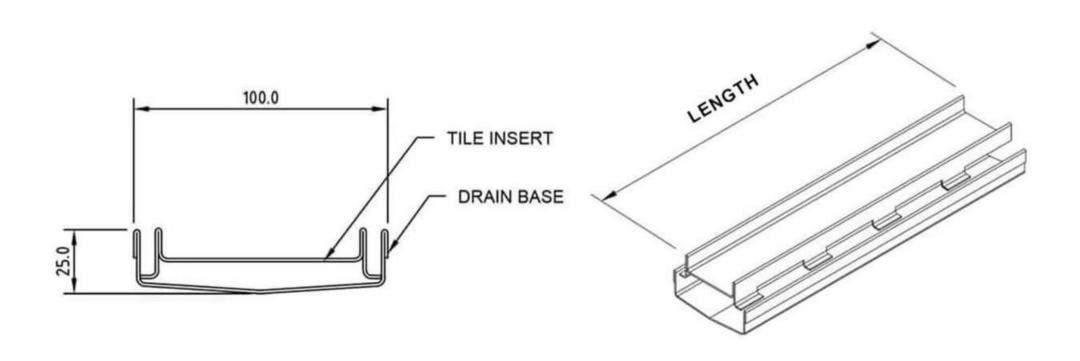
Width: 100mm

Depth: 25mm

Length: 900mm, 1000mm, 1200mm

Outlet Sizes: 44mm, 51mm, 63mm, 76mm,

85mm





# **CHANNEL DRAIN SPIGOTS**

Width: 100mm

Depth: 25mm

Outlet Sizes: 44mm, 51mm, 63mm, 76mm,

85mm

# THE PREMIUM COLLECTION



Introducing the Premium Collection. The gold standard in luxury linear drainage that's custom made to be the perfect fit for your project. Clean, modern lines with a selection of deluxe finishes, to coordinate with your fixtures and fittings for a truly impressive result.

The natural brass grate and channel drains are strong, durable and beautiful. The ultimate in luxury. If an ultra modern look is more your style, you can't go past the matte black drainage collection. A subtle and timeless statement piece. Or for a stunning shine, our polished bathroom drainage. The look or chrome with the strength and durability of stainless steel.



PRODUCT CODE: G2GWW100NB

#### **BRASS WEDGE WIRE GRATE & CHANNEL**

Width: 100mm

Depth: 25mm

Length: Custom

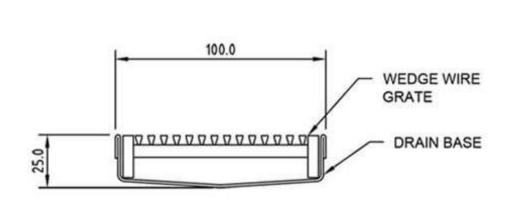
Outlet Sizes: 38mm, 44mm, 51mm, 63mm,


76mm, 85mm

Outlet Position: Custom

Material: Stainless steel electroplated in

natural brass







PRODUCT CODE: G2GTI100NB

#### **BRASS TILE INSERT CHANNEL**

Width: 100mm

Depth: 25mm (extra deep 35mm also

available)

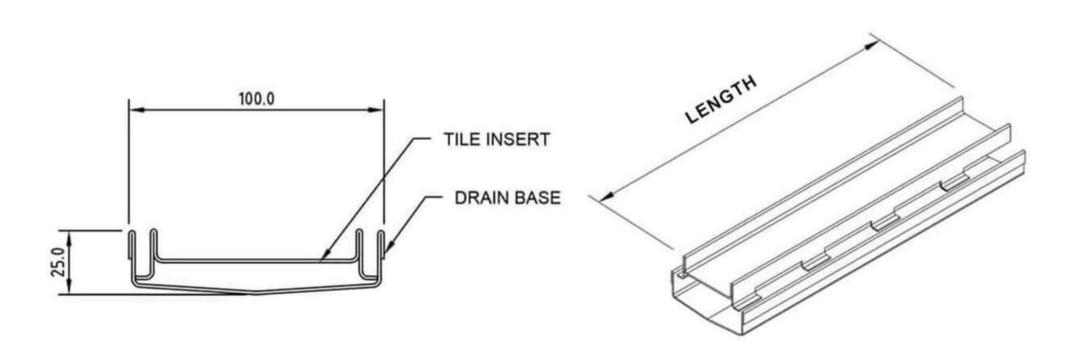
Length: Custom

Outlet Sizes: 38mm, 44mm, 51mm, 63mm,

76mm, 85mm

Outlet Position: Custom

Material: Natural brass





PRODUCT CODE: G2GBP100NB

#### **BRASS BRICK PATTERN GRATE & CHANNEL**

Width: 100mm

Depth: 25mm

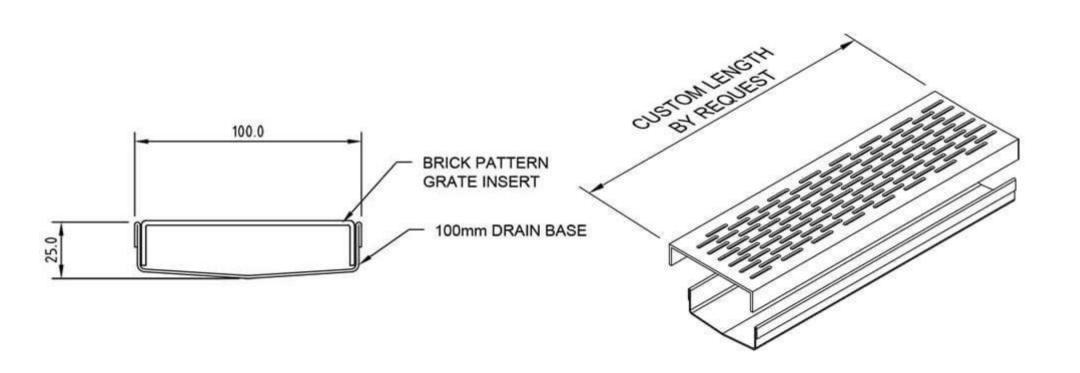
Length: Custom

Outlet Sizes: 38mm, 44mm, 51mm, 63mm,

76mm, 85mm

Outlet Position: Custom

Material: Natural brass





PRODUCT CODE: G2GFP100NB

#### **BRASS FLOW PATTERN GRATE & CHANNEL**

Width: 100mm

Depth: 25mm

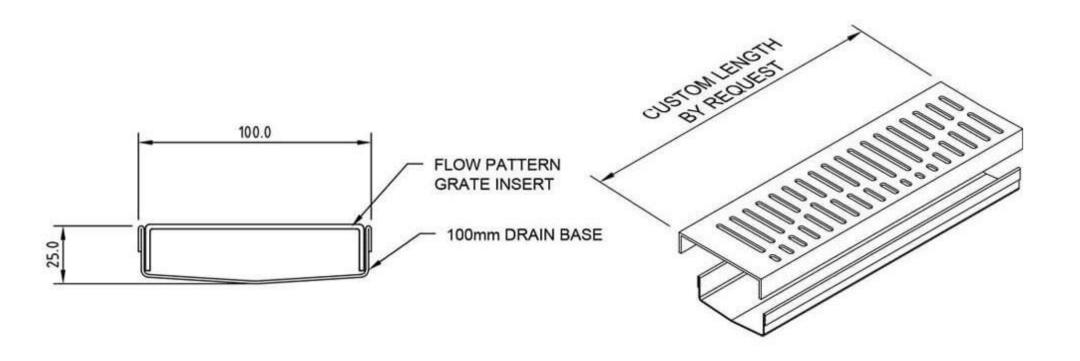
Length: Custom


Outlet Sizes: 38mm, 44mm, 51mm, 63mm,

76mm, 85mm

Outlet Position: Custom

Material: Natural brass





PRODUCT CODE: G2GWW75MB | G2GWW100MB

#### MATTE BLACK WEDGE WIRE GRATE & CHANNEL

Width: 75mm, 100mm

Depth: 25mm

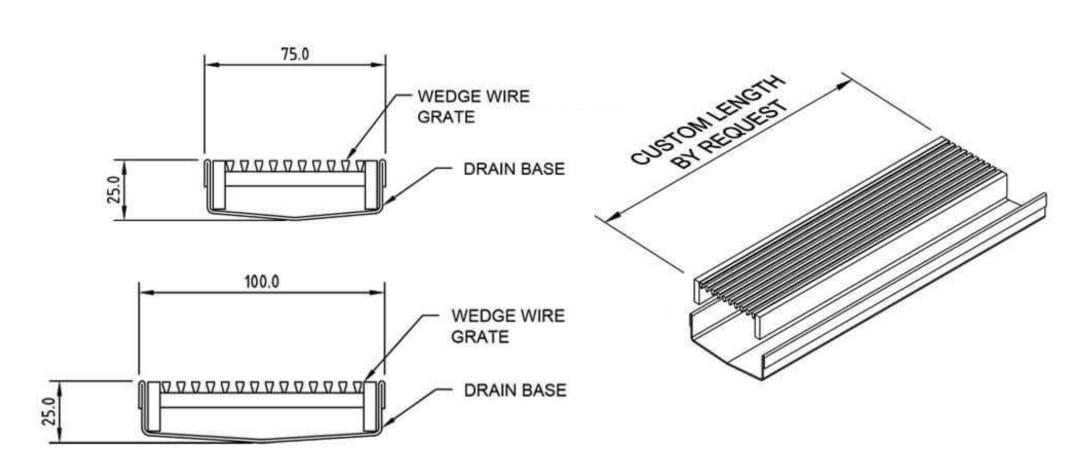
Length: Custom

Outlet Sizes: 38mm, 44mm, 51mm, 63mm,

76mm, 85mm

Outlet Position: Custom

Material: Stainless steel with black





PRODUCT CODE: G2GTI75MB | G2GTI100MB

#### MATTE BLACK TILE INSERT CHANNEL

Width: 75mm, 100mm

Depth: 25mm

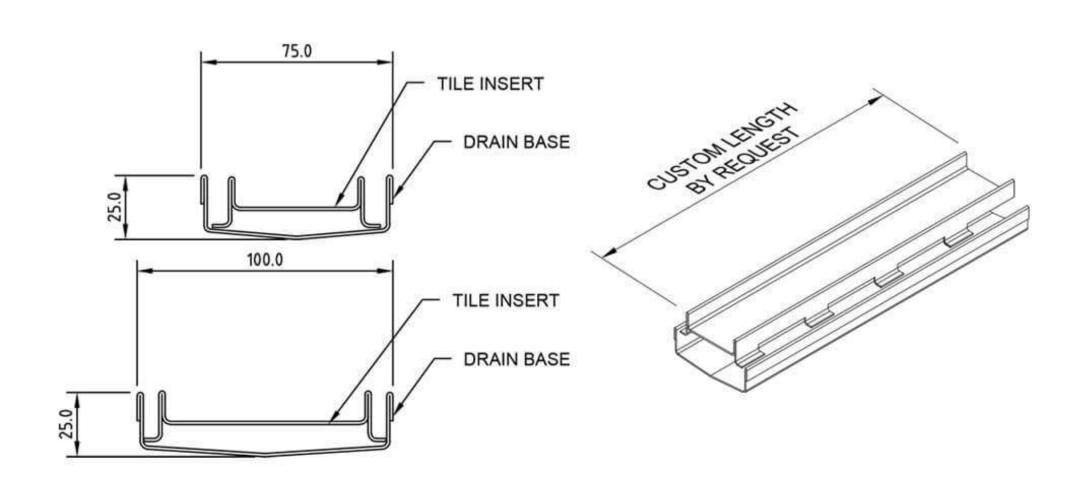
Length: Custom


Outlet Sizes: 38mm, 44mm, 51mm, 63mm,

76mm, 85mm

Outlet Position: Custom

Material: Stainless steel with black





PRODUCT CODE: G2GBP100MB

# **MATTE BLACK BRICK PATTERN GRATE & CHANNEL**

Width: 100mm

Depth: 25mm

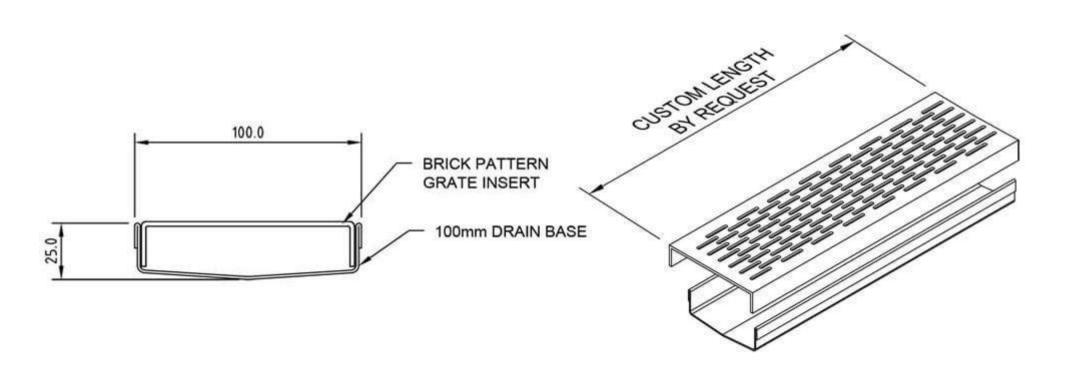
Length: Custom


Outlet Sizes: 38mm, 44mm, 51mm, 63mm,

76mm, 85mm

Outlet Position: Custom

Material: Stainless steel with black





PRODUCT CODE: G2GFP100MB

#### **MATTE BLACK FLOW PATTERN GRATE & CHANNEL**

Width: 100mm

Depth: 25mm

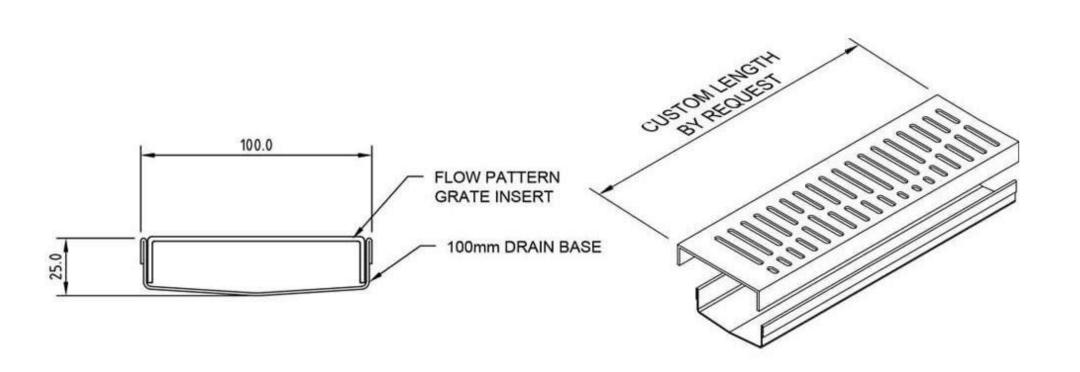
Length: Custom

Outlet Sizes: 38mm, 44mm, 51mm, 63mm,

76mm, 85mm

Outlet Position: Custom

Material: Stainless steel with black





PRODUCT CODE: G2GWW75GM | G2GWW100GM

#### **GUNMETAL WEDGE WIRE GRATE & CHANNEL**

Width: 75mm, 100mm

Depth: 25mm

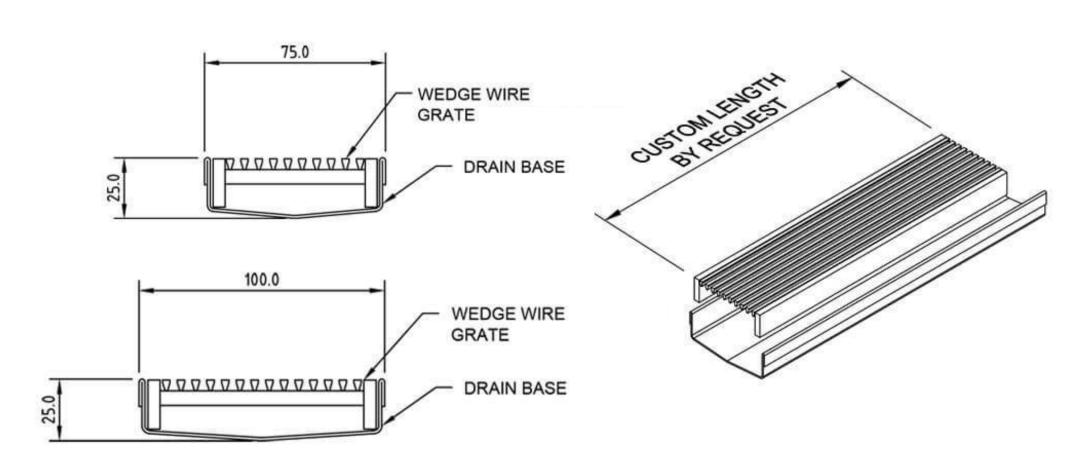
Length: Custom

Outlet Sizes: 38mm, 44mm, 51mm, 63mm,

76mm, 85mm

Outlet Position: Custom

Material: Stainless steel with grey





PRODUCT CODE: G2GTI75GM | G2GTI100GM

#### **GUNMETAL TILE INSERT CHANNEL**

Width: 75mm, 100mm

Depth: 25mm

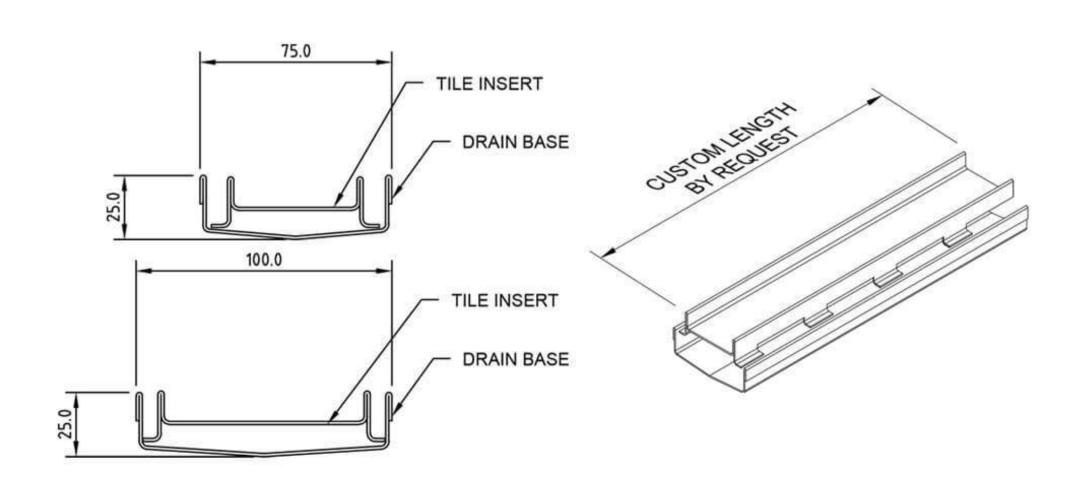
Length: Custom


Outlet Sizes: 38mm, 44mm, 51mm, 63mm,

76mm, 85mm

Outlet Position: Custom

Material: Stainless steel with grey





PRODUCT CODE: G2GFP75GM | G2GFP100GM

#### **GUNMETAL FLOW PATTERN GRATE & CHANNEL**

Width: 75mm, 100mm

Depth: 25mm

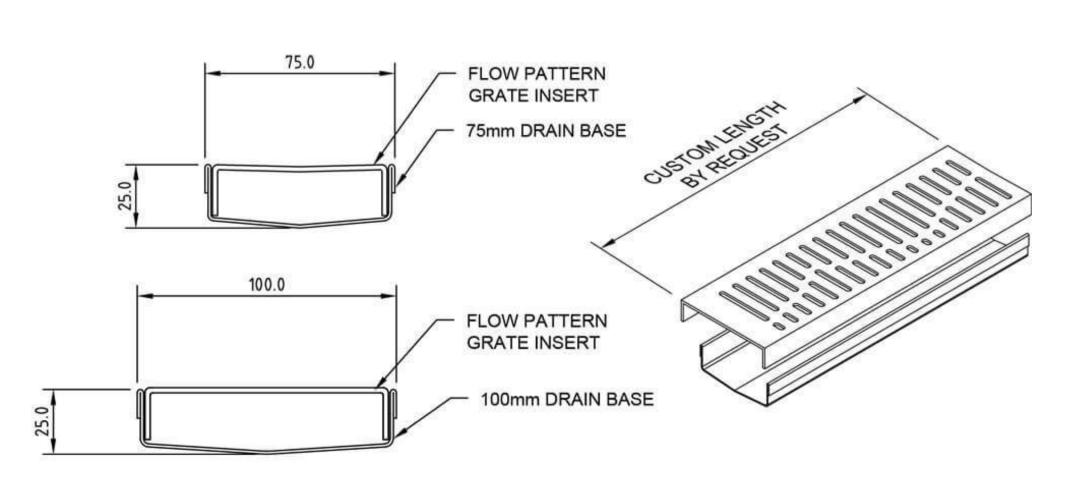
Length: Custom


Outlet Sizes: 38mm, 44mm, 51mm, 63mm,

76mm, 85mm

Outlet Position: Custom

Material: Stainless steel with grey





PRODUCT CODE: G2GBP75GM | G2GBP100GM

#### **GUNMETAL BRICK PATTERN GRATE & CHANNEL**

Width: 75mm, 100mm

Depth: 25mm

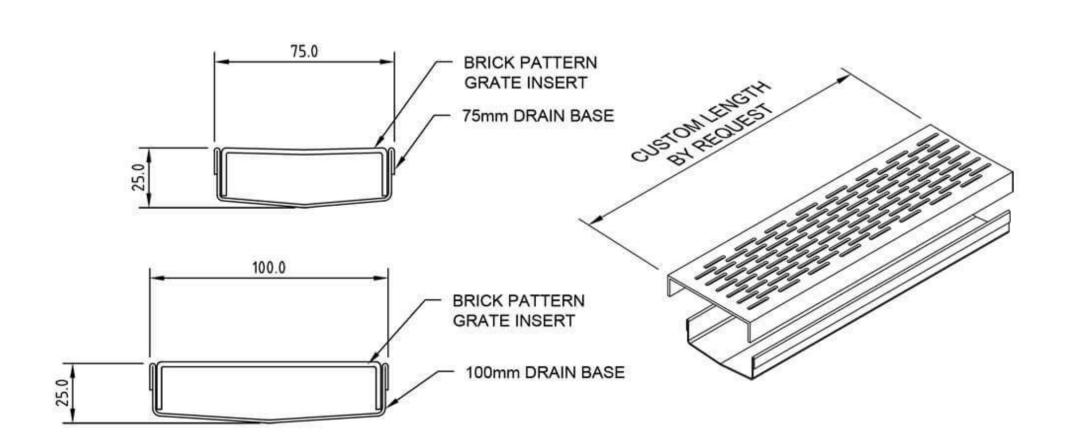
Length: Custom

Outlet Sizes: 38mm, 44mm, 51mm, 63mm,

76mm, 85mm

Outlet Position: Custom

Material: Stainless steel with grey





PRODUCT CODE: G2GWW75BG | G2GWW100BG

#### **GOLD WEDGE WIRE GRATE & CHANNEL**

Width: 75mm, 100mm

Depth: 25mm

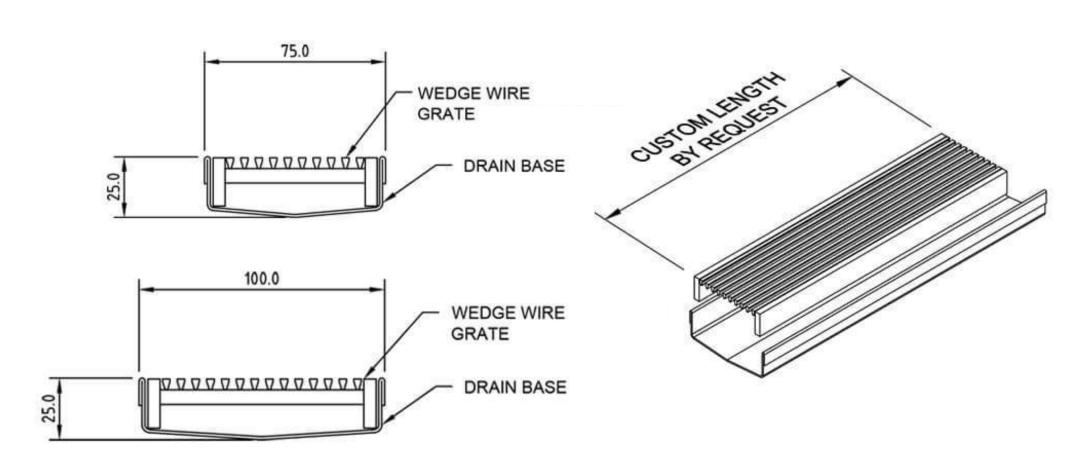
Length: Custom

Outlet Sizes: 38mm, 44mm, 51mm, 63mm,

76mm, 85mm

Outlet Position: Custom

Material: Stainless steel with gold





PRODUCT CODE: G2GTI75BG | G2GTI100BG

#### **GOLD TILE INSERT CHANNEL**

Width: 75mm, 100mm

Depth: 25mm


Length: Custom

Outlet Sizes: 44mm, 51mm, 63mm, 76mm,

85mm

Outlet Position: Custom

Material: Stainless steel with gold





PRODUCT CODE: G2GBP75BG | G2GBP100BG

#### **GOLD BRICK PATTERN GRATE & CHANNEL**

Width: 75mm, 100mm

Depth: 25mm

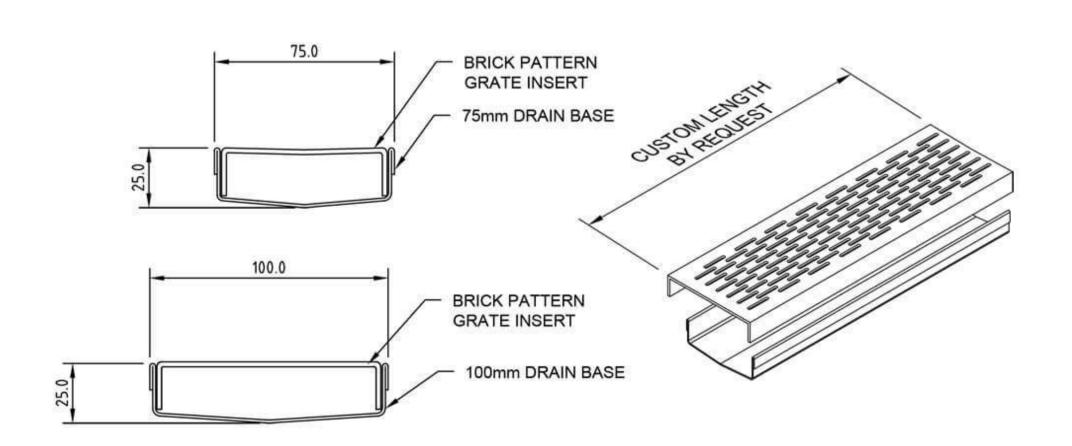
Length: Custom


Outlet Sizes: 38mm, 44mm, 51mm, 63mm,

76mm, 85mm

Outlet Position: Custom

Material: Stainless steel with gold





PRODUCT CODE: G2GBP75BG | G2GBP100BG

#### **GOLD FLOW PATTERN GRATE & CHANNEL**

Width: 75mm, 100mm

Depth: 25mm

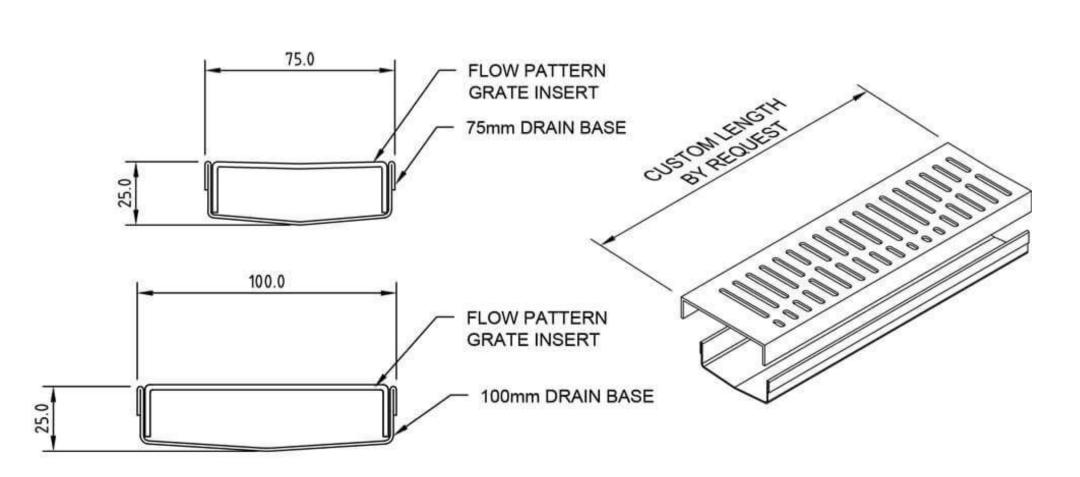
Length: Custom


Outlet Sizes: 38mm, 44mm, 51mm, 63mm,

76mm, 85mm

Outlet Position: Custom

Material: Stainless steel with gold





PRODUCT CODE: G2GWW75W | G2GWW100W

#### WHITE WEDGE WIRE GRATE & CHANNEL

Width: 75mm, 100mm

Depth: 25mm


Length: Custom

Outlet Sizes: 38mm, 44mm, 51mm, 63mm,

76mm, 85mm

Outlet Position: Custom

Material: Stainless steel with white





PRODUCT CODE: G2GTI75W | G2GTI100W

#### WHITE TILE INSERT CHANNEL

Width: 75mm, 100mm

Depth: 25mm


Length: Custom


Outlet Sizes: 38mm, 44mm, 51mm, 63mm,

76mm, 85mm

Outlet Position: Custom

Material: Stainless steel with white





PRODUCT CODE: G2GBP75W | G2GBP100W

#### WHITE BRICK PATTERN GRATE & CHANNEL

Width: 75mm, 100mm

Depth: 25mm

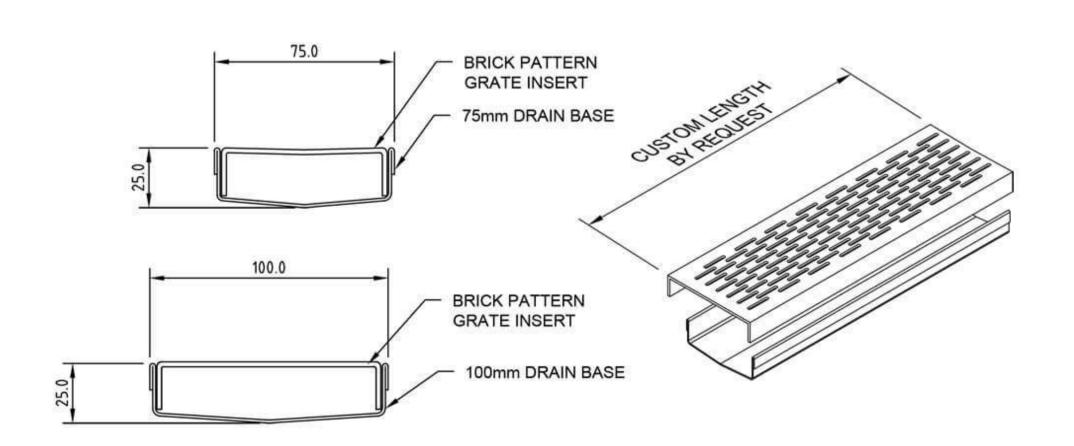
Length: Custom


Outlet Sizes: 38mm, 44mm, 51mm, 63mm,

76mm, 85mm

Outlet Position: Custom

Material: Stainless steel with white





PRODUCT CODE: G2GFP75W | G2GFP100W

#### WHITE FLOW PATTERN GRATE & CHANNEL

Width: 75mm, 100mm

Depth: 25mm

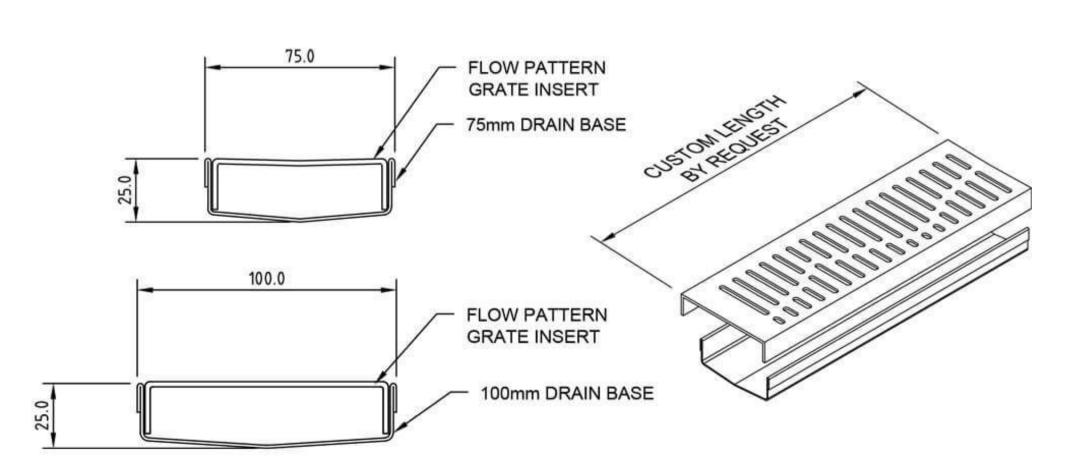
Length: Custom

Outlet Sizes: 38mm, 44mm, 51mm, 63mm,


76mm, 85mm

Outlet Position: Custom

Material: Stainless steel with white



# POINT DRAIN FLOOR WASTE



Looking for a reliable and efficient way to manage wastewater in your commercial or residential space? Consider a point drain floor waste. These innovative systems are designed to efficiently remove water and prevent buildup, helping to keep your space clean and dry.

With a range of sizes and materials available, you can choose the perfect point drain floor waste for your needs. Browse our selection today and discover the benefits of this essential drainage solution.



PRODUCT CODE: DIANA-110

# **DIANA SMART TILE POINT DRAIN**

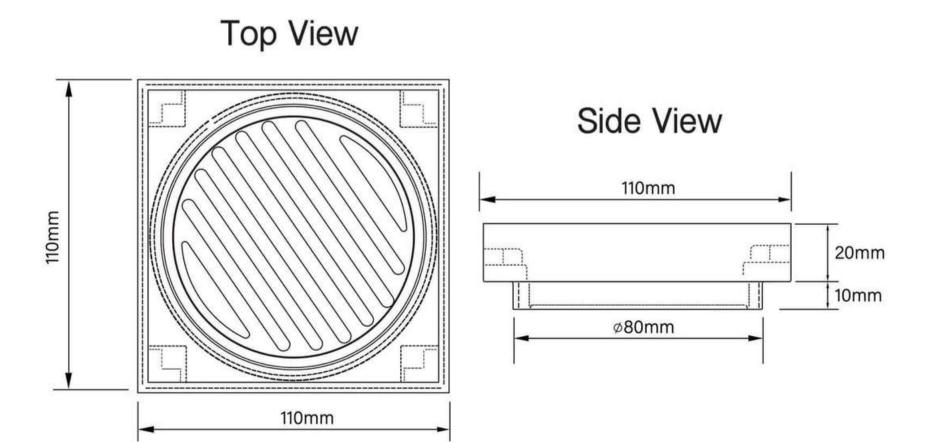
Size: 110mm

Depth: 25mm

Outlet Size: 80mm

Material: 316 grade stainless steel

Brand: Sedek





PRODUCT CODE: MILA-110

# **MILA POINT DRAIN**

Size: 110mm

Depth: 8mm

Outlet Size: 90mm

Material: 316 grade stainless steel (colours

electroplated)

Colours:

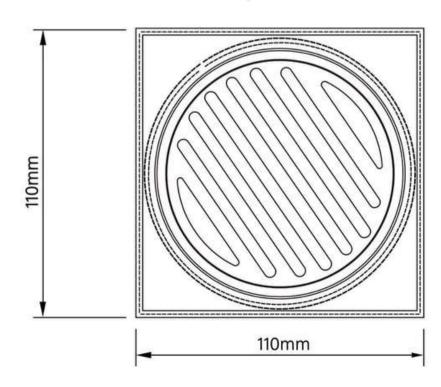




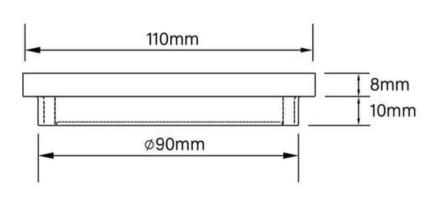


Brand: Sedek

# Top View



# Side View





PRODUCT CODE: KANO-120-316-90

# **KANO SMART TILE POINT DRAIN**

Size: 120mm

Depth: 20mm

Outlet Size: 90mm

Material: 316 grade stainless steel (colours

electroplated)

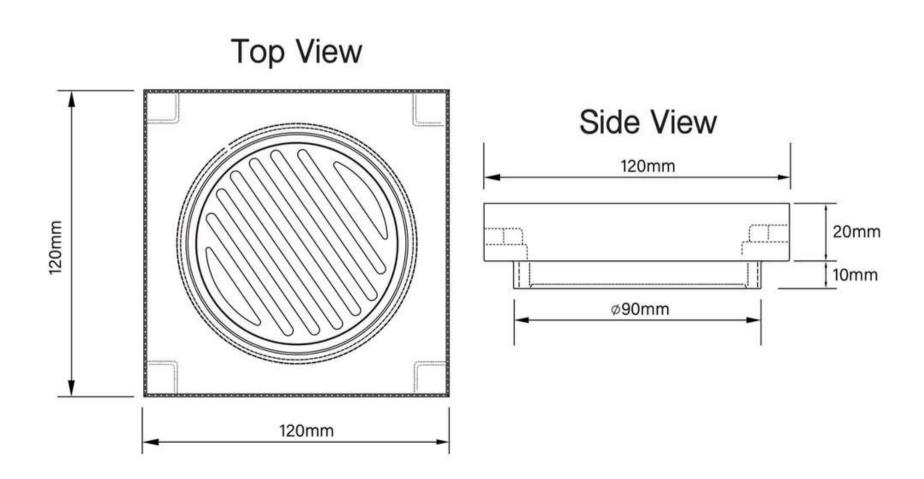
Colours:







Brand: Sedek





PRODUCT CODE: G2G-NB | G2G-AB | G2G-BOB | G2G-COB

# **SMART TILE POINT DRAIN**

Size: 115mm

Depth: 23mm (25mm in chrome)

Outlet Size: 90mm

Material: Solid brass with electrostatic

coating.

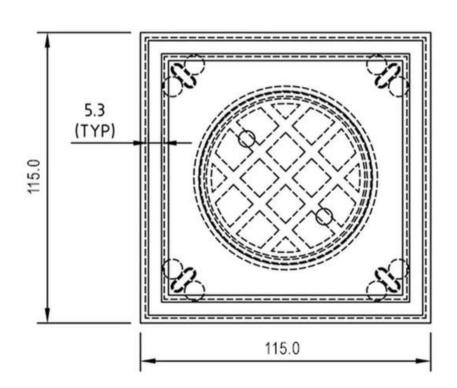
Colours:

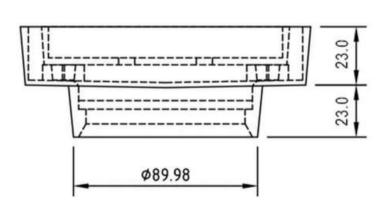














PRODUCT CODE: G2G-BS | G2G-ANCIENTS | G2G-CS | G2G-SNS | G2G-RG

# **SLIMLINE BRASS POINT DRAIN**

Size: 100mm

Depth: 9mm


Outlet Size: 80mm

Material: Brass base with electroplated

finish

Colours:

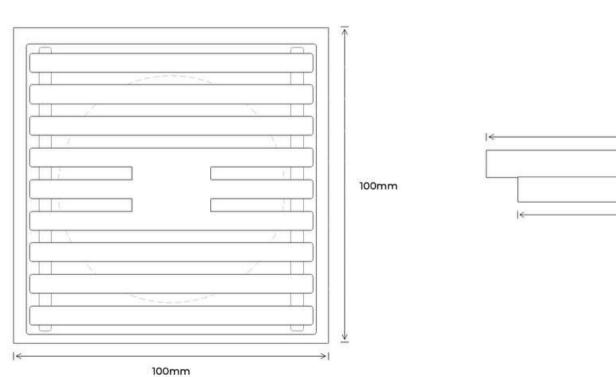

















PRODUCT CODE: G2G-COC | G2G-COB | G2G-COS | G2G-CON

# **SLIMLINE CLEAR OUT POINT DRAIN**

Size: 110mm

Depth: 17mm

Outlet Size: 95mm

Material: Solid brass with electrostatic coating

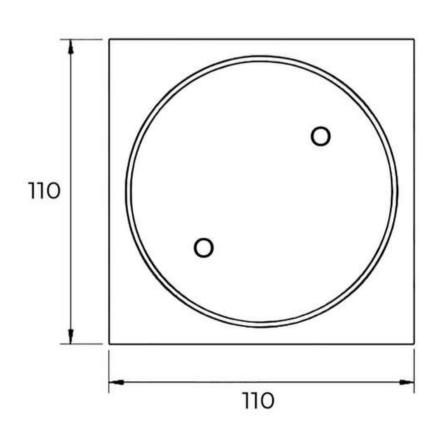
Colours:















PRODUCT CODE: G2GPV-1G | G2GPV-1B | G2GPV-1W

## **UPVC SMART TILE POINT DRAIN**

Size: 117mm

Depth: 21mm

Outlet Size: 70mm, 90mm

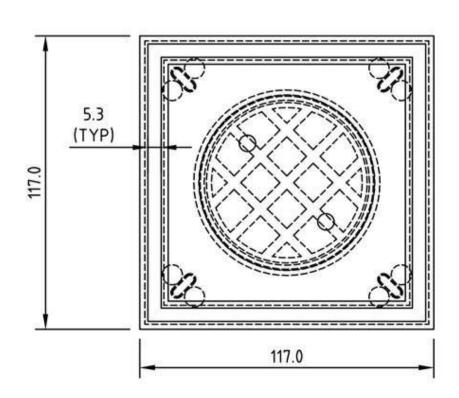
Material: UPVC

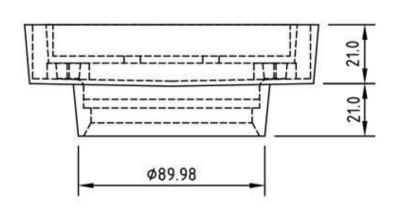
Colours:













PRODUCT CODE: G2G5B | GG2-7G

### **UPVC SLIMLINE WEDGE WIRE POINT DRAIN**

Size: 117mm

Depth: 11mm

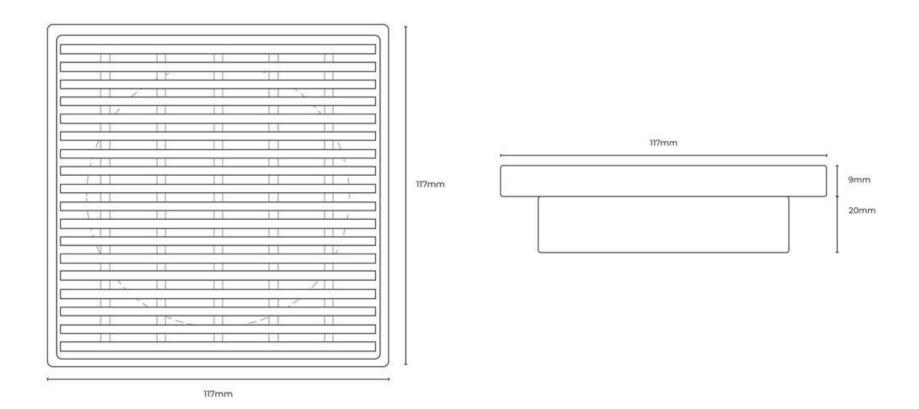
Outlet Size: 90mm

Material: UPVC Base with Stainless Steel

Grate

Colours: Grey or Black Base. Stainless

Steel Grate.





PRODUCT CODE: G2G-6B

### **UPVC BLACK SLIMLINE WEDGE WIRE POINT DRAIN**

Size: 117mm

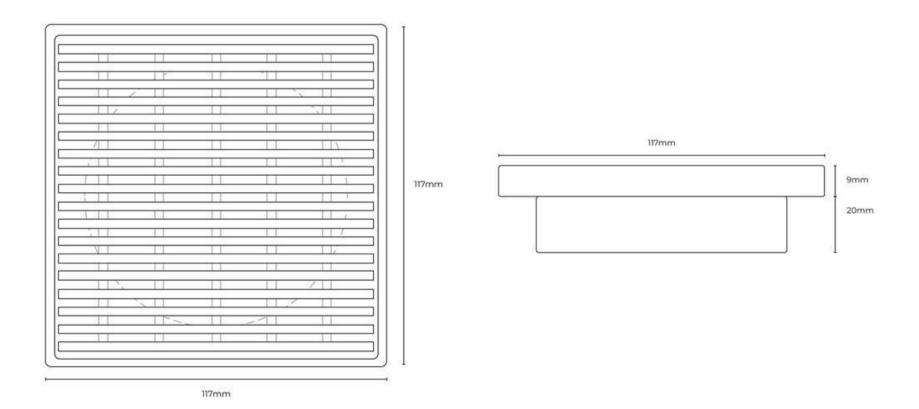
Depth: 11mm

Outlet Size: 90mm

Material: UPVC Base with Stainless Steel

Grate (grate has black

electrostatic coating)





PRODUCT CODE: G2G-11W

# **UPVC WHITE SLIMLINE WEDGE WIRE POINT DRAIN**

Size: 117mm

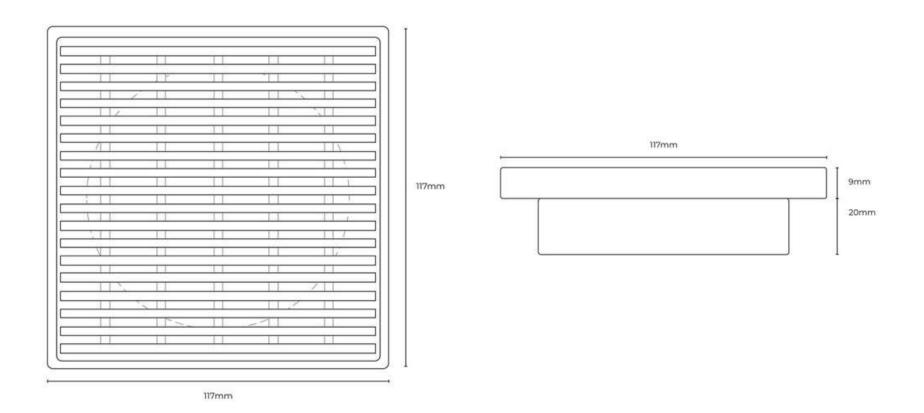
Depth: 11mm

Outlet Size: 90mm

Material: UPVC Base with Stainless Steel

Grate (grate has white

electrostatic coating)



# ALUMINIUM DRAINAGE



If you're looking for a drain that is both stylish and functional, then look no further than our Innovation Series. Made from high quality aluminium, our drains are built to last and will look great in any bathroom.

Available in a choice of slotted grate or tile insert strip drain. With a choice of three anodised colours - brushed silver, brushed black and brushed gold. Each strip drain comes with an outlet and a pair of end caps for you to complete installation.



PRODUCT CODE: MS-14GRT-S | MS-21GRT-S | MS-26GRT-S

### **BRUSHED SILVER SLOTTED GRATE DRAIN**

Width: 100mm

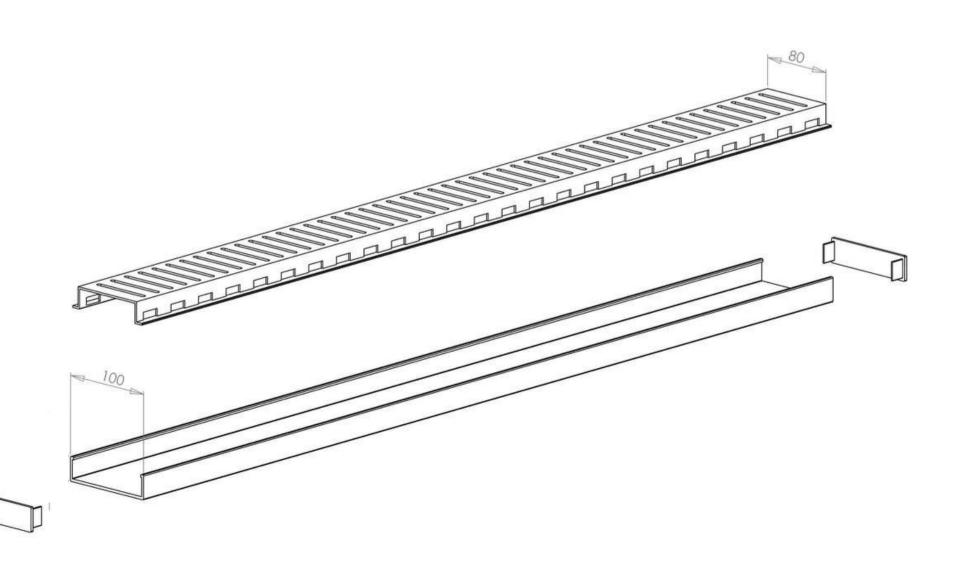
Depth: 14mm, 21mm, 26mm

Length: Custom

Outlet Sizes: 50mm, 80mm

Material: Anodised aluminium

Contents: Grate, channel, outlet and end





PRODUCT CODE: MS-14GRTS-B | MS-21GRT-B | MS-26GRT-B

### **BRUSHED BLACK SLOTTED GRATE DRAIN**

Width: 100mm

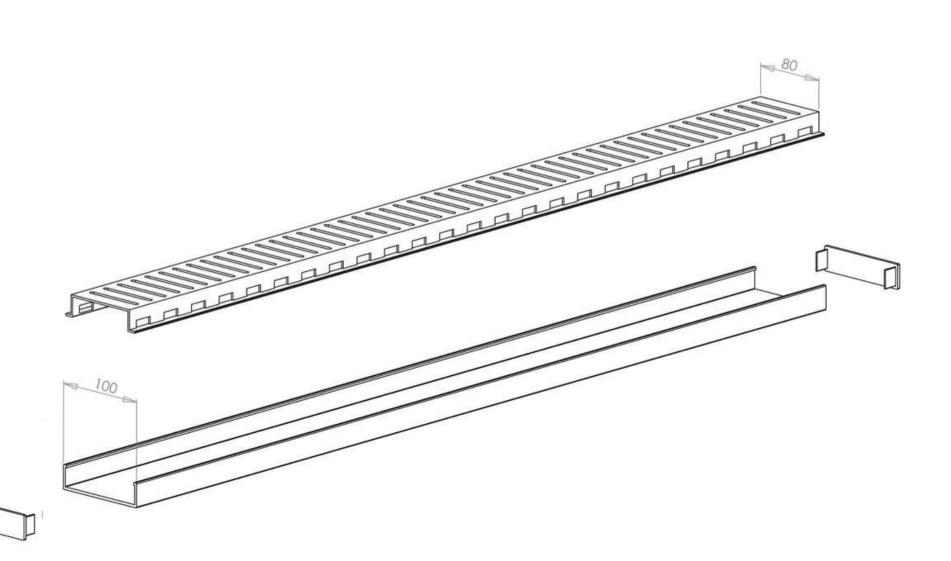
Depth: 14mm, 21mm, 26mm

Length: Custom

Outlet Sizes: 50mm, 80mm

Material: Anodised aluminium

Contents: Grate, channel, outlet and end





PRODUCT CODE: MS-14GTR-G | MS-21GRT-G | MS-26GRT-G

### **BRUSHED GOLD SLOTTED GRATE DRAIN**

Width: 100mm

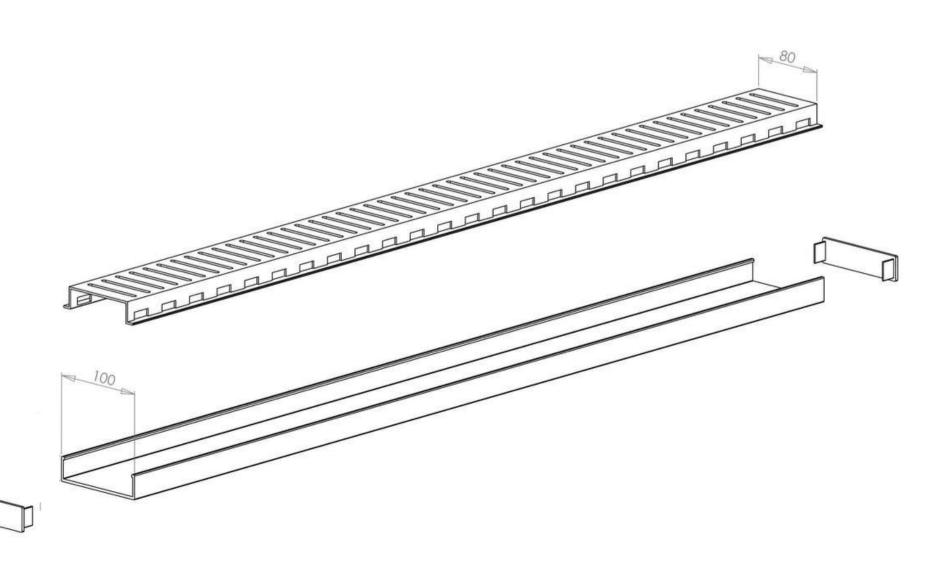
Depth: 14mm, 21mm, 26mm

Length: Custom

Outlet Sizes: 50mm, 80mm

Material: Anodised aluminium

Contents: Grate, channel, outlet and end





PRODUCT CODE: MS-21TIG-S | MS-26TIG-S

### **BRUSHED SILVER TILE INSERT DRAIN**

Width: 100mm

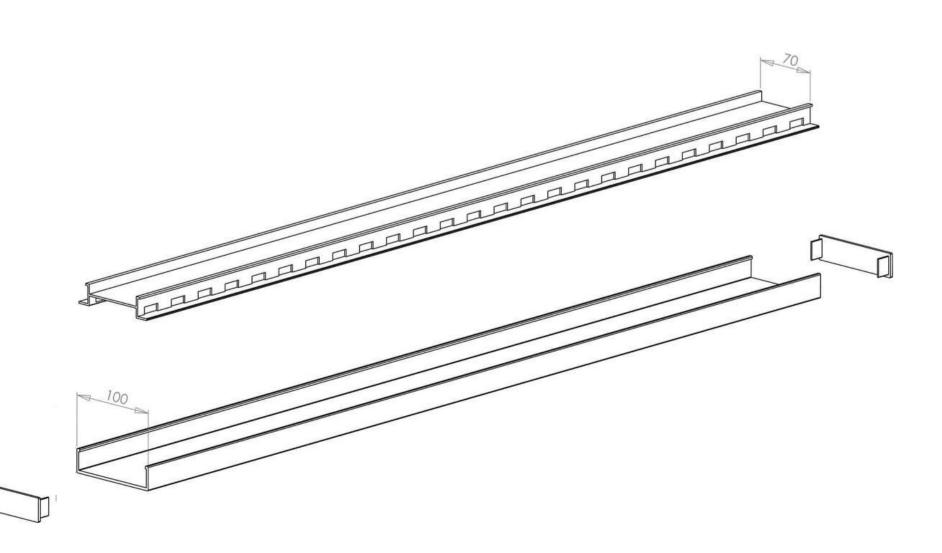
Depth: 21mm, 26mm

Length: Custom

Outlet Sizes: 50mm, 80mm

Material: Anodised aluminium

Contents: Grate, channel, outlet and end





PRODUCT CODE: MS-21TIG-B | MS-26TIG-B

### **BRUSHED BLACK TILE INSERT DRAIN**

Width: 100mm

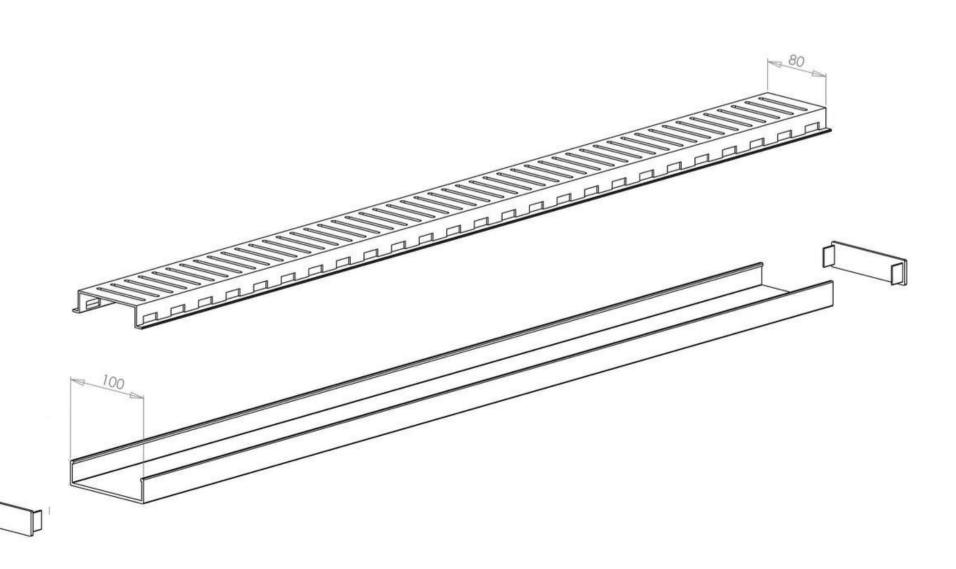
Depth: 21mm, 26mm

Length: Custom

Outlet Sizes: 50mm, 80mm

Material: Anodised aluminium

Contents: Grate, channel, outlet and end





PRODUCT CODE: MS-26TIG-G | MS-26TIG-G

# **BRUSHED GOLD TILE INSERT DRAIN**

Width: 100mm

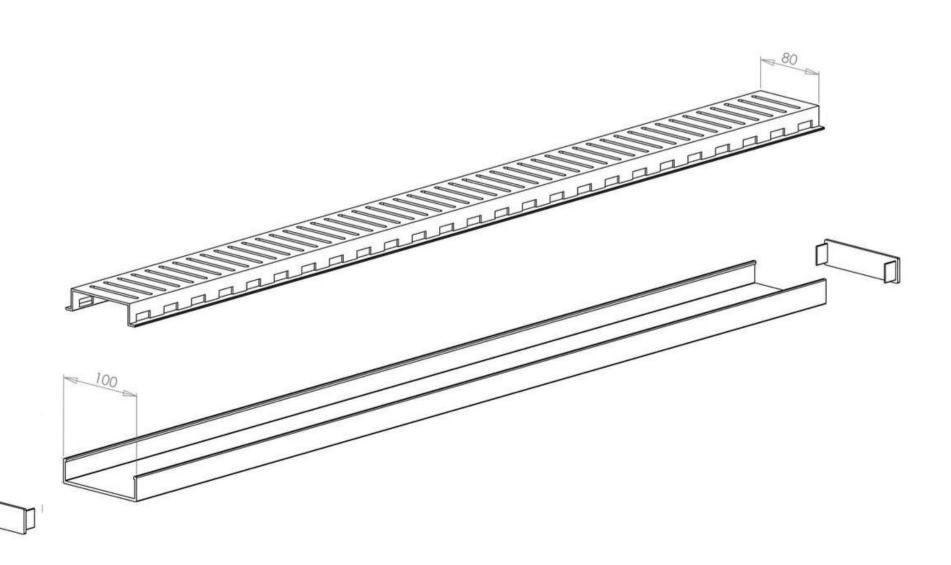
Depth: 14mm, 21mm, 26mm

Length: Custom

Outlet Sizes: 50mm, 80mm

Material: Anodised aluminium

Contents: Grate, channel, outlet and end





PRODUCT CODE: MS-PW50-SILVER | MS-PW80-SILVER

## **BRUSHED SILVER OUTLET**

Width: 50mm, 80mm

Material: Anodised aluminium



PRODUCT CODE: MS-PW50-BLACK | MS-PW80-BLACK

### **BRUSHED BLACK OUTLET**

Width: 50mm, 80mm

Material: Anodised aluminium




PRODUCT CODE: MS-PW50-GOLD | MS-PW80-GOLD

## **BRUSHED GOLD OUTLET**

Width: 50mm, 80mm

Material: Anodised aluminium



PRODUCT CODE: MS-26JOINER-S/B/G, MS-14JOINER-S/B/G


### **DRAIN JOINERS**

Length: 80mm

Width: 22mm

Colours: Brushed Silver/Black/Gold

Material:: Anodised aluminium



PRODUCT CODE: MS-26CORNER-S/B/G, MS-14CORNER-S/B/G

# **DRAIN CORNERS**

Length: 40mm

Width: 22mm

Colours: Brushed Silver/Black/Gold

Material: Anodised aluminium



PRODUCT CODE: MS-TCT80MM

### **HOLE SAW KIT**

Width: 80mm


# UPVC MODULAR DRAINAGE



Our UPVC modular kits are an easy do-ityourself bathroom drainage system, prepackaged in kit form. The kits contain everything you need to make up a shower grate and channel for your bathroom project.

For longer and larger applications we have modular joining sections and corners to enable you to install long runs or complex configurations.

Our Grates 2 Go Modular system has been fully tested and achieved the WaterMark standard for the Plumbing code of Australia.



PRODUCT CODE: G2GAM1250-TI-B | G2GAM1250-TI-G

## **UPVC TILE INSERT MODULAR KIT**

Width: 100mm

Depth: 25mm

Length: 1250mm

Outlet Sizes: 43mm, 70mm, 83mm

Material: UPVC


Colours: Grey



Black



# The kit contains:





**UPVC Tile Insert Channel** 

**UPVC Base Channel** 

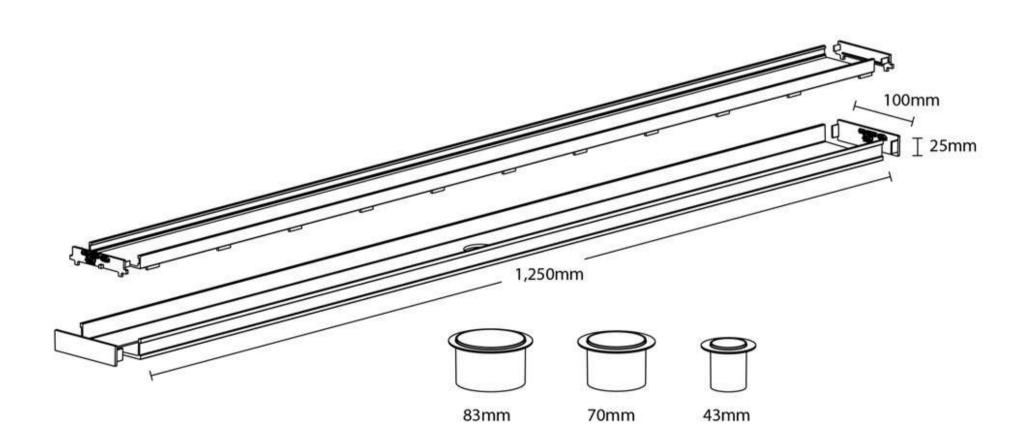
UPVC Insert Channel End Caps

UPVC Base Channel End Caps

UPVC Outlets (43mm, 70mm, & 83mm)

3 x Holesaws

Silicone





PRODUCT CODE: G2GAM1250-WW-B | G2GAM1250-WW-G

## **UPVC WEDGE WIRE MODULAR KIT**

Width: 100mm

Depth: 25mm

Length: 1250mm

Outlet Sizes: 43mm, 70mm, 83mm

Material: 316 grade stainless steel grate

with UPVC channel, outlet and

end caps

Colours: Grey



Black



# The kit contains:





Stainless Steel Wedge Wire Grate

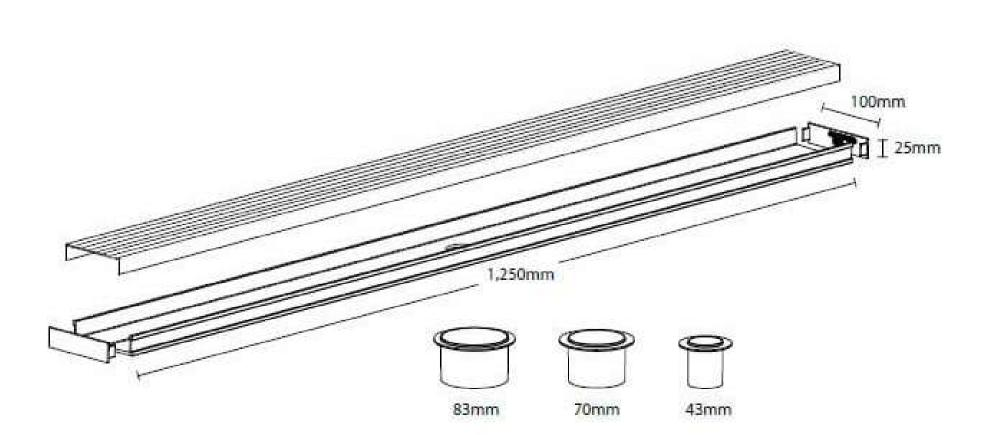
**UPVC Base Channel** 

UPVC Base Channel End Caps

UPVC Outlets (43mm, 70mm, & 83mm)

3 x Holesaws

Silicone





PRODUCT CODE: G2GAM1250-SFP-B | G2GAM1250-SFP-G

## **UPVC FLOW PATTERN MODULAR KIT**

Width: 100mm

Depth: 25mm

Length: 1250mm

Outlet Sizes: 43mm, 70mm, 83mm

Material: 316 grade stainless steel grate

with UPVC channel, outlet and

end caps

Colours: Grey





# The kit contains:





Stainless Steel Flow Pattern Grate

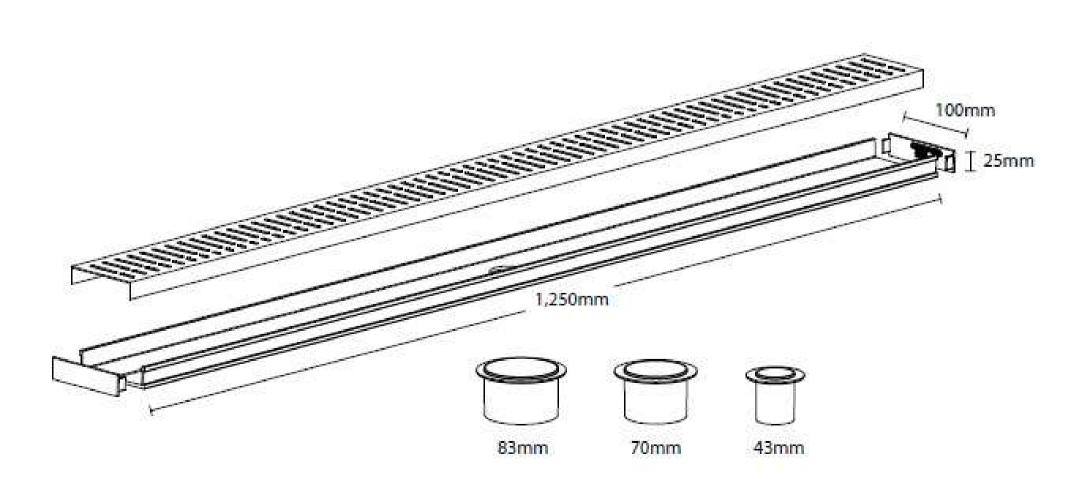
**UPVC Base Channel** 

UPVC Base Channel End Caps

UPVC Outlets (43mm, 70mm, & 83mm)

3 x Holesaws

Silicone





PRODUCT CODE: G2GAM1250-BP-B | G2GAM1250-BP-G

## **UPVC BRICK PATTERN MODULAR KIT**

Width: 100mm

Depth: 25mm

Length: 1250mm

Outlet Sizes: 43mm, 70mm, 83mm

Material: 316 grade stainless steel grate

with UPVC channel, outlet and


end caps

Colours: Grey





# The kit contains:





Stainless Steel Brick Pattern Grate

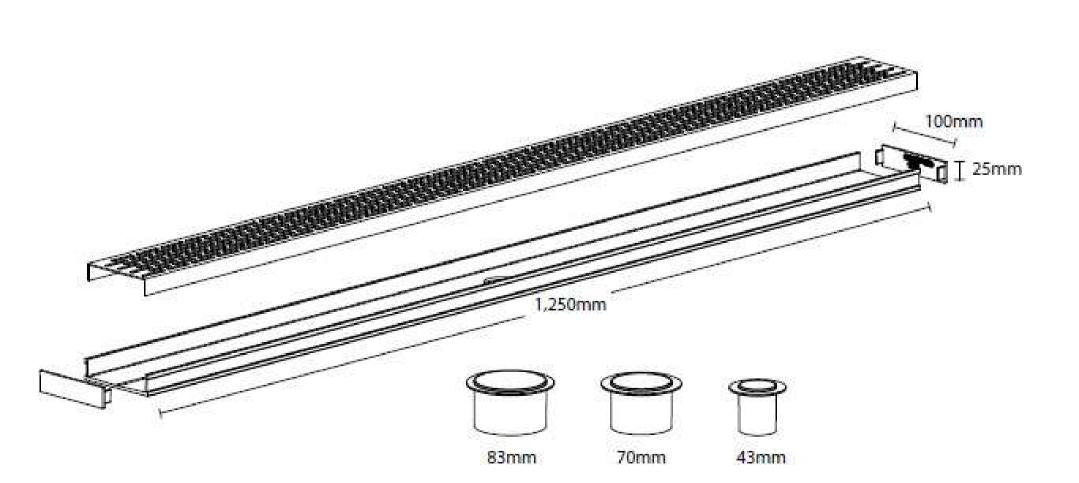
**UPVC Base Channel** 


UPVC Base Channel End Caps

UPVC Outlets (43mm, 70mm, & 83mm)

3 x Holesaws

Silicone





PRODUCT CODE: G2GABC

## **UPVC MODULAR BASE CHANNEL**

Width: 100mm

Depth: 25mm

Lengths: 1000mm, 1250mm, 1500mm,

2000mm, 3000mm

Material: UPVC



PRODUCT CODE: G2GAJSG | G2GAJSB

# **UPVC JOINING SECTION**

Width: 115mm

Depth: 30mm

Length: 210mm

Material: UPVC



PRODUCT CODE: G2GAIC

# **UPVC TILE INSERT TRAY**

Width: 100mm

Depth: 25mm

Lengths: 1000mm, 1250mm, 1500mm

Material: UPVC



PRODUCT CODE: G2GA90CG | G2GA90CB

# **UPVC 90 DEGREE CORNER**

Width: 204mm

Depth: 25mm

Length: 204mm

Material: UPVC



PRODUCT CODE: G2GABCECB | G2GABCECG

## **UPVC BASE CHANNEL END CAP**

Width: 13mm

Depth: 25mm

Length: 100mm

Material: UPVC



PRODUCT CODE: G2GATIECB | G2GATIECG

# **UPVC TILE INSERT TRAY END CAP**

Width: 16mm

Depth: 20mm

Length: 94mm

Material: UPVC




PRODUCT CODE: G2GA43S | G2GA70S | G2GA83S

# **UPVC SPIGOTS**

Width: 43mm, 70mm, 83mm

Material: UPVC



PRODUCT CODE: G2GASBPG1000 | G2GASBPG1250 | G2GASBPG1500


## **BRICK PATTERN GRATE**

Width: 94mm

Depth: 20mm

Length: 1000mm, 1250mm, 1500mm

Material: 316 grade stainless steel



PRODUCT CODE: G2GASFPG1000 | G2GASFPG1250 | G2GASFPG1500

# **FLOW PATTERN GRATE**

Width: 94mm

Depth: 20mm

Length: 1000mm, 1250mm, 1500mm

Material: 316 grade stainless steel



PRODUCT CODE: G2GASWWG1000, G2GASWWG1250, G2GASWWG1500

## **WEDGE WIRE GRATE**

Width: 94mm

Depth: 20mm

Length: 1000mm, 1250mm, 1500mm

Material: 316 grade stainless steel


# OUTDOOR DRAINAGE



Outdoor drainage is a collection of products and solutions designed to efficiently manage water flow and prevent flooding in outdoor areas.

This collection includes a wide range of drainage systems, such as strip drains, as well as accessories like grates, corners, and connectors.

These products are made from durable materials, ensuring long-lasting performance and resistance to weather and environmental factors.



## **ULTRA EDGE TILE INSERT DRAIN**

Width: I.D: 61mm, O.D.: 73mm,

Overall O.D.: 106mm

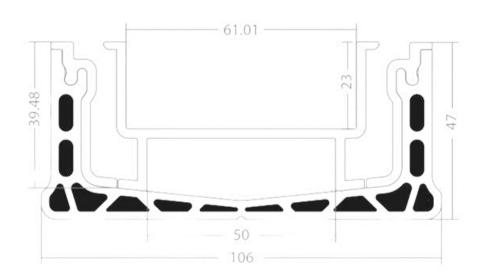
Height: 47mm


Length: 2000mm

Pipe Sizes: Spigot O.D.: 69mm,

Pack Options: 1-piece pack

(1 x 2000mm length)





PRODUCT CODE: G2G-UDP45

#### **ULTRA DRAIN PLUS 45 OUTDOOR DRAIN**

Width: I.D: 85mm, O.D.: 101mm,

Overall O.D.: 106mm

Height: 45mm

Length: 2000mm

Pipe Sizes: Spigot O.D.: 68.4mm,

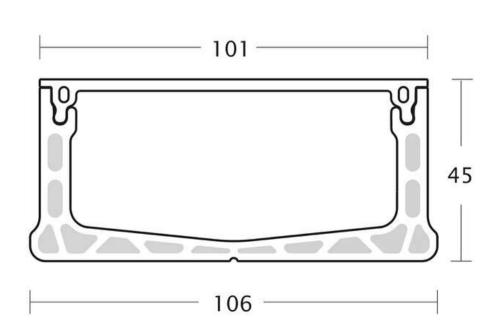
Bottom Outlet O.D.: 68mm

Pack Options: 1-piece pack

(1 x 2000mm length)

2-piece pack

(2 x 2000mm lengths)





PRODUCT CODE: G2G-UDP75

## **ULTRA DRAIN PLUS 75 OUTDOOR DRAIN**

Width: I.D: 55mm, O.D.: 75mm,

Overall O.D.: 80mm

Height: 105mm

Length: 2000mm

Pipe Sizes: Spigot O.D.: 53mm,

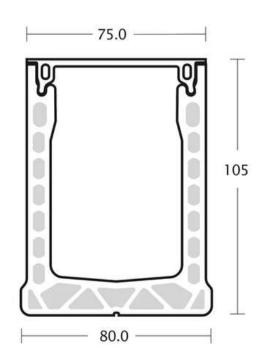
Bottom Outlet O.D.: 79mm

Pack Options: 1-piece pack

(1 x 2000mm length)

2-piece pack

(2 x 2000mm lengths)





PRODUCT CODE: G2G-UDP100

## **ULTRA DRAIN PLUS 100 OUTDOOR DRAIN**

Width: I.D: 89mm, O.D.: 120mm,

Overall O.D.: 120mm

Height: 102.5mm

Length: 2000mm

Pipe Sizes: Spigot O.D.: 68mm,

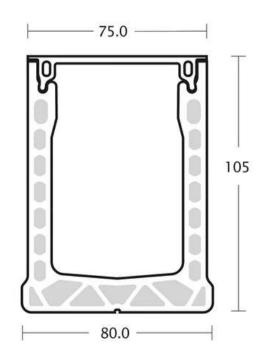
Bottom Outlet O.D.: 68mm

Pack Options: 1-piece pack

(1 x 2000mm length)

2-piece pack

(2 x 2000mm lengths)





PRODUCT CODE: G2G-UDP130

## **ULTRA DRAIN PLUS 130 OUTDOOR DRAIN**

Width: I.D: 100mm, O.D.: 130mm,

Overall O.D.: 160mm

Height: 115mm

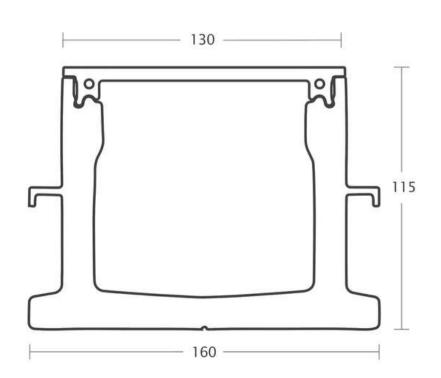
Length: 2000mm

Pipe Sizes: Spigot O.D.: 69mm,

Bottom Outlet O.D.: 82mm

Pack Options: 1-piece pack

(1 x 2000mm length)






PRODUCT CODE: G2G-UDP45BO

## **ULTRA DRAIN PLUS 45 BOTTOM OUTLET**

Compatibility: Ultra Drain Plus 45

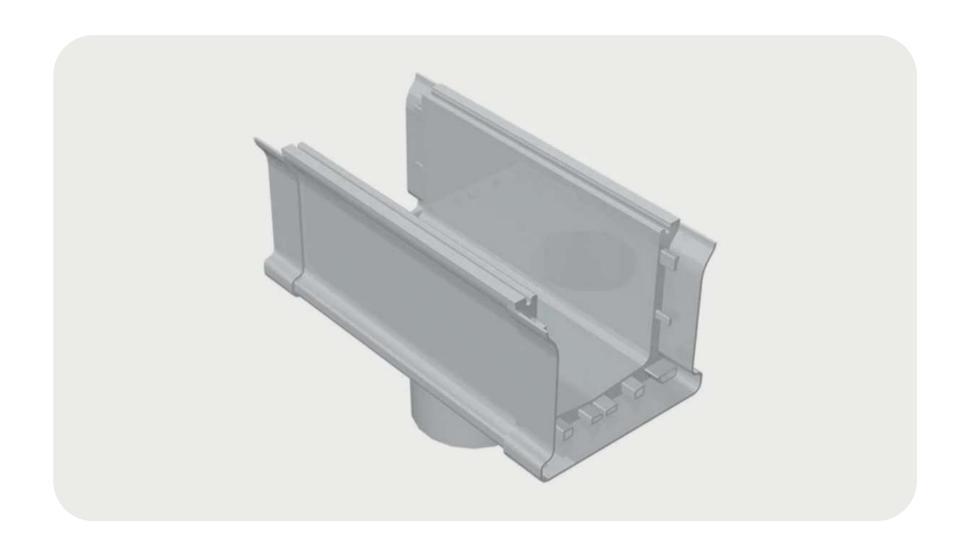
Brand: Ultra Drain



PRODUCT CODE: G2G-UDP75BO

## **ULTRA DRAIN PLUS 75 BOTTOM OUTLET**

Compatibility: Ultra Drain Plus 75




PRODUCT CODE: G2G-UDP100BO

## **ULTRA DRAIN PLUS 100 BOTTOM OUTLET**

Compatibility: Ultra Drain Plus 100


Brand: Ultra Drain



PRODUCT CODE: G2G-UDP130BO

## **ULTRA DRAIN PLUS 130 BOTTOM OUTLET**

Compatibility: Ultra Drain Plus 130




PRODUCT CODE: G2G-UDP75EO

## **ULTRA DRAIN PLUS 75 END OUTLET**

Compatibility: Ultra Drain Plus 75


Brand: Ultra Drain



PRODUCT CODE: G2G-UDP100EO

## **ULTRA DRAIN PLUS 100 END OUTLET**

Compatibility: Ultra Drain Plus 100




PRODUCT CODE: G2G-UDP130EO

## **ULTRA DRAIN PLUS 130 END OUTLET**

Compatibility: Ultra Drain Plus 130


Brand: Ultra Drain



PRODUCT CODE: G2G-UDP45RA

## **ULTRA DRAIN PLUS 45 RIGHT ANGLE CORNER**

Compatibility: Ultra Drain Plus 45




PRODUCT CODE: G2G-UDP75RA

## **ULTRA DRAIN PLUS 75 RIGHT ANGLE CORNER**

Compatibility: Ultra Drain Plus 75


Brand: Ultra Drain



PRODUCT CODE: G2G-UDP100RA

## **ULTRA DRAIN PLUS 100 RIGHT ANGLE CORNER**

Compatibility: Ultra Drain Plus 100




PRODUCT CODE: G2G-UDP130RA

## **ULTRA DRAIN PLUS 130 RIGHT ANGLE CORNER**

Compatibility: Ultra Drain Plus 130


Brand: Ultra Drain



PRODUCT CODE: G2G-UDP45EC

## **ULTRA DRAIN PLUS 45 END CAP**

Compatibility: Ultra Drain Plus 45




PRODUCT CODE: G2G-UDP75EC

## **ULTRA DRAIN PLUS 75 END CAP**

Compatibility: Ultra Drain Plus 75

Brand: Ultra Drain



PRODUCT CODE: G2G-UDP100EC

## **ULTRA DRAIN PLUS 100 END CAP**

Compatibility: Ultra Drain Plus 100



PRODUCT CODE: G2G-UDP130EC

## **ULTRA DRAIN PLUS 130 END CAP**

Compatibility: Ultra Drain Plus 130

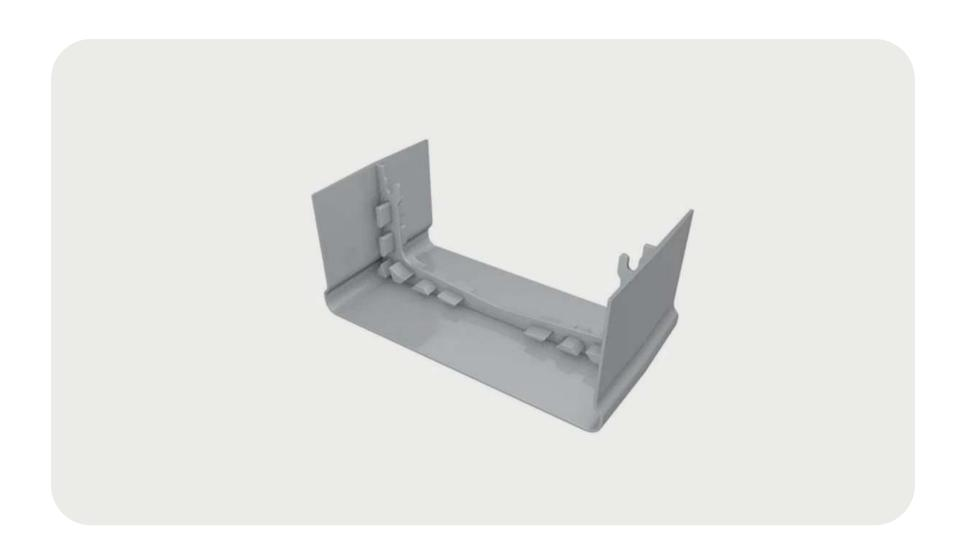
Brand: Ultra Drain



PRODUCT CODE: G2G-UDP45S

#### **ULTRA DRAIN PLUS 45 SPIGOT**

Compatibility: Ultra Drain Plus 45




PRODUCT CODE: G2G-UDP45J

## **ULTRA DRAIN PLUS 45 JOINER**

Compatibility: Ultra Drain Plus 45


Brand: Ultra Drain



PRODUCT CODE: G2G-UDP75J

#### **ULTRA DRAIN PLUS 75 JOINER**

Compatibility: Ultra Drain Plus 75




PRODUCT CODE: G2G-UDP100J

## **ULTRA DRAIN PLUS 100 JOINER**

Compatibility: Ultra Drain Plus 100

Brand: Ultra Drain



PRODUCT CODE: G2G-UDP130J

## **ULTRA DRAIN PLUS 130 JOINER**

Compatibility: Ultra Drain Plus 130



PRODUCT CODE: G2G-UDP75SO

## **ULTRA DRAIN PLUS 75 SIDE OUTLET**

Compatibility: Ultra Drain Plus 75


Brand: Ultra Drain



PRODUCT CODE: G2G-UDP100SO

## **ULTRA DRAIN PLUS 100 SIDE OUTLET**

Compatibility: Ultra Drain Plus 100



PRODUCT CODE: G2G-UDP130SO

## **ULTRA DRAIN PLUS 130 SIDE OUTLET**

Compatibility: Ultra Drain Plus 130

Brand: Ultra Drain



## **SKIMMER LID**


Width: 306mm, 342mm

Depth: 33mm, 43mm

Material: 316 grade stainless steel

Brand: HIDE

## STAINLESS STEEL MODULAR



Our stainless steel modular grate and channel drains are designed for commercial and domestic outdoor use. Supplied in kit form, and made to your customised length requirements.

You have the option of choosing your ideal outlet adaptor size, and a standard wedge wire or non-slip wedge wire grate, to suit your application.

You can assemble the drain yourself on-site, or we offer an assembly service so the kit is shipped to you ready to go.



## STAINLESS STEEL MODULAR KIT 100MM X 40MM

Width: 100mm

Depth: 40mm

Length: Custom

Outlet Sizes: 51mm, 63mm, 76mm, 85mm

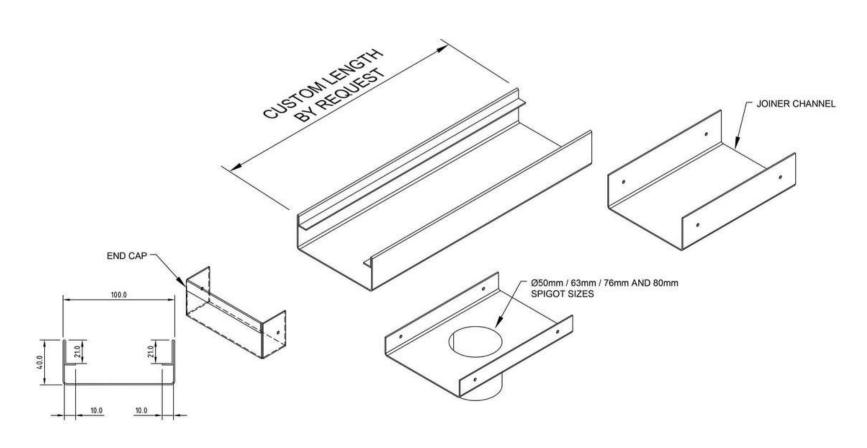
Material: 316 grade Stainless Steel

Kit Contains: Wedge Wire Grate

Channel

End Cap (2)

Joiner





## **STAINLESS STEEL MODULAR KIT 125MM X 25MM**

Width: 125mm

Depth: 25mm

Length: Custom

Outlet Sizes: 51mm, 63mm, 76mm, 85mm

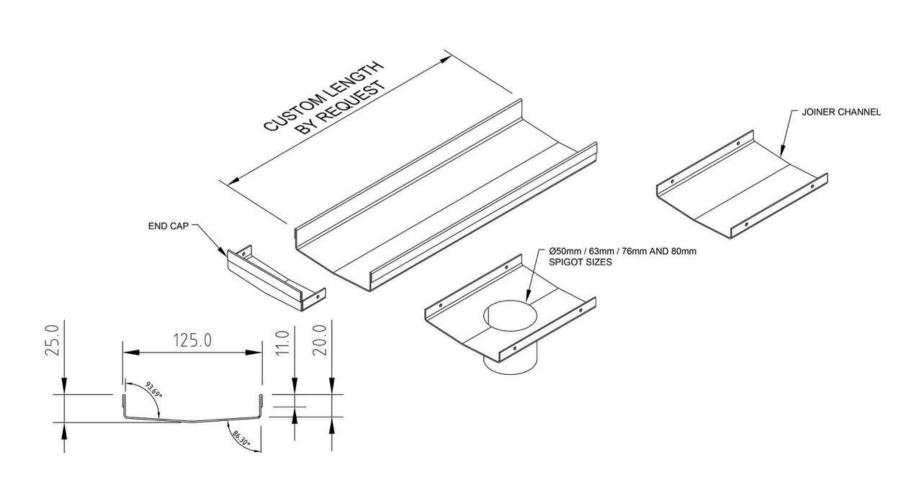
Material: 316 grade Stainless Steel

Kit Contains: Wedge Wire Grate

Channel

End Cap (2)

Joiner





## STAINLESS STEEL MODULAR KIT 150MM X 50MM

Width: 150mm

Depth: 50mm

Length: Custom

Outlet Sizes: 51mm, 63mm, 76mm, 85mm

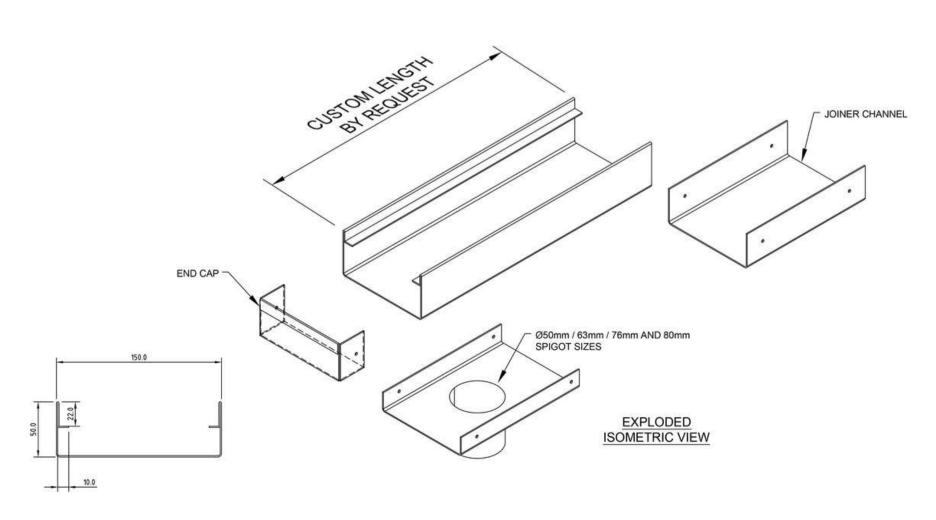
Material: 316 grade Stainless Steel

Kit Contains: Wedge Wire Grate

Channel

End Cap (2)

Joiner





## STAINLESS STEEL MODULAR KIT 150MM X 100MM

Width: 150mm

Depth: 100mm

Length: Custom

Outlet Sizes: 51mm, 63mm, 76mm, 85mm

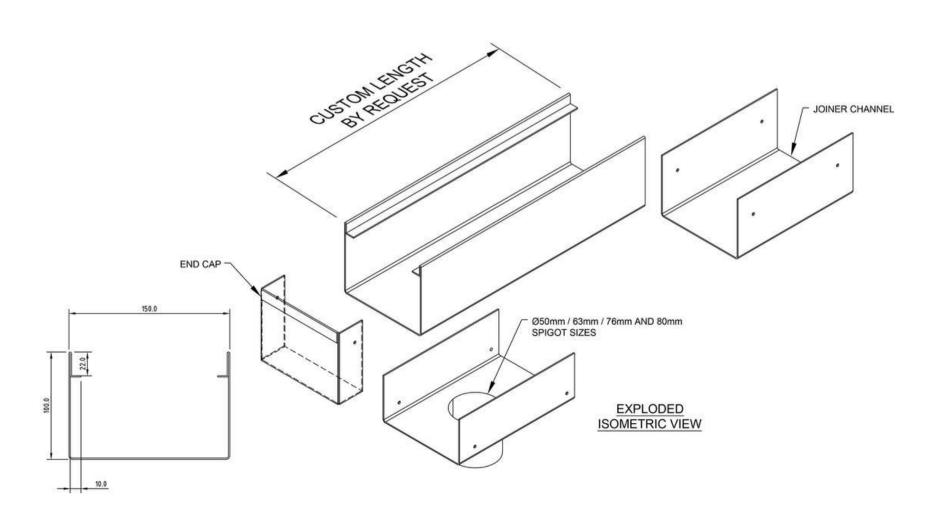
Material: 316 grade Stainless Steel

Kit Contains: Wedge Wire Grate

Channel

End Cap (2)

Joiner



# POLYMER CHANNEL KITS



The Civilcast Polymer Channel drains have been specifically designed and constructed for heavy duty commercial installations. The use of polymer concrete ensures the drain is resistant to a variety of chemicals and has low permeability.

Available in a range of grating options including lockdown and heel guard configurations. With rated load classes from A to E.



PRODUCT CODE: PCHG-1120SS-B

## POLYMER TRENCH DRAIN CHANNEL KIT 100MM X 120MM + CLASS B GRATE

Width: 100mm

Depth: 120mm

Length: 1m

Material: SS edge, 304 Stainless steel GripTech HG

Class B grate with locking mechanism

Brand: Civilcast



PRODUCT CODE: PCHG-1170GV-D

# POLYMER TRENCH DRAIN CHANNEL KIT 100MM X 170MM + CLASS D GRATE

Width: 100mm

Depth: 170mm

Length: 1m

Material: Gal edge, Galvanised ductile iron

HG Class D grate with locking

mechanism

Brand: Civilcast



PRODUCT CODE: PCHG-2130DI-E

# POLYMER TRENCH DRAIN CHANNEL KIT 200MM X 130MM + CLASS E GRATE

Width: 200mm

Depth: 130mm

Length: 1m

Material: Ductile iron edge and HG anti

slip Class E grate with locking

mechanism

Brand: Civilcast

## CUSTOM MANUFACTURING



At Grates 2 Go, we take pride in our expertise as custom manufacturers of top-quality stainless steel drainage channels for both domestic and commercial installations. With a dedication to precision and craftsmanship, we cut, fold, weld, and polish each drainage channel to meet our customers' specific requirements.

In the domestic realm, we specialise in creating stainless steel drainage solutions for various areas, including home bathrooms, showers, outdoor spaces like patios and pool areas, as well as driveways. Our products are not only functional but also aesthetically pleasing, enhancing the overall appeal of any residential space.

In the commercial arena, we step up to the challenge by providing wider, deeper, and heavier drains designed for public spaces and commercial buildings. Whether it's for schools, hotels, or food preparation areas, we can supply anti-slip gratings tailored to suit any drainage channel configuration, ensuring safety and durability. Our state-of-the-art 200-ton programmable hydraulic press allows us to precisely fold the stainless steel channels into custom widths, depths, and lengths, meeting even the most complex design specifications. Our skilled team members hand-cut and weld these grates, ensuring they perfectly fit the customer's measurements and include appropriate load ratings for heavy traffic scenarios.

We understand the importance of water flow efficiency. That's why we offer various outlet sizes and install them anywhere along the drainage channel, allowing for maximum water flow and drainage performance. Our innovative custom hole punch machine ensures a flawless finish, eliminating welding and providing a visually superior appearance.

While we excel in creating standard rectangular drainage channels, we also embrace challenges, delivering round drainage channels with impeccable precision. From laser-cutting to rolling, folding, and welding, our team ensures each round drainage channel meets the required specifications for strength and durability.

Besides stainless steel, we offer drainage channels custom-made from raw brass, a popular choice for high-end premium installations. The brass patinas and ages beautifully, adding a touch of elegance to any setting. To complement various design preferences, we offer powder coating services in an array of popular colours.

At Grates 2 Go, we take pride in our craftsmanship, attention to detail, and dedication to customer satisfaction. Our team is committed to delivering the finest stainless steel drainage solutions for every project, big or small. Partner with us for your drainage needs, and let us create a seamless flow of excellence for your spaces.

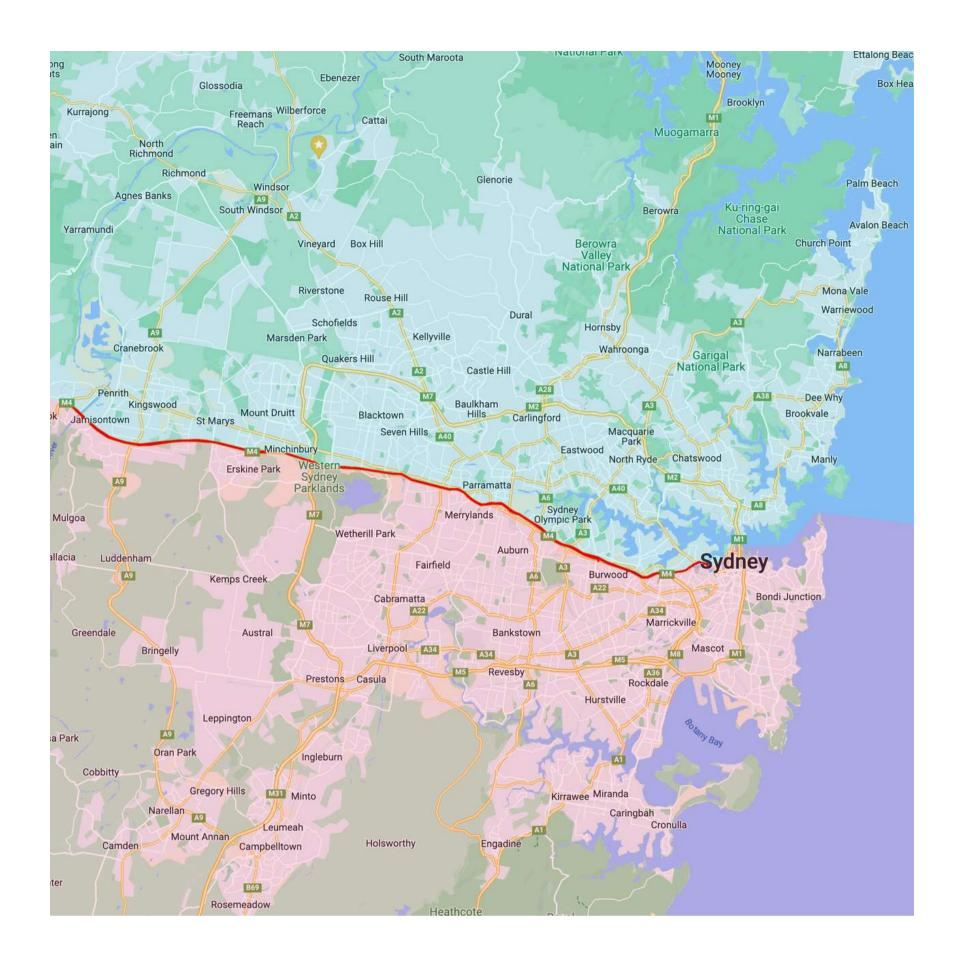
## TRADE



Introducing a consultation service to help you get your drainage job measured quickly and accurately. An experienced trade team member will come to your site with grate and channel samples, and all of the information you need to choose the right product for your job. Take the guesswork out of your drainage decisions.

We will assist with your drainage site measurements to ensure you always get the perfect fit. As well as onsite product presentations and measurements, our team are happy to discuss special deals on project pricing.

Brett and Barry are your specialists in Sydney and are available for free on-site consultations.



If you're north of the M4:

**Brett Heather** 

Phone: 0400 700 778

Email: brett@grates2go.com.au

If you're south of the M4:

Barry Nakhoul

Phone: 0498 014 611

Email: barry@grates2go.com.au

Please contact Brett Heather for interstate enquiries.

## GRATES 2 GO AUSTRALIA

## **Head Office & Retail Sales**

Phone: (02) 4571 1530 Sales: 0400 700 778

Retail Enquiries: sales@grates2go.com.au Account Enquiries: admin@grates2go.com.au





ABN: 40 901 425 790 www.grates2go.com.au