
MANITOULIN YOUTH CAMP 2020 (GOD WILLING)



YOUNGER Squirt Workbook ~ 3 to 6 Year Olds

Dear Parents and Squirts

We are excited that you are planning on joining us for camp this year!

This is an <u>optional</u> workbook to give the squirts the opportunity to feel a part of the lessons that their "big brothers" or "big sisters" are working on at camp. If your child turns 3, 4, 5 or 6 by the end of 2020, then they would complete this "younger" squirt workbook. (If they are 7 or 8 by the end of 2020, then they would complete the "older" squirt workbook.)

The stories included in this workbook are as follows:

- 1. Conversion of Saul
- 2. Paul and Barnabas in Lystra
- 3. Paul and Silas in Philippi
- 4. Paul's Arrest
- 5. Paul's Journey to Rome

You will notice that the stories do not follow the older children's lesson plans exactly. Instead we have tried to include highlights that would be comprehensible and enjoyable for this level of squirts.

On the page following, we have included the memory verses for the week. The squirts are not required to memorize them, however if they do (as best they can) they will receive a prize for reciting them to their teacher at camp.

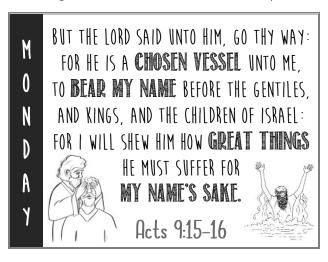
Do what you can and enjoy the workbook. We really look forward to seeing you at Youth Camp, God willing!

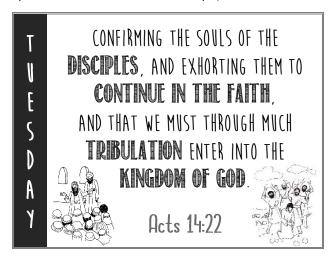
Aunty Karty Styles and Aunty Linda Wilton

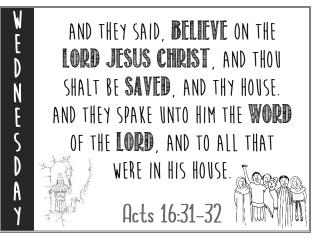
Images throughout the workbook from www.freebibleimages.org, www.pixabay.com, children.cccm.com, www.cssa.asn.au, www.pixabay.com, children.cccm.com, www.cssa.asn.au, www.pixabay.com, children.cccm.com, www.cssa.asn.au, www.pixabay.com, children.cccm.com, www.cssa.asn.au, www.pixabay.com, children.cccm.com, www.pixabay.com, www.pixabay.com

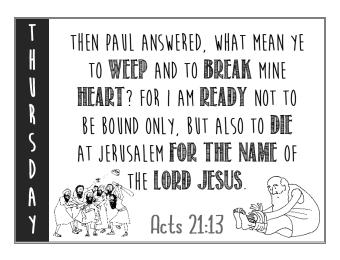
MEMORY VERSES

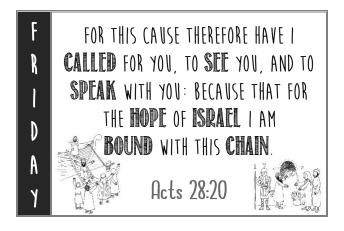
You might like to cut out these memory verses and put them somewhere to help you learn them!













did not like





who followed Jesus. Saul was on his way



to put some of the followers of Jesus into



Suddenly, a bright



shone down from



A loud voice said,



why are you persecuting me?"

asked, "Who are you Lord?" The voice answered, "I am Jesus who you are persecuting. Go to Damascus and you will be told what to do."



got



he couldn't



He was



days. The



that were with



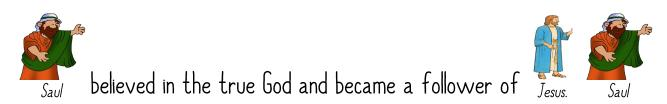
had to hold his



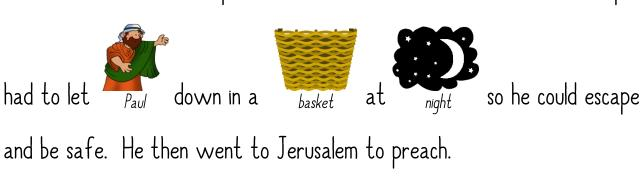
had also appeared to a man named Ananias and told him to go and see







would now be called PAUL. Paul went to Arabia for some time and then returned to Damascus to preach but the Jews wanted to kill him. Disciples



REVIEW QUESTIONS

Read the questions below from the story you have just read and circle the correct answer.

1. Did Saul do kind things to the people who followed Jesus?





2. What shone down from heaven as Saul was on his way to Damascus?



Flashlight



Bright light



Fire

3. What happened to Saul for three days?



He was blind



He was inside a whale



He couldn't walk

4. What did the disciples let Paul down the city wall in, so he could escape safely?



Basket



Plane



Big tea cup

TRACE THE WORDS



bind



Paul





night



SAUL ON THE WAY TO DAMASCUS

Saul was travelling to Damascus, to find anyone who believed in Jesus. He wanted to bring them back to Jerusalem and put them in prison.

Help Saul find his way from Jerusalem to Damascus.



BLINDED BY THE LIGHT


As Saul travelled to Damascus, a bright light shone down from heaven and it blinded Saul. Saul fell to the ground and he heard a voice saying, "Saul, why are you persecuting me?" It was Jesus speaking to Saul. From this day on, Saul's life was going to be turned around!

Color the picture below using the following color code:

1 = qreen

3 = yellow 5 = flesh

 $2 = \tan \qquad 4 = blue \qquad 6 = brown$



Source: children.cccm.com

ANANIAS COMES TO VISIT SAUL

Jesus appeared to Ananias and told him to go and see Saul. At first, Ananias was afraid to go because he had heard of all the bad things Saul had done to the believers. But he went to Saul and placed his hands on him. Saul could see again! He was baptised and was excited to tell others all about Jesus! What a total change from Saul's previous way of life.

Draw a line to the correct answer on the right-hand side.

The name of the person who appeared to Saul on the way to Damascus.

Ananias

The number of days that Saul was blind for.

Jesus

The name of the person who helped Saul see again. Paul

After Ananias talked to Saul about Jesus, he was ... Three

Saul's other name.

Baptised

Color the picture of Ananias laying his hands on Saul, so he could receive his sight again.

"And immediately there fell from his eyes as it had been scales: and he received sight forthwith, and arose, and was baptized."

Acts 9v18

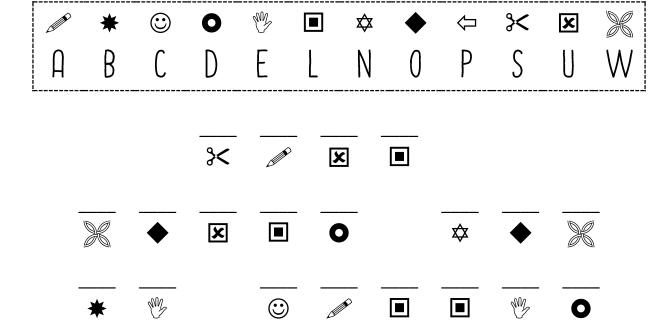


A NEW NAME

From now on, Saul was going to be called by a new name.

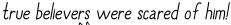
 \Diamond

Use the code to work out the sentence below.




Color the pictures of Paul being baptised and then trying to preach the gospel, even though the

X







PAUL LET DOWN THE CITY WALL IN A BASKET

The Jews in Damascus wanted to kill Paul because he weas preaching about Christ. They watched the city gates day and night. The disciples had to secretly let Paul down the city wall in a basket, at night time, so he could safely escape to Jerusalem.

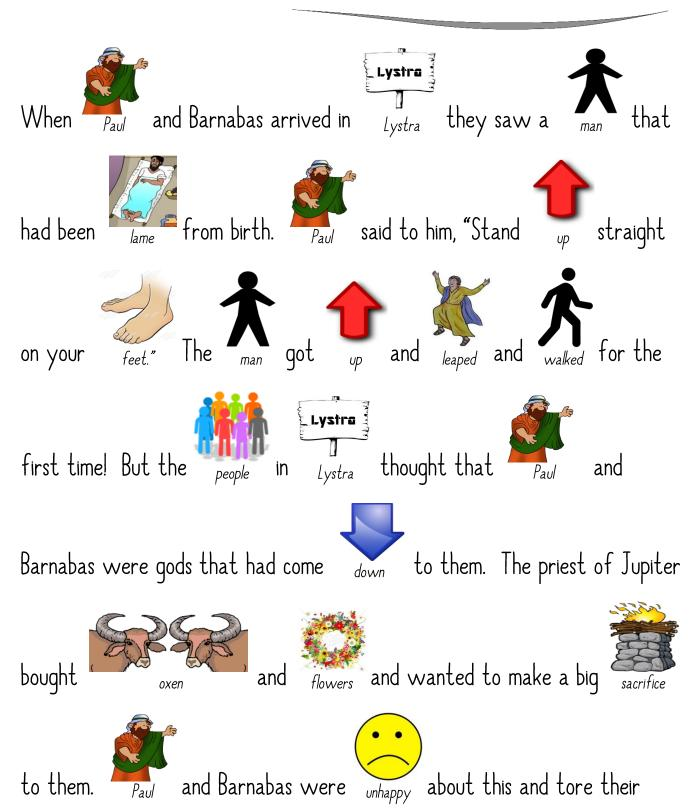
Color the picture below of the city wall in Damascus. Color the picture of Paul in the basket, at the back of your workbook. Cut it out, attach string or yarn to it and glue the basket on this page.




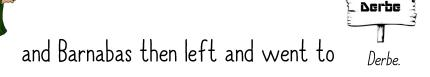
But the Lord said to him {Ananias},
"Go, for he is a chosen vessel of Mine
to bear My name before Gentiles,
kings, and the children of Israel.
For I will show him how many things
he must suffer for My name's sake."

Acts 9v15-16

SECTION 2: PAUL AND BARNABAS IN LYSTRA







REVIEW QUESTIONS

Read the questions below from the story you have just read and circle the correct answer.

What did the lame man in Lystra do when Paul said to him, "Stand up straight on your feet"? 1.





He did a cartwheel



He leaped

2. What did the priest of Jupiter bring to make a big sacrifice to Paul and Silas?



Oxen and flowers



A snake



Apples

3. Were Paul and Silas happy when the people in Lystra wanted to make a big sacrifice to them?





4. What did the Jews from Antioch and Iconium do to Paul?



Bowed down to him



Made him a king



Threw stones at him

TRACE THE WORDS



SIONO




OXON



sacrifice



STONES




A LAME MAN AT LYSTRA

Paul and Barnabas saw a man in Lystra who had been lame since his birth. He had never walked!

Spot the 6 differences in the picture of the lame man at Lystra. Mark the differences in the second picture below and color the top picture.






Paul Heals a lame man

Paul saw that the lame man in Lystra had faith and he said to him, "Stand up on your feet."

Find the words that Paul said to the lame man in the find-a-word below.

S	T	А	N	D	Z	Words to find
F	D	S	0	R	Р	STAND
	J	0	-	Ū		UP
Y	0	U	R	C	U	ON
М	U	E	Υ	C	K	YOUR
Z	F	E	E	T	W	FEET

Color the picture of the lame man being healed.



THE LAME MAN WALKS FOR THE FIRST TIME

The lame man that Paul healed in Lystra had never walked before, but he had faith to be healed.

Cut out the lame man at the back of your workbook and follow the instructions to put him together. Glue the finished man on the page below.

PAUL IS STONED AT LYSTRA

A group of Jews from Antioch and Iconium came to Lystra and stoned Paul. They thought he was dead, so they dragged him out of the city. But as the disciples were gathered around Paul, he stood up and went back into the city!

Color the picture of Paul being stoned. Cut out brown or grey paper or sand paper in the shape of rocks and glue onto your picture.





and Silas travelled by



to



to preach. They headed Philippi





river where a group of



were gathered together to





and Silas preached to them and





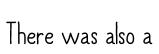
listened carefully and was



and everyone in her



Lydia asked Paul to stay with her.





in Philippi who was sick in her



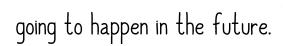




worked for some wicked



who pretended she could tell what was









gave these



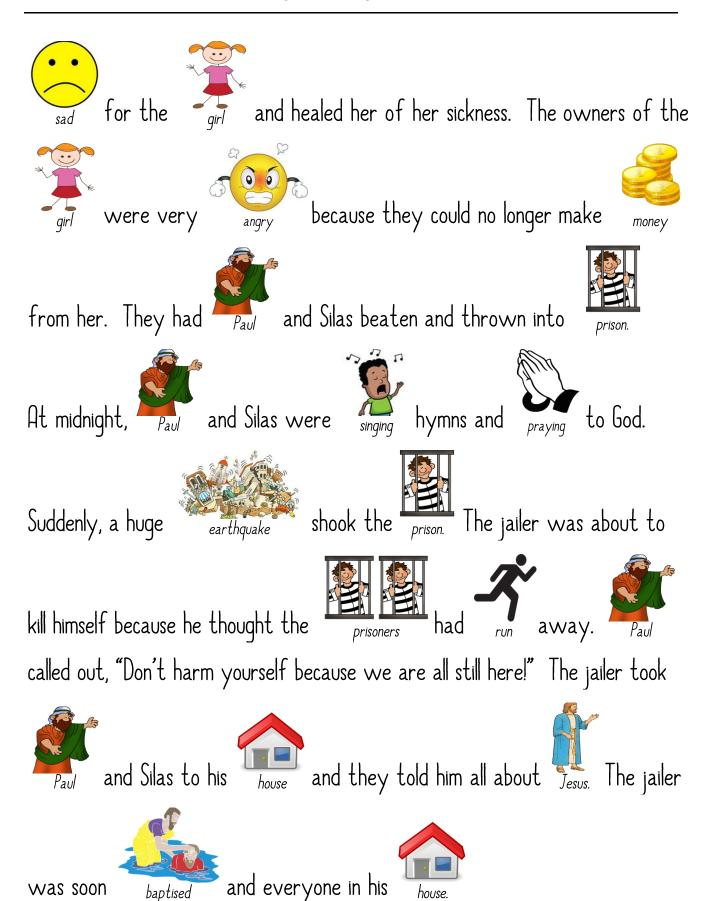


speak and they became





felt



REVIEW QUESTIONS

Read the questions below from the story you have just read and circle the correct answer.

1. Who did Paul and Silas meet at the riverside in Philippi?



Lydia



Jesus



Elijah

2. Where were Paul and Silas sent after the girl with the sick mind was healed?



A castle



An island



Prison

3. What happened at midnight when Paul and Silas were in prison?



The sun shone



An earthquake



It rained

4. What did the jailer and his household do after Paul and Silas told them about Jesus?



Ran away



Got baptised



Younger Squirt Workbook (3 to 6 Year Olds)

TRACE THE WORDS





<u>angry</u>



earthquake




<u>Dodised</u>



LYDIA AND HER HOUSEHOLD ARE BAPTISED

When Paul and Silas arrived in Philippi, they went to the riverside where a group of women were gathered together to pray. They preached to the women and Lydia was baptised, and all those who lived in her house.

Color the picture of Paul, Silas and Lydia beside the river.



Use the code to find out what Lydia and her household did.


























THE GIRL WITH A SICK MIND

There was a girl with a sick mind in Philippi. She followed Paul and Silas around shouting out, "These men are the servants of the most high God, which show unto us the way of salvation". Paul felt sad for the girl and healed her of her sickness.

Spot the 6 differences in the picture of the girl with the sick mind. Mark the differences in the second picture below and color the top picture.



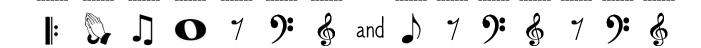


PAUL AND SILAS THROWN INTO PRISON


Paul and Silas were beaten and thrown into prison. They didn't feel sorry for themselves; instead, they were doing something else!

Use the code to find out what Paul and Silas were doing in prison.





Join the dots of Paul and Silas in prison. Add music notes to the picture to show Paul and Silas singing praises to God.



PAUL AND SILAS IN PHILIPPI

As a summary of the events in Philippi, cut out the pictures at the back of your workbook and put them in order below. Paul heals a girl who is sick in Paul and Silas are beaten and thrown into prison. her mind. Paul and Silas sing hymns and At midnight, there is a huge 4. earthquake. pray to God. Paul tells the jailer all about The jailer and his household 6.

Jesus.

believe and are baptised.



had spent many years preaching the Good News of God's plan. But



many of the Jews did not like



and what he was teaching. One day



was in the



at Jerusalem, a crowd of Jews





They



dragged him out of the



and began to

beat him. They wanted to kill

took



but soon









away in



was a



prisoner once

again. The Jews still really wanted to kill



They made a promise –





until they had secretly killed



they would not

What a terrible promise! However,







the

secret plan. The nephew









and the commander the bad news. The commander wanted to protect



so he prepared











and

two hundred



to keep



safe and take him to



knew God was taking care of him so that he could keep telling more





Good News of God's plan, even while he was a prisoner.



REVIEW QUESTIONS

Read the questions below from the story you have just read and circle the correct answer.

1. Did the Jews like what Paul was preaching?





2. What did the soldiers take Paul away in?







3. A group of Jews made a promise that they would not until Paul was secretly killed.







4. How many soldiers did the commander prepare to take care of Paul?

200Two hundred

70 Seventy 1000
One thousand

TRACE THE WORDS

<u> Temple</u>



<u>chains</u>



<u>soldiers</u>



0000

News




prisoner




PAUL DRAGGED OUT OF THE TEMPLE

As Paul was preaching in the temple one day, a group of Jews grabbed him, dragged him out of the temple and began to beat him.

Spot the 6 differences in the picture of Paul being dragged out of the temple. Mark the differences in the second picture below and color the top picture.






PROMISE MADE BY A GROUP OF JEWS

A group of Jews made a promise that they would not eat or drink until Paul had been killed! Paul's nephew heard about the plan and ran and told Paul and the commander about the plan.

Find the words in the word-search below. Color the pictures below.

A	W	F	U	V	M	J
P	R	0	M	I	S	Е
E	T	0	R	P	C	W
P	M	D	N	V	W	S
C	D	R	I	N	K	V
P	N	K	L	G	R	E
N	E	P	Н	E	W	S



Words to find:


Jews

Promise

Food

Drink

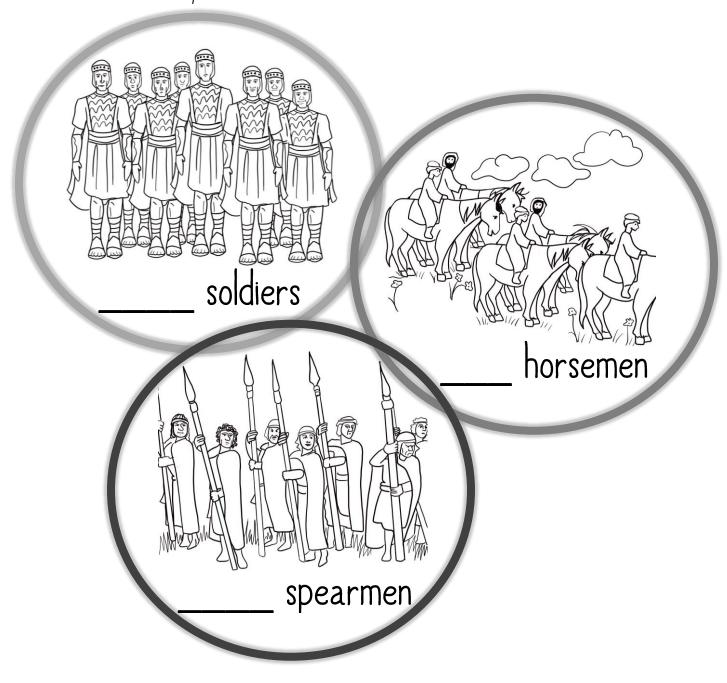
Nephew



THE COMMANDER TAKES CARE OF PAUL

The commander wanted to protect Paul, so he made plans to send him to Caesarea during the night.

Write how many soldiers, horsemen and spearmen the commander asked be prepared to take Paul to Caesarea. Color the pictures.



PAUL TAKEN TO CAESAREA

As a summary of this section, trace the numbers on the left. Connect the numbers to the pictures on the right in the order they happened.




The commander makes plans to secretly take Paul to Caesarea in the night time.





Paul's nephew comes to tell Paul and the commander about the bad news of the promise.





A group of Jews make a promise that they would not eat or drink until Paul was killed.





Paul is dragged out of the temple and beaten.





Paul was again put in prison

— not having done anything
wrong.

Images from <u>www.freebibleimages.org</u>

SECTION 5: PAUL'S JOURNEY TO ROME



was travelling on a



to



Soon, they were in the

middle of a terrible



The



became very rough. Some of the



tried to leave in one of the



but



told them they

had to stay on the



to be saved. The



started to break

apart by the



beating on it. Those who could



jumped ir

the sea

and swam. Others grabbed

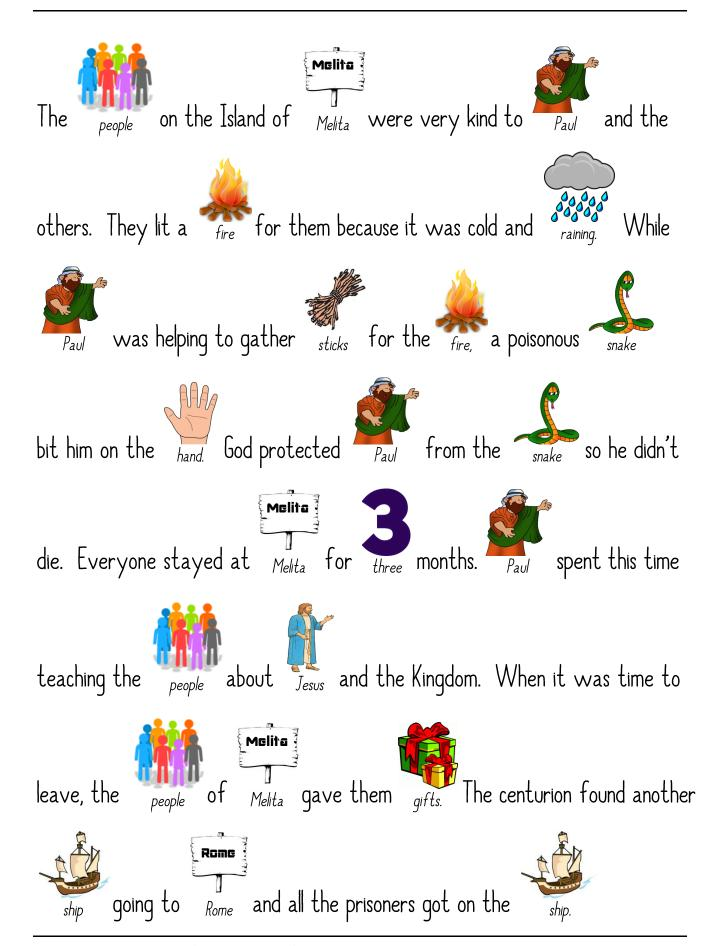


of the broken



and swam to the land. Everyone made it safely to the Island of





REVIEW QUESTIONS

Read the questions below from the story you have just read and circle the correct answer.

1. How was Paul travelling to Rome?



On a horse



On a ship



On a plane

2. What happened while Paul was travelling to Rome?



There was a huge storm



It snowed



A rainbow appeared

3. What did the people on the Island of Melita do for those who had swum there from the shipwreck?



Sent lions to attack them



Put them in prison



Made a fire

4. What came and bit Paul on the hand when he was helping collect sticks for the fire?

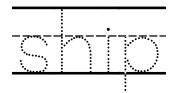






A dog

TRACE THE WORDS





WOVOS






Sicks




SNOKO



SHIPWRECKED ON THE WAY TO ROME

Paul was travelling on a ship to Rome. On the way, there was a huge storm and the ship ended up getting stuck on a sandbar and breaking apart. Everyone had to swim to the shore.

Complete the following crossword about the shipwreck. You might need help from Daddy or Mummy!



Across

- 2. Those who couldn't swim, used pieces of the broken _____
- 3. What was the name of the island that everyone swam to?
- 6. What bit Paul on the hand when he was collecting sticks for the fire?
- 7. How many months did Paul and the prisoners stay on Melita for?

Down

- 1. What did the people on Melita build for the travellers?
- 2. What happened to the ship that Paul was travelling on to Rome?
- 4. Who told Paul they would all be saved from the storm?
- 5. Those who could swim, jumped in the water and

ON THE ISLAND OF MELITA

Everyone made it safely to the Island of Melita. While Paul was gathering sticks to help make a fire, a poisonous snake came out of the fire and fastened on his hand.


Create a collage of the snake coming out of the fire, and fastening on Paul's hand.

- Use brown paper to cut out sticks.
- Use red / yellow / orange tissue paper for flames.
- Use the snake and Paul cut-outs at the back of your workbook.

ONTO ROME

Paul and the prisoners stayed on the Island of Melita for 3 months. When the winter was over, they got on another ship and sailed to Rome.

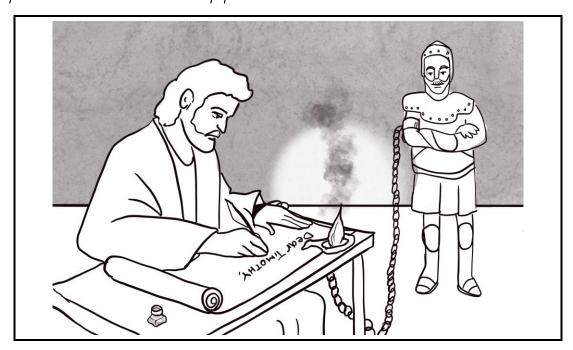
Join the dots and color the ship.




PAUL IN ROME

Paul was able to write many letters to ecclesias while he was a prisoner in Rome.

Spot the 6 differences in the picture of Paul writing letters in Rome. Mark the differences in the second picture below and color the top picture.





PAUL'S JOURNEY TO ROME

s a summary of the events on the long journey t vorkbook and put them in order below.	to Rome, cut out the pictures at the back of you
1. Paul travels on a ship heading to Rome.	2. The ship that Paul is sailing on is shipwrecked.
3. Everyone onboard swims to the Island of Melita.	Paul is bitten by a snake while laying sticks on the fire.
5. Paul heals people on the Island of Melita.	6. Paul is now a prisoner in Rome.

SUMMARY OF OUR LESSONS

Put an X in the box whether the statements are true or false.

	True	False
Saul was on his way to Cana to heal people when a bright light shined.		
Jesus Christ appeared to Saul on his way to Damascus.		
Saul totally changed his way of life and became a believer of Jesus.		
Paul and Barnabas ran away from the lame man in Lystra.		
The people in Lystra thought Paul and Barnabas were gods.		
Some Jews from Antioch and Iconium came to Lystra to stone Paul.		
Lydia did not want to hear about what Paul was preaching.		
Paul felt sorry for the girl with a sick mind in Philippi and he healed her.		
Paul and Silas were thrown into prison in Philippi.		
Paul was dragged out of the temple in Jerusalem and beaten.		
Silas' niece heard about the secret plan the Jews had to kill Paul.		
The commander wanted to protect Paul and send him away to Caesarea.		
Paul had a nice comfortable ride on a plane to Rome.		
Paul was bitten by a poisonous snake on the Island of Melita.		
Paul finally made it to Rome safely.		







THE FOLLOWING PAGES HAVE ACTIVITIES TO CUT OUT AND USE THROUGHOUT YOUR WORKBOOK.

ITEMS TO CUT OUT AND ATTACH TO PAGES 11, 19



PAUL IN THE BASKET CRAFT

- Color and cut out the picture of Paul in the basket.
- Attach string or yarn to the basket.
- Glue onto the wall on page 11.

LAME MAN CRAFT

- Cut out the head and body piece.
- Cut out the four strips of paper.
- Glue the two short strips for arms and the two longer strips for legs.
- Fold the legs in a zig zag pattern so the lame man can leap for joy!
- Glue the body of the lame man into your workbook on page 19.

	J
]
	J

THIS PAGE IS LEFT DLANK INTENTIONALLY.

ITEMS TO CUT OUT AND ATTACH TO PAGE 28


PHILIPPI SEQUENCING ACTIVITY

- Cut out the pictures below.
- Glue them in order on page 28.














Images from <u>www.freebibleimages.org</u>


THIS PAGE IS LEFT DLANK INTENTIONALLY.

ITEMS TO CUT OUT AND ATTACH TO PAGE 42



PAUL LAYING STICKS ON THE FIRE COLLAGE

- Color and cut out the pictures of Paul and the snake.
- Follow the instructions on page 42.




THIS PAGE IS LEFT CLANK INTENTIONALLY.

ITEMS TO CUT OUT AND ATTACH TO PAGE 45


JOURNEY TO ROME SEQUENCING ACTIVITY

- Cut out the pictures below.
- Glue them in order on page 45.













Images from <u>www.freebibleimages.org</u>