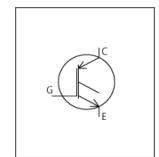


LTspice Model Nch IGBT ROHM RGW60TS65D



Model Information

Model An original macro model based on BSIM3 and Gummel-Poon model

Call Name MDC_RGW60TS65D_LT

Pin Assign 1:G 2:C 3:E

File List Model Library MDC_RGW60TS65D_LT01.lib

Model Report MDC_RGW60TS65D_LT.pdf (this file)

Verified Simulator Version

Note

LTspice version XVII

References

The information which was used for modeling is as follow:

[Data Sheet]

Date/VersionProduct nameCompany name2017.10 - Rev.ARGW60TS65DROHM Co., Ltd.

● Characteristics IcVce[Vge],IcVce[Vge]2,IcVge[Temp],VcesatTemp[Ic],Vce(sa

t) Vge[Ic], Vce(sat) Vge[Ic] 2, SwitchingIcc[Tname], SwitchingRg[Tname], Capacitance Vce[Cname], VgeQg[Vcc], If Vf[Temp], Trr

If, Trrlf2, Qrrlf, Qrrlf2, Switching Waveform, TrrWaveform

Simulation Range

This table shows the range of evaluated simulation range that was not occurs any convergence problems in this area.

Item	Range			Unit
	Min.		Max.	
Collector-emitter voltage (DC)	0	to	650	V
Gate-emitter voltage (DC)	-30	to	30	V
Temperature	-55	to	175	deg C



Model Functions Table

IGBT

O: Implemented

×: Not Implemented

—: Not applicable

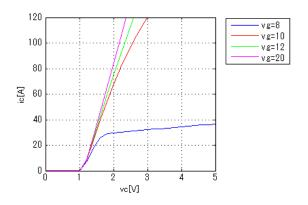
RANK=1

Functions	RANK	Implemented
DC Characteristics(with Temperature)	1	0
Capacitance	1	0
Gate Charge	1	0
Reverse recovery characteristics	1	0
Switching(Typ.) Inductor Load	1	0
trr	1	0



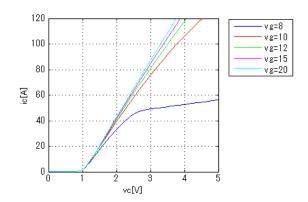
IcVce[Vge]

Temp. = 25deg C



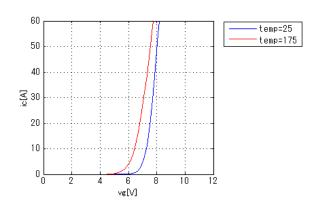
IcVce[Vge]2

Temp. = 175deg C



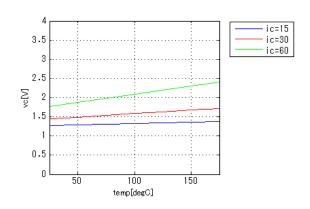
IcVge[Temp]

Vce = 10V



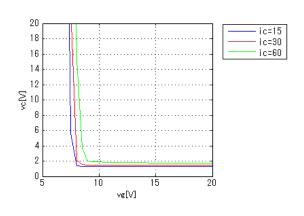
VcesatTemp[lc]

vg = 15V



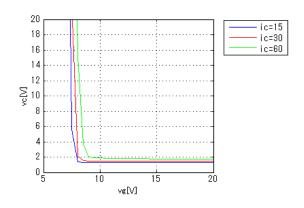
Vce(sat)Vge[lc]

Temp. = 25deg C



Vce(sat)Vge[lc]2

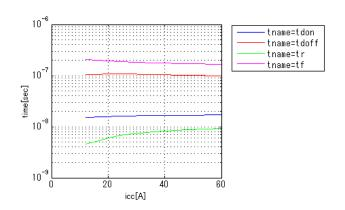
Temp. = 25deg C





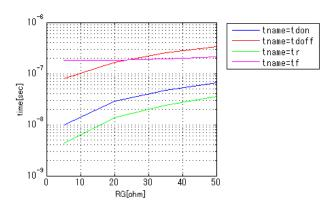
Switchinglcc[Tname]

vgg = 15V, vcc = 400V, RGG = 10ohm, Temp = 175degC



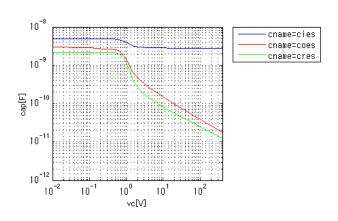
SwitchingRg[Tname]

vgg = 15V, vcc = 400V, icc = 30A, Temp = 175degC



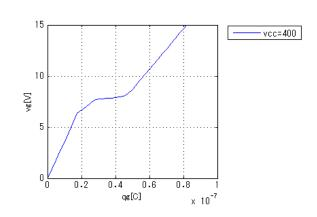
CapacitanceVce[Cname]

freq = 1000000Hz

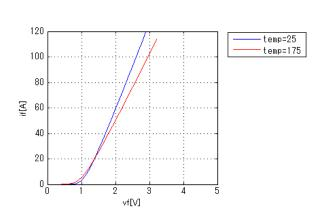


VgeQg[Vcc]

Ic = 30A

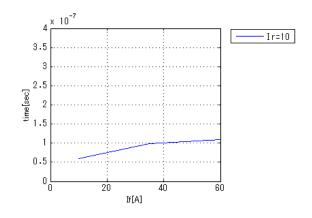


IfVf[Temp]



Trrlf

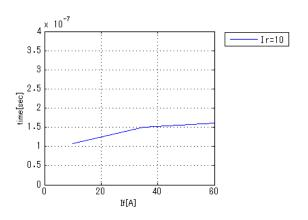
didt = 200A/us, vcc = 400V, temp = 25degC





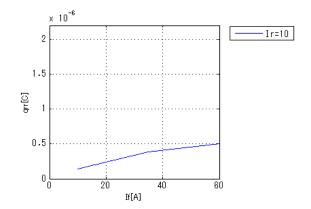
Trrlf2

didt = 200A/us, vcc = 400V, temp = 175degC



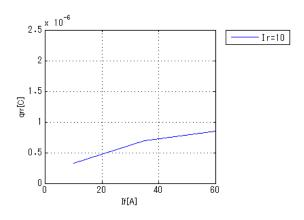
Qrrlf

didt = 200A/us, vcc = 400V, temp = 25degC



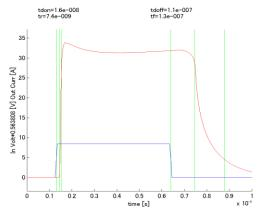
Qrrlf2

didt = 200A/us, vcc = 400V, temp = 175degC



Switching Waveform (Blue: INPUT Red: OUTPUT)

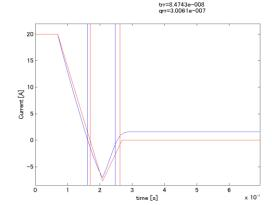
vgg = 15V, vcc = 400V, RGG = 10ohm, Temp = 175degC, Ic = 30A





Trr Waveform (Red : Datasheet Blue : Simulation)

didt = 200A/us, vcc = 400V, if = 20A, ir = 7.7A





DISCLAIMER

- 1. This SPICE (Simulation Program with Integrated Circuit Emphasis) model and its content (the "Contents") are copyright of MoDeCH Inc. All rights reserved. Any redistribution or reproduction of any or all part of the Contents in any form is prohibited without express written permission made by MoDeCH Inc.
- MoDeCH Inc. as licensor (the "Licensor") hereby grants to you, as licensee (the "Licensee"), a nonexclusive, non-transferable license to use the Contents as long as you abide by the terms and conditions of this DISCLAIMER.
- 3. The Licensee is not authorized to sell, loan, rent and redistribute or license the Contents in whole or in part, or in modified form, to anyone.
- 4. The Licensor shall in no way be liable to the Licensee or any third party for any loss or damage (including ,but not limited to, lost profits, or other incidental, consequential, or punitive damages), however caused (including through negligence) which may be directly or indirectly suffered from, arising out of, or in connection with, any use of the Contents.
- 5. Notwithstanding anything contained in this DISCLAIMER, in no event shall Licensor be liable for any claims, damages or loss which may arise from the modification, combination, operation or use of the Contents with the Licensee's computer programs.
- 6. The Licensor does not warrant that the Contents will function in any environment.
- 7. The Contents may be changed or updated without notice. MoDeCH Inc. may also make improvements and/or changes in the products, pricing and/or the programs related to the Contents at any time without notice.



MoDeCH Inc.

Head Office

Location: 5-15 Yokoyama-cho, Hachioji-Shi, Tokyo 192-0081, Japan

Tel:+81-42-656-3360

E-Mail:model-on-support@modech.co.jp

URL:http://www.modech.com/en/