Waterway Econo Flo Pumps **Energy efficient... designed with** economy and ecology in mind.

The Econo Flo Series of Waterway pumps offers a wide range of technology and performance suited to every pool need. Designed and manufactured in the USA, these pumps feature the quality, reliability and value of the highest American standards. Econo Flo pumps are the right choice for the best in pool efficiency and economy.

Waterway Econo Flo Pumps can save up to 90% on your pump energy cost while keeping your pool water cleaner, clearer and healthier.

The most efficient pool pump is the one that runs smartest at the minimum speed needed to get a job done. That's exactly what a Waterway Econo Flo Variable-Speed pump can do for you, making it **the superior choice** for energy-conscious pool owners.

When using the low speed mode of Waterway Econo Flo Variable-Speed pumps, the water moves slower and thereby **reduces the friction** in the system piping. Reduced friction decreases the system back pressure and as a result the **pump motor works less**.

A motor working less uses less energy. That's because it only takes a small amount of energy to keep water moving in a pool after the pump has been started. Remember, the faster you filter your pool the more energy you will use. Filter slowly and for a longer period per day and you can save up to 90% on

your current electric pool costs while enjoying cleaner, clearer and healthier pool water.



for you, good for the environment. Naterway Econo Flo pumps provide savings of money and natural resources by allowing automatic adjustment or the most efficient performance



2200 East Sturgis Road, Oxnard CA 93030 Phone 805.981.0262 • Fax 805.981.9403 waterway@waterwayplastics.com • www.waterwayplastics.com





Econo Flo SENSES

Quality Variable-Speed Pumps designed with economy & ecology in mind.

Designed Engineered & Manufactureo in the USA



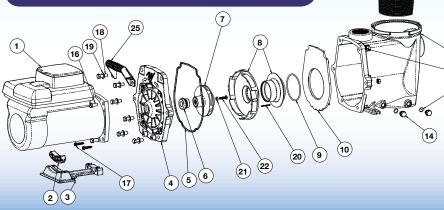


2.7 HP

FEATURES:

- Provides impressive savings up to 90% on your energy bill. Can save up to \$1,500 per season*
- May be eligible for rebates from your local power utility**
- Pump is pressure testable up to 50 PSI
- User-Friendly programming
- Optional off-board mounting of controls.
- Ability to install and program additional load (booster pump, chlorine generator)
- Display is easy to view in any light
- 2" Swivel Union (included) & 2" FPT
- Super quiet operation with built-in freeze protection
- Adjustable Base (included) Easy replacement for most brand pumps
- Compliant with all energy legislation. Meets Title 20 & Title 24 regulations

* This estimate is based on a 25,000 gallon swimming pool and comparing a traditional single speed pump running 8 hours per day with 1.8 turnover per day with the Waterway Variable Speed pump operating at one turnover per day. Actual saving may vary based on plumbing size and length, hours of operations, local electricity rate, etc. Visit your local power utility company's website for details on available rebates



(15)-

Part #: ECONO-VSA Model #: ECONO-VSC **2-Piece Lid**

Assembly for improved access & serviceability!

Part #: ECONOVSA-165 Model #: ECONOVSC-165



Both Econo Flo Variable Speed Pumps are Energy Star Approved.


ENERGY STAR is a U.S. Environmental Protection Agency (EPA) voluntary program that helps businesses and individuals save money and protect our climate through superior energy efficiency.

Econo Flo Series - 2.7 HP – Performance Curves

NEWA

2 Swivel Union Assemblies!

Both pumps come complete with 2 Swivel Unions... great for precise alignment and plumbing versatility.



22 **819-4360**

23 319-3228

24 319-3270

25 319-1700

26 820-0016

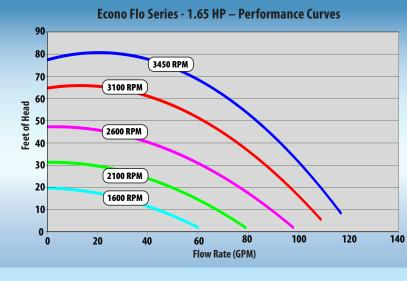
6" Trap Lid

Handle

Hex

6" Trap Lid Nut

319-4100 6" Trap Lid Assy



1	350V120	Motor, 56 Frame 1.65HP Variable Speed	
2	672-1350	Neoprene Motor Support Strip	
3	319-1500	Motor Base	
4	311-1450	Volute Faceplate	
5	806-1400	Gasket, Faceplate	
6	319-3080	Pump Seal Set - Viton	
7	310-7420	Champion 2 HP Full 2.5 HP UPR Impeller Assy	
8	310-7470	Diffuser Assembly	
9	805-0238	0-Ring-238	
10	319-1420	Diffuser Plate, Champion Pump	
11	805-0436	O-Ring, 6" Trap Lid	
12	315-1400	Pump Housing, Mini SVL	(1)
13	805-0112	O-Ring, Pump Drain Plug	Q
14	715-1201	3/8" Quarter Slot Plug (SD Wet End)	
15	319-1430	Basket Assembly, Champion Pump	
16	819-0035	Bolt 3/8" x 7/8" (16)	
17	819-0013	Screw Slot Hex Washer 1/4" x 1 1/4"	
18	819-0020	Mach. Hex Screw 3/8-16 x 1 1/4"	
19	820-0017	3/8" Flat Washer Type B, Pool Pumps	
20	819-0018	#4-40 UNCS Bolt Schs	e
21	711-4300	Washer, Impeller	
22	819-4360	Screw Phil. Pan Head Left Hand 1/4-20 x 1"	
23	319-3228	6" Trap Lid 319-4100 6" Trap Lid Assy	
24	319-3270	6" Trap Lid Nut	
25	319-1700	Handle	
26	820-0016	Hex	



Built-in Programmable





FEATURES:

- Maximum 1.65HP
- Timer Mode

Full Variable Speed (600-3450 RPM)

- Freeze Protection
- Program Memory Back-up
- Keypad Lockout Feature
- 2" Swivel Union (included) & 2" FPT

• Adjustable Base (included) – Easy replacement for

most brand pumps

(10)

(9) (20)

22

(21)



ഫില

(17)

(2)(3)

456



Built-in Programmable