
Plié Drawers by FROM INDUSTRIAL DESIGN



The Plié Drawers are the latest adition to the Plié Shelving System range. You can upgrade any existing configuration of the Plié System with either the Single Drawer or the Double Drawer unit. All drawers have an integrated mechanical slide with soft closing.

Dimensions and Variations

Double Drawer 120 cm

ref. 1508.120.00.



Single Drawer 120 cm

ref. 1509.120.00




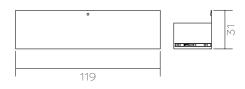
Double Drawer 90 cm

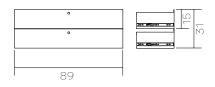


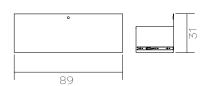
Double Drawer 120 cm











UTIL

This is Util Lda Rua do Giestal 37B 1300-275 Lisboa Portugal

Tel: +351 919 975 119
Web: www.thisisutil.com
Email: contact@thisisutil.com

Materials

- Aluminum
- Stainless Steel Screws
- Aluminium rivets
- Rubber profile for the feet

Colors and Finishes

Powder coated with fine texture or Smooth matt finish

Jet Black Fine Texture
 Light Grey Fine Texture
 Gold Matt
 Pink Matt
 Midnigh Blue Fine Texture
 Beige Fine Texture
 Traffic Red
 RAL 9005 Matt
 RAL 7047 Matt
 Smooth finish
 RAL 5008
 RAL 1019 Matt
 RAL 3020

Care and Maintenance

 Always clean with a damp cloth with no solvents.

Shipping

- The Plié Drawers are shipped in a corrugated box over a pallete via Freight.

Assembly

- All drawers are easily installed on a new or existing Plié unit.
- It is not necessary to disassemble your existing
 Plié unit in order to instal the drawers.
- All required tools are included for the assembly alongside an easy step by step instructions manual.

UTIL

This is Util Lda Rua do Giestal 37B 1300-275 Lisboa Portugal

Tel: +351 919 975 119
Web: www.thisisutil.com
Email: contact@thisisutil.com