Specifications Cottagewood

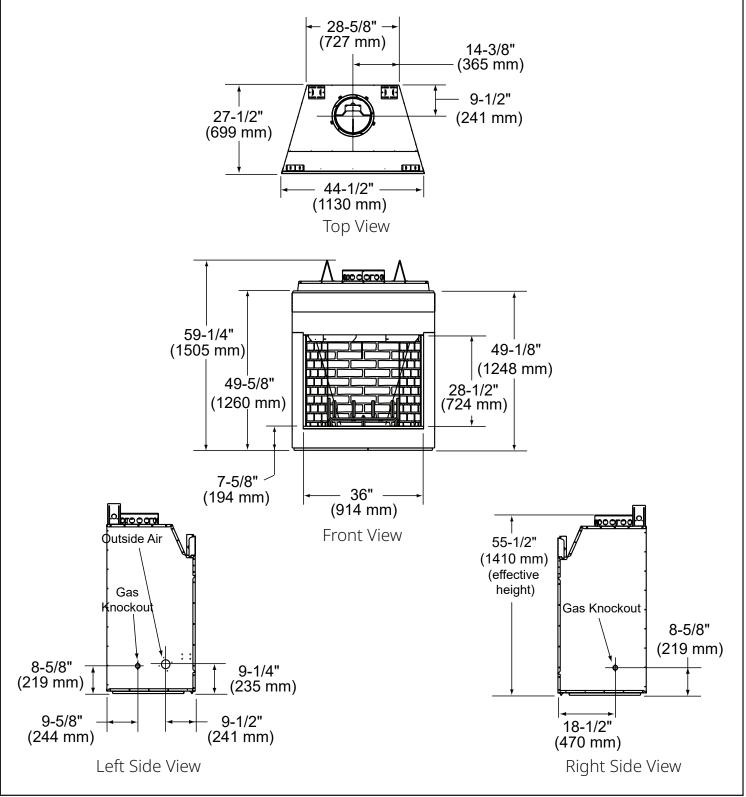


Please consult the manufacturer's installation manual for all details and requirements before making a final design layout decision.

Cottagewood 36" Outdoor Wood Fireplace

30 Outdool Wood Fileplace

| MODEL | | FRONT WIDTH | | BACK WIDTH | | HEIGHT | | DEPTH | | FIREBOX OPENING |
|-------|-------------|-------------|---------|------------|---------|---------|---------|---------|---------|-----------------|
| | ODCTGWD-36 | Actual | Framing | Actual | Framing | Actual | Framing | Actual | Framing | 36" x 28-1/2" |
| | ODCTGWD-36H | 44-1/2" | 45-1/2" | 28-5/8" | 45-1/2" | 59-1/4" | 59-3/4" | 27-1/2" | 28" | |

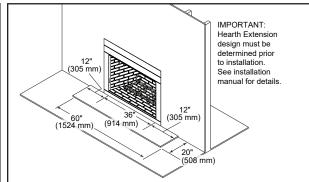


Specifications Cottagewood

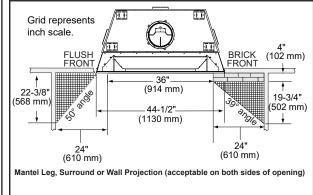
APPLIANCE LOCATION

In an exterior chase or projecting into a garage Across a corner __ 60-1/8"__ (1527 mm) 28" (711 mm) 19-3/8" (492 mm) 45-1/2" (1156 mm) 53-1/2"* (1359 mm) (610 mm) 45-1/2"/ (1156 mm) / 85" (2159 mm) 42-1/2" (1080 mm) (711 mm) . 24". (610 mm) 1/2" 53-1/2"* - (1359 mm) 53-1/2"* (1359 mm) (13 mm) __45-1/2"_ (1156 mm) 48 in. (1219 mm) 28" (711 mm) 45-1/2" (1156 mm) 24" (610 mm) Along a wall As a room divider *8" (203 mm) extra space included for outside air connection. If outside air duct has no bend, this dimension

HEARTH EXTENSION

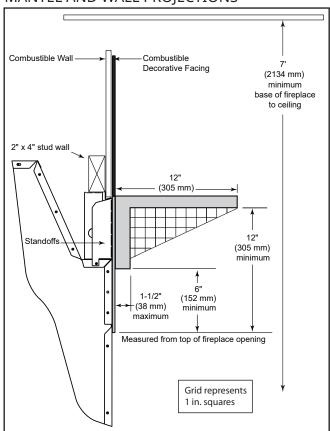


SIDEWALLS/SURROUNDS

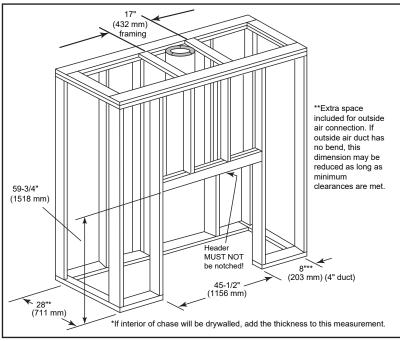


MANTEL AND WALL PROJECTIONS

may be reduced as long as minimum clearances are met.



FRAMING DIMENSIONS



| PRODUCT LI | PRODUCT LISTING CODES | | | | |
|------------|-----------------------|--|--|--|--|
| US | UL127 | | | | |
| CAN | ULC-S610-M87 | | | | |

Product information provided is not complete and is subject to change without notice. Product installation must adhere strictly to instructions accompanying product to avoid risk of fire and potential injury.

Additional information can be found online at www.fireplaces.com



