# Firebox Collection XL Firebox SS





Black

#### **Included Accessories**

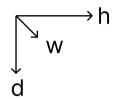






# Firebox Collection XL Firebox SS

















Dimensions	Fuel	Heats on Average	Fuel	Thermal Output	Approx.	Minimum Room
H x W x D mm/in	Capacity	(indoors)	Consumption	Net (MAX)	Burn Time	Size (per burner)
658 × 1300 × 376 25.8 × 51.2 × 14.8	10L	Over 93m² [1,001 ft²]	0.51L per hour	27,000 BTU/h 7.9 Kw	19 hours	150 sq. ft.

#### **Awards**

2010 Winner Outdoor Hearth Products Vesta Awards

## **Application**

**Indoor & Outdoor** 

#### **Burner Colour**



Stainless Steel



Black

### **Materials**

Brushed Stainless Steel Internal Frame

8mm Tempered Glass

#### **Burner Size**

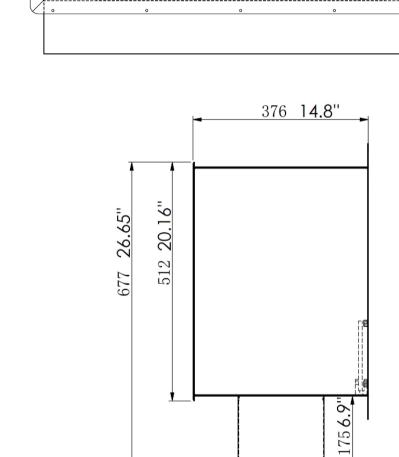
38" Burner

## **Fuel Type**

**Bio Ethanol Fuel** 

# Other

- Double Walled Design
- Fully Insulated
- 304 Stainless Steel Firebox Construction

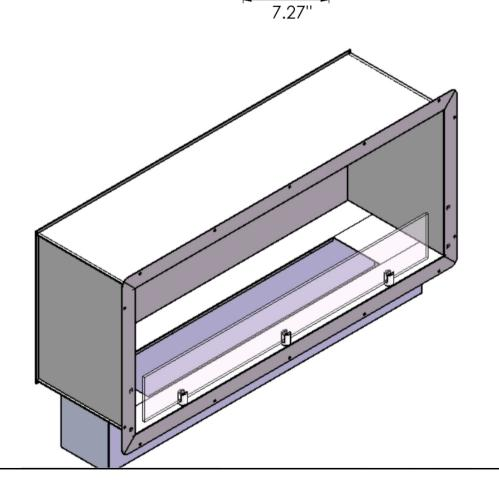




Global Compliance
All burners are UL Listed in accordance with ANSI/
UL1370 in the USA and comply with the ACCC Safety
Mandate for Australia.



Lifetime Warranty



184.6

#### FOR MORE INFORMATION PLEASE REFERENCE THE CLEARANCE & INSTALLATION MANUAL

\*Dimensions may vary by 2% (plus or minus) due to material attributes. Template not provided. The Bio Flame recommends using the actual fireplace or burner model when making final cut out

