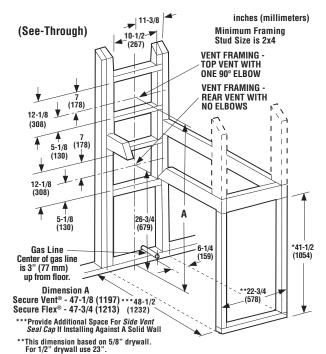
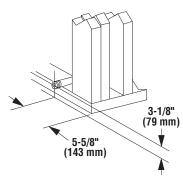
LIBRA 40ST

Appliance Specifications

Framing Dimensions

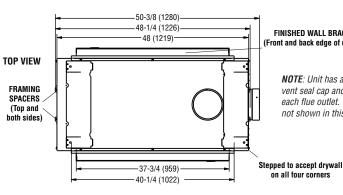
DIRECT-VENT FIREPLACES





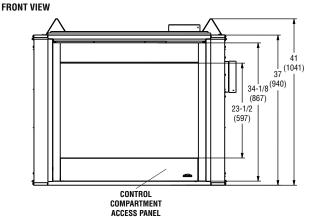
Route a 1/2" (13 mm) gas line to the right side of the appliance as shown

*This dimension can be reduced to 41"(1042 mm). This results in 0" (0 mm) clearance between framing and unit framing spacers. (The 41-1/2" dimension permits easier fireplace installation, if unit is installed after framing is erected).



FINISHED WALL BRACKET (Front and back edge of unit top)

> NOTE: Unit has a factory-installed vent seal cap and vent cover plate in each flue outlet. The vent seal cap is not shown in this figure.



FIREPLACES

27-3/4 (705) 23-7/8 (607) DETAIL OF FINISHED WALL BRACKET (1041) GAS INLET **FLUE SIDE VIEW** 2 (51)-**ELECTRICAL**

Inches (millimeters)

INLETS

NOTE: DIAGRAMS & ILLUSTRATIONS NOT TO SCALE.

Page 1 of 2

Fireplace Dimensions

P/N 900661-00, REV. NC, 04/2016

Product Reference Information					
Cat. No.	Model	Shipping Weight	Shipping Volume		
F1585	Libra 40STDMN	291 lbs.	42.0 cu.ft.		
F1586	Libra 40STDMP	291 lbs.	42.0 cu.ft.		
F1587	Libra 40STDEN	291 lbs.	42.0 cu.ft.		



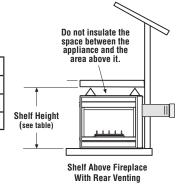


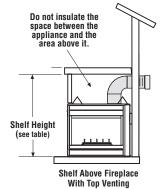
Report No. 14-171

These appliances comply with National Safety Standards and are tested and listed by PFS to ANSI Z21.88 (in Canada, CSA-2.33), and CAN/CGA-2.17-M91, latest editions, in both USA and Canada, as vented gas fireplace heaters.

Model	Combustible Shelf Height - Inches (millimeters)				
	Rear Vent - Straight Out the Back		Top Vent - with One 90° Elbow		
	Secure Vent®	Secure Flex®	Secure Vent	Secure Flex	
Libra 40ST	41-1/8 (1045)	41-1/8 (1045)	53-7/8 (1368)	55-5/8 (1413)	

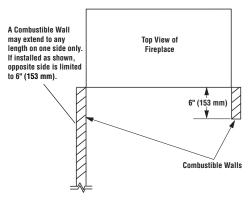
Inches (millimeters)

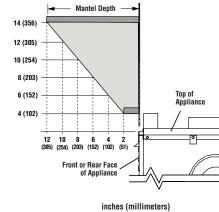


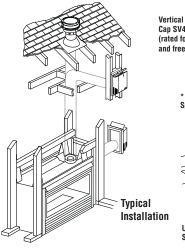


Minimum Clearances Inches (millimeters)				
Back & Sides	1/2 (13) 0 (0) from Spacers or Dimples			
Top Spacers	0 (0)			
Floor	0 (0)			
From Bottom of Unit To Ceiling	64 (1626)			
Vent	3 (77) Top* / 1 (26) Sides & Bottom			
Service Clearances - Feet (meters)				
Front, Back & Sides	3 feet (0.9 meters)			

*NOTE: 3" (77 mm) above any horizontal/inclined vent component.

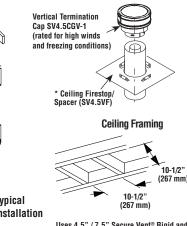




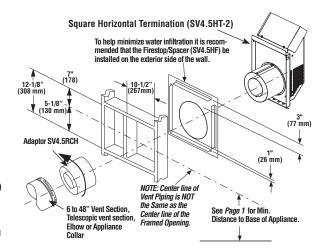




Printed in U.S.A. © 2016 Innovative Hearth Products P/N 900661-00 REV. NC 04/2016



Uses 4.5" / 7.5" Secure Vent® Rigid and Secure Flex® Direct-Vent Components



Specifications and clearances are subject to change without notice. Refer to Installation Manual before installation of these appliances for updated dimensions and instructions.

Page 2 of 2

