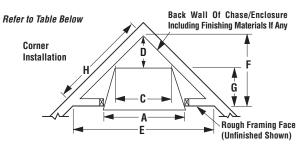
VENT-FREE FIREBOXES

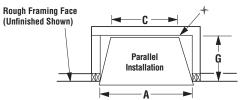


Dim.	Atlas36ZP2 & Atlas36ZP3	Atlas42ZP2 & Atlas42ZP3				
Α	42-1/4" (1073)	48-1/4" (1226)				
В	44-1/4" (1124)	44-1/4" (1124)				
С	23-5/8" (600)	29-5/8" (753)				
D	11-1/4" (286)	14-1/4" (362)				
E	63-1/2" (1613)	69-1/2" (1765)				
F	31-3/4" (807)	34-3/4" (883)				
G	20-1/2"(521)	20-1/2"(521)				
Н	44-1/2" (1131)	49-1/8" (1248)				

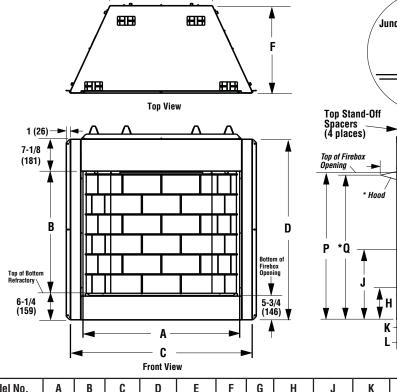
Header

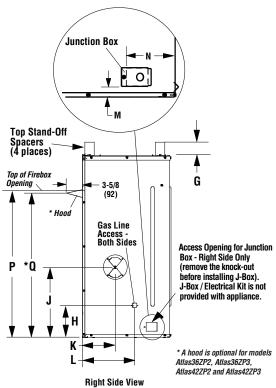
B

A



Ε





Model No.	Α	В	С	D	E	F	G	Н	J	K	L	M	N	Р	*Q
ATLAS36ZP2 &	36	28	41-3/4	41-1/4	23-1/2	20	3	8-3/8	15-7/8	7-1/2	12	1-3/8	5-1/2	34-3/8	33-5/8
ATLAS36ZP3	(914)	(711)	(1061)	(1048)	(597)	(508)	(76)	(213)	(403)	(190)	(305)	(35)	(140)	(874)	(854)
Atlas42ZP2 &	42	28	47-3/4	41-1/4	29-1/2	20	3	8-3/8	15-7/8	7-1/2	12	1-3/8	5-1/2	34-3/8	33-5/8
Atlas42ZP3	(1067)	(711)	(1213)	(1048)	(749)	(508)	(76)	(213)	(403)	(190)	(305)	(35)	(140)	(874)	(854)

Diagrams, illustrations and photographs are not to scale. Consult installation instructions. Product designs, materials, dimensions, specifications, colors, and prices are subject to change or discontinuance without notice.

NOTE: DIAGRAMS & ILLUSTRATIONS ARE NOT TO SCALE.





⁺ Back wall of chase/enclosure including finishing materials if any.

Cat. No.	Model	Ship. Weight (lbs)	Shipping Volume
F0391	Atlas 36ZP2	180 lb.s	22.9 Cu. Ft.
F0392	Atlas 36ZP3	180 lb.s	22.9 Cu. Ft.
F0393	Atlas 42ZP2	207 lb.s	28.6 Cu. Ft.
F0394	Atlas 42ZP3	207 lb.s	28.6 Cu. Ft.

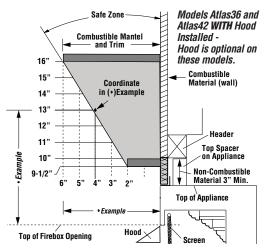
Listing Information



Report No. F14-168

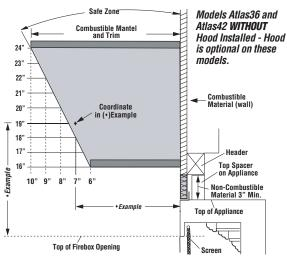
These appliances comply with National Safety Standards and are listed by PFS Corporation to ANSI Z21.91 Ventless Firebox Enclosures for Gas-Fired Unvented Decorative Room Heaters and is approved for use with appliances listed to ANSI Z21.11.2 decorative type unvented room heaters.

Mantels - WITH Hood



◆ EXAMPLE: If you choose to install a mantel that projects 4", you will need to install it so that the bottom of the mantel and trim is approximately 13" or more above Firebox opening (see coordinate in shaded area above).

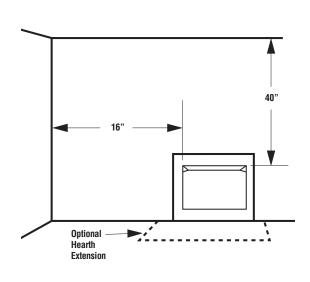
Mantels - WITHOUT Hood

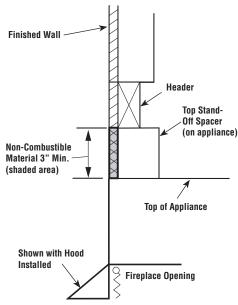


•EXAMPLE: If you choose to install a mantel that projects 7", you will need to install it so that the bottom of the mantel and trim is approximately 19" or more above Firebox opening (see coordinate in shaded area above).

Wall Above Appliance

Side Wall and Ceiling





Printed in U.S.A. @ 2016 Innovative Hearth Products P/N 900668-00 REV. NC 05/2016

