

- SELECT DESIRED GAS:

 NATURAL GAS
 PROPANE

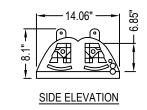
 SELECT DESIRED FINISH:

 MARINE GRADE ALUMINUM REFLECTORS,
 BURNER END CAP, SERVICE COVER AND
 EXHAUST END CAP

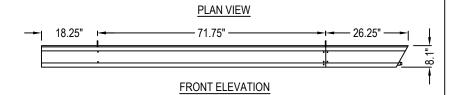
 BLACK CANOPY REFLECTORS. BLACK,
 BURNER END CAP, SERVICE COVER
 AND EXHAUST END CAP

 316 MARINE GRADE STAINLESS
 REFLECTORS, BURNER AND EXHAUST
 END CAP, SERVICE COVER
- 1.14" TO GAS

 SET OF THE SET OF T







TECHNICAL SPECIFICATIONS:

- 316 MARINE GRADE STAINLESS HANGARS
- ALUMINUM DECORATIVE GRILLE
- MANIFOLD PRESSURE:

NG - 3.3" W.C. (HI), 1.5" W.C. (LO) LP - 10.2" W.C. (HI), 4.2" W.C. (LO)

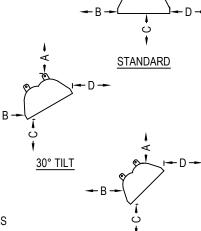
- INLET PRESSURE:

NG - 5" W.C. (MIN), 14" W.C. (MAX) LP - 11.5" W.C. (MIN), 14" W.C. (MAX)

- INLET CONNECTION: 1/2" FEMALE NPT.
- ELECTRIC SUPPLY: 120 VAC, 60 HZ, 1 AMP: 36" CORD WITH GROUNDED 3 PRONG PLUG.
- CONTROL: TWO-STAGE SWITCH PART #EE020 (OPTIONAL).

WARRANTY:

- BURNER AND CONTROLS: 3 YEAR
- HEAT TREATED ALUMINIZED TUBE: 10 YEARS



CLEARANCE TO COMBUSTIBLES		
REFLECTOR CONFIGURATION	DIMENSION	MODEL NO.
		ETS40 - 9'
		23,000/40,000 BTU/HR
STANDARD	Α	4"
	В	18"
	С	54"
	D	18"
30° TILT	Α	6"
	В	4"
	С	42"
	D	30"
45° TILT	Α	8"
	В	4"
	С	40"
	D	38"
BURNER END	4"	
EXHAUST END	6"	

NOTES:

- 1. INSTALLATION TO BE COMPLETED IN ACCORDANCE WITH MANUFACTURER'S SPECIFICATIONS.
- 2. DO NOT SCALE DRAWING.
- 3. THIS DRAWING IS INTENDED FOR USE BY ARCHITECTS, ENGINEERS, CONTRACTORS, CONSULTANTS AND DESIGN PROFESSIONALS FOR PLANNING PURPOSES ONLY.
- 4. ALL INFORMATION CONTAINED HEREIN WAS CURRENT AT THE TIME OF DEVELOPMENT BUT MUST BE REVIEWED AND APPROVED BY THE PRODUCT MANUFACTURER TO BE CONSIDERED ACCURATE.
- 5. CONTRACTOR'S NOTE: FOR PRODUCT AND COMPANY INFORMATION VISIT www.CADdetails.com/info AND ENTER REFERENCE NUMBER 5029-021.



EVENTUBE

EVENTUBE HIGH OUTPUT SLIM LINE: MODEL ETS40 - 23,000 BTU/HR (LO) AND 40,000 BTU/HR (HI) - 9 FT. FOR BOTH NG AND LP

45° TILT

5029-021 REVISION DATE 03/06/2020