
# Burner Collection



## 24" Burner



Black

#### **Included Accessories**

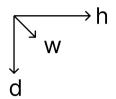






## Burner Collection 24" Burner





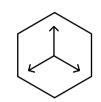












Dimensions	Fuel	Heats on Average	Fuel	Thermal Output	Approx.	Minimum Room
H x W x D mm/in	Capacity	(indoors)	Consumption	Net (MAX)	Burn Time	Size (per burner)
114 × 630 × 216 4.5 × 24.8 × 8.5	8.0L	Over 79m² [850 ft²]	0.27L per hour	21,500 BTU/h 6.3 Kw	4-5 hours	150 sq. ft.

#### **Awards**

2010 Winner Outdoor Hearth Products

Vesta Awards

### **Application**

**Indoor & Outdoor** 

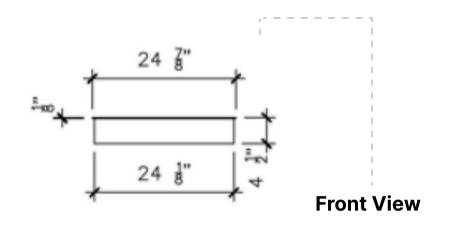
#### **Burner Colour**



Stainless Steel



Black



#### **Materials**

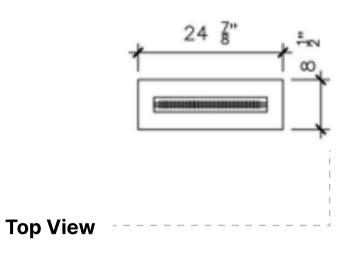
Grade 304 Stainless Steel Construction

### **Approx. Weight**

8 lbs

## **Fuel Type**

**Bio Ethanol Fuel** 



#### Inserting within a firebox setting:

The Bio Flame 24" BURNER can only be fitted into a non-combustible firebox that has minimum clearances of 35"W x 20"H x 14"D.

#### **Custom made fireboxes must:**

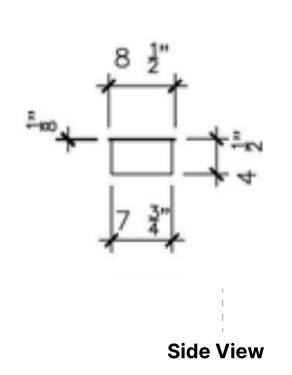
- Be made our of a non-combustible material such as stainless steel
- \*When recessing the tray into a non-combustible base with no firebox, the overhead clearance required is 60"MIN. to the nearest combustible\*



Global Compliance
All burners are UL Listed in accordance with ANSI/
UL1370 in the USA and comply with the ACCC Safety
Mandate for Australia.



Lifetime Warranty



#### FOR MORE INFORMATION PLEASE REFERENCE THE CLEARANCE & INSTALLATION MANUAL

\*Dimensions may vary by 2% (plus or minus) due to material attributes. Template not provided. The Bio Flame recommends using the actual fireplace or burner model when making final cut out

