

SECTION SIX

6-1 FLUSH LOCK 6-2 SLIDE LATCH 6-3 LOCKABLE SLIDE LATCH 6-4 NON LOCKABLE SLIDE LATCH 6-5 PANEL LOCK 6-6 FLUSH PULL RING LATCH





FLUSH LOCK

FEATURES:

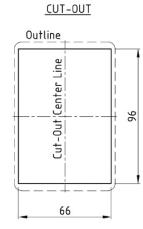
- Flush fitting
- Easy assembly
- Multiple key combinations
 available
- Economically priced

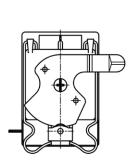
DIMENSIONS:

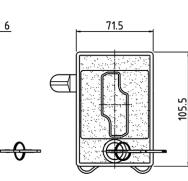
Height	= 105.5mm
Width	= 71.5mm

MATERIAL & FINISH:

Handle	Zinc die, Chrome
	plated
Base	Zinc die, Black powder
	coated
Cam	Mild steel, Zinc plated







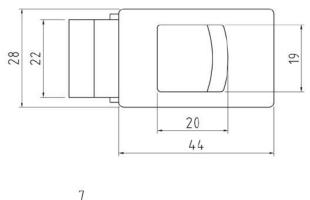


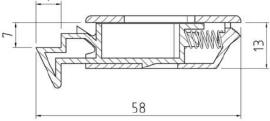
KEY CODE	DIMENSION "A"	HANDEDNESS	PART NUMBER
92268	15mm	RH	ALFR02C
92268	25mm	RH	ALFR02
CL001	15mm	RH	ALFR01C
CL001	25mm	RH	ALFR01
CL001	29mm	RH	ALFR01V

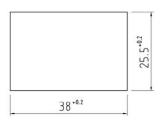




Please note: Selectlok/Selectrix reserves the right to alter designs and dimensions without notice. ©Selectrix Industries Pty Ltd and Selectlok NZ Limited.







CUT-OUT

SLIDE LATCH

FEATURES:

- Suits 0.8mm to 2.3mm door thickness
- 6mm stroke

MATERIAL:

Polyamide



SELECTLOK®

COLOUR

Black - Black

PART NUMBER

PI5142-00-2

Please note: Selectlok/Selectrix reserves the right to alter designs and dimensions without notice. ©Selectrix Industries Pty Ltd and Selectlok NZ Limited.

SECTION 6-2

LOCKABLE SLIDE LATCH

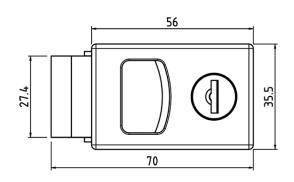
FEATURES:

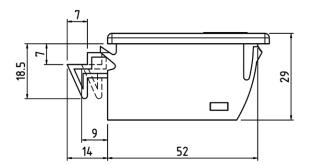
- Suits 0.8mm to 2.3mm door thickness
- 6.5mm stroke

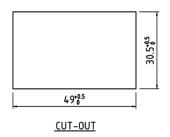
MATERIAL:

Polyamide

**Also available with slam shut while in locked state









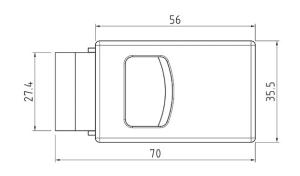
KEY CODE	COLOUR	PART NUMBER
CL001	Black - Black	PI5259-02-01
92268	Black - Black	PI5259-02-02

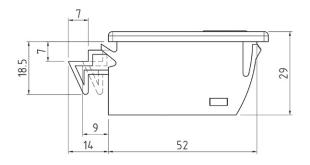
*Other dimension available upon request mog applies

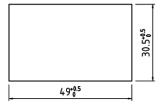




Please note: Selectlok/Selectrix reserves the right to alter designs and dimensions without notice. ©Selectrix Industries Pty Ltd and Selectlok NZ Limited.







<u>CUT-OUT</u>

NON LOCKABLE SLIDE LATCH

FEATURES:

- Suits 0.8mm to 2.3mm door thickness
- 6mm stroke

MATERIAL:

Polyamide



SELECTLOK®

COLOUR

Black

PART NUMBER

PI5303-02

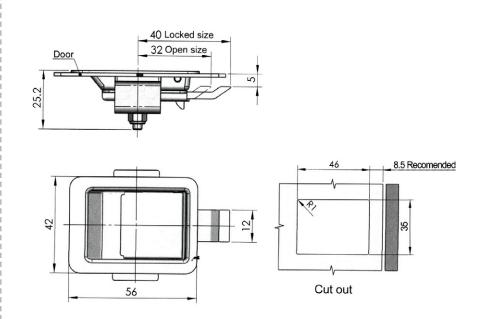
Please note: Selectlok/Selectrix reserves the right to alter designs and dimensions without notice. ©Selectrix Industries Pty Ltd and Selectlok NZ Limited.

SECTION 6-4

PANEL LOCK

MATERIAL:

Wire drawing polished stainless steel





MATERIAL

Stainless steel

PART NUMBER MS866-8

SECTION 6-5

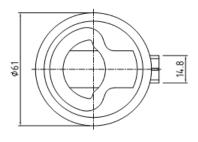


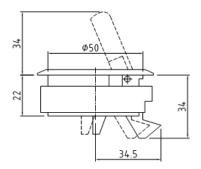
Please note: Selectlok/Selectrix reserves the right to alter designs and dimensions without notice. ©Selectrix Industries Pty Ltd and Selectlok NZ Limited.

FLUSH PULL RING LATCH

MATERIAL & FINISH:

- ABS
- Nylon







SELECTLOK®

DESCRIPTION

Pull ring latch

PART NUMBER

94009

Please note: Selectlok/Selectrix reserves the right to alter designs and dimensions without notice. ©Selectrix Industries Pty Ltd and Selectlok NZ Limited.

SECTION 6-6