RAZORGAGE AUTOMATIC SAW MEASURING SYSTEMS

RAZORGAGE ST-A



BETTER BY DESIGN

Programmable saw stops and pusher systems that have set a new standard for accuracy, repeatability and dependability

RazorGage ST-A Automatic Saw Measuring System

The RazorGage ST-A Android Automatic Saw Measuring System is built using all of the same CNC quality mechanical features used in all our ST configuration positioners, but without the full functionality of the RazorGage Windows application software.

When looking to improve the output and efficiency for your operations, the RazorGage ST-A offers the highest degree of accuracy, repeatability and long-lasting dependability.



FEATURES

- design. Intuitive operation, fraction keys, infinite hot keys
- Email cutlists over a WiFi network or create on-screen
- 5 Year Belt Warranty
- Android interface on our superior positioner Uses the same linear bearings found on CNC machining centers
 - Near zero backlash planetary gearhead & drive pulley
 - Available in stroke lengths up to 60'

System Options & Accessories

- Tables Heavy Gauge, Powder Coated Steel
 - 34.5" to 44.5" in height (adjustable)
 - Surfaces 1/4" Solid PVC, PVC Rollers, Steel Roller
- **Table Attachment Bracket**
- Chop Saw Table Works with all saw brands
- **Basic Stop Extension**



OUR PREMISE

An automatic saw measuring system only benefits your business if you can trust it to position accurately every day.

MECHANICAL FACT

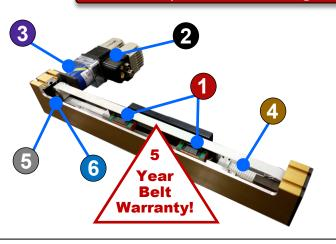
Since most automatic saw measuring systems calculate stop position based on motor rotation, drive component precision is crucial to long term accuracy.

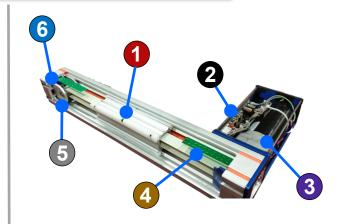
OUR CONCLUSION

- The conclusion is simple the quality of the drive components directly affects return on investment.

RazorGage continually exceeds expectations due to the design and quality of our components.

Compare RazorGage to other Positioners





The RazorGage positioning carriage mounts on two re-circulating ball bearing blocks sliding on a hardened & ground steel rail. Just like you see on CNC machining centers!





Competitor uses plastic strips sliding on aluminum as the positioning carriage bearing.

RazorGage electronics are sealed inside IP54 rated housing impervious to chips.





Electronics sensitive to chips are inadequately protected.

RazorGage utilizes a planetary gearhead with 3 load paths transmitting torque & less than 7 arc minutes of backlash to maximize accuracy.





Spur gear style reducer others use, with 1.2 gear teeth transmitting load, is prone to excessive backlash.

RazorGage uses no sensors for homing or end of travel eliminating the need for failure prone components and wiring.





Contamination sensitive sensors inside the beam require long cable runs around sharp corners.

30 tooth drive pulley used on RazorGages has a larger bend radius increases belt life and twice the teeth to resist tooth shear.





15 tooth pulley competitor uses, has a tighter bend radius reducing belt life and half the teeth to resist tooth shear.

The RazorGage drive pulley is machined to match the belt tooth profile eliminating backlash.

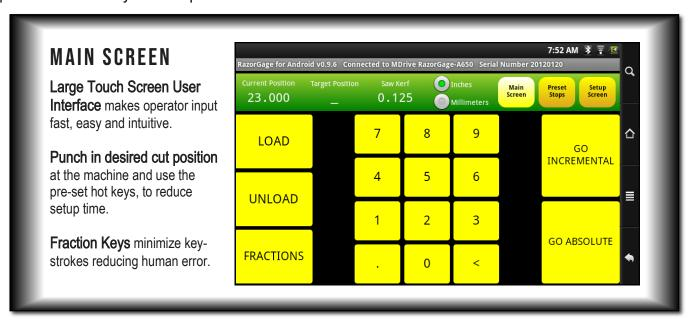


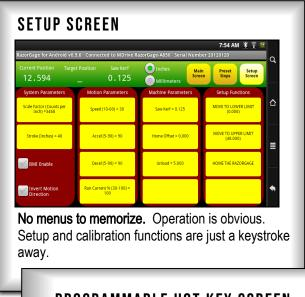


Standard pulleys have 1/64" clearance allowing backlash which reduces accuracy.

RazorGage ST-A Better Software

By taking advantage of the economy, power and reliability of today's Android devices, RazorGage can offer the mechanically superior RazorGage ST-A for about the same price as the less robust, less intuitive products offered by our competitors.







Create your cutlists at the machine or email a cutlist over a WiFi network. The Android has tremendous storage capacity, so you are not limited to saving only small cut lists. Cutlists can also be restored to original quantities after use or even multiplied if you want to make several "kits" of parts at once.

PROGRAMMABLE HOT KEY SCREEN

Unlimited Presets minimize keystrokes reducing human error.

Preset Grid Scaling Slide Bar allows you to easily adjust the Preset button size or change to list view to scroll through your Presets using the swipe feature.





RazorGage ST-A Options / Accessories / Specifications

TABLE OPTIONS



- Height adjusts from 34.5" to 44.5"
- 3 surface options;
 - ⇒ 1/4" Solid PVC Sheet
 - ⇒ PVC Rollers
 - ⇒ Steel Rollers
- Durable powder coat finish

CHOP SAW TABLE



- Height adjusts from 34.5" to 44.5"
- Works with all saw brands
- Durable powder coat finish
- Saw platform adjust to allow perfectly flat transition from table to saw

TABLE ATTACHMENT BRACKET



- Easy to adjust height and front-to-back table position for perfect transition to the work surface and fence
- Secures table to machine to eliminate movement
- Durable finish

BASIC STOP EXTENSION (BSE)

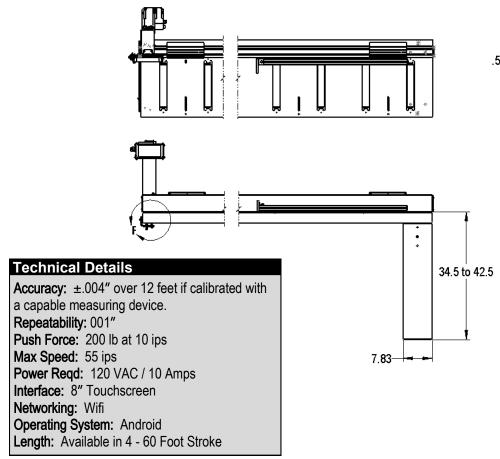


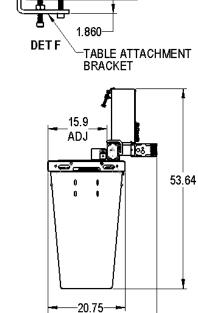
- Allows the material Stop to be adjusted so it extends close to the blade
- Available in 2' to 6' lengths

2.032

Picture shows 2' BSE attached to RazorGage

Space Requirements for ST-A





29.31

