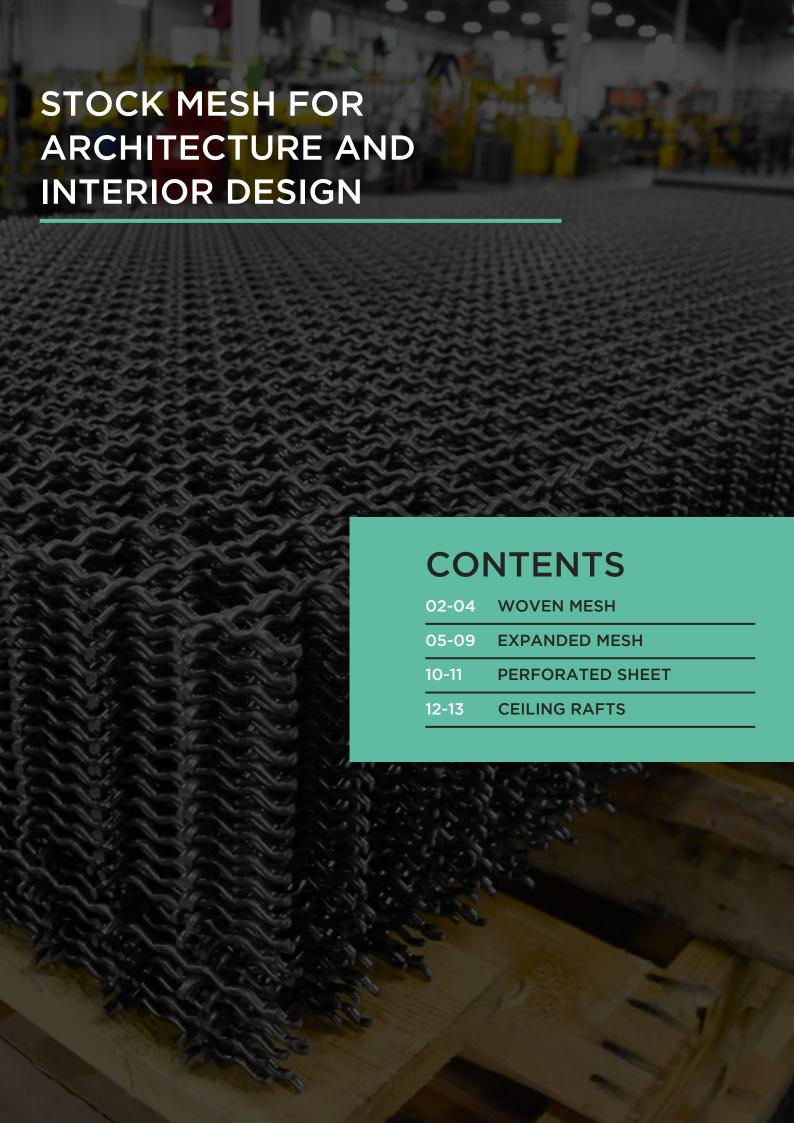
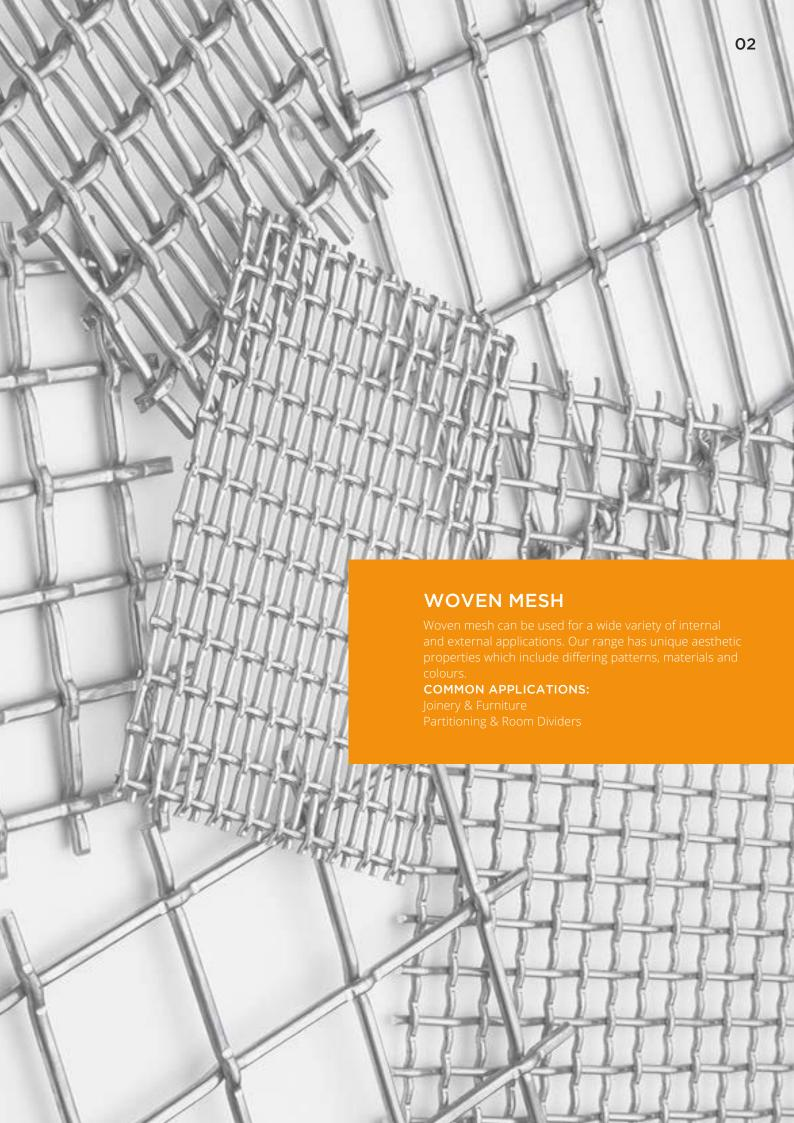


STOCK MESH SOLUTIONS


FOR ARCHITECTURE AND INTERIOR DESIGN







SPZ-52 1000mm(B) x 2400mm (A)




Material: Mild Steel **Finish:** Antique Brass

Aperture: 16mm x 1.8mm

Overall Thickness: 3.6mm

Shape: Rectangle Open Area: 47.2% Weight: 7.27kg/m²

LPZ-71 1000mm (B) x 2400mm (A)




Material: Mild Steel **Finish:** Antique Brass

Aperture: 1.8mm x 8mm Overall Thickness: 3.2mm

Shape: Rectangle Open Area: 44.0% Weight: 6.64kg/m²

M22-104

1000mm (B) x 2400mm (A)



Material: Mild Steel

Finish: Antique Brass

Aperture:

Overall Thickness: 3.6mm

Shape: Diamond Open Area: 78.3% Weight: 2.73kg/m²

S-32 1000mm (B) x 2400mm (A)




Material: Mild Steel
Finish: Antique Brass

Aperture: 3.1mm x 3.1mm **Overall Thickness:** 1.6mm

Shape: Square
Open Area: 25%
Weight: 5.96kg/m²

SJD-21 1050mm (B) x

1630mm (A) 890mm (B) x 1810mm (A)



Material: Mild Steel

Finish: Antique Brass

Aperture: varies

Overall Thickness: 3mm


Shape: Square

Open Area: 45.7%

Weight: 6.69kg/m²

IPZ-25

2000mm (B) x 1000mm (A)



Material: Stainless Steel 304 & Copper

Aperture: 6mm x 2.2mm

Overall Thickness: 2.5mm

Shape: Rectangle Open Area: 53.9% Weight: 4.1kg/m²

S-12

1845mm (B) x 500mm (A)



Material: Mild Steel

Finish: Antique Copper

Aperture: 3.3mm x 3.3mm

Overall Thickness: 3.6mm

Shape: Square

Open Area: 21.6%

Weight: 11.13kg/m²

HEX-25

914mm (B) x 15,200mm (A)

(Roll)



Material: Bronze

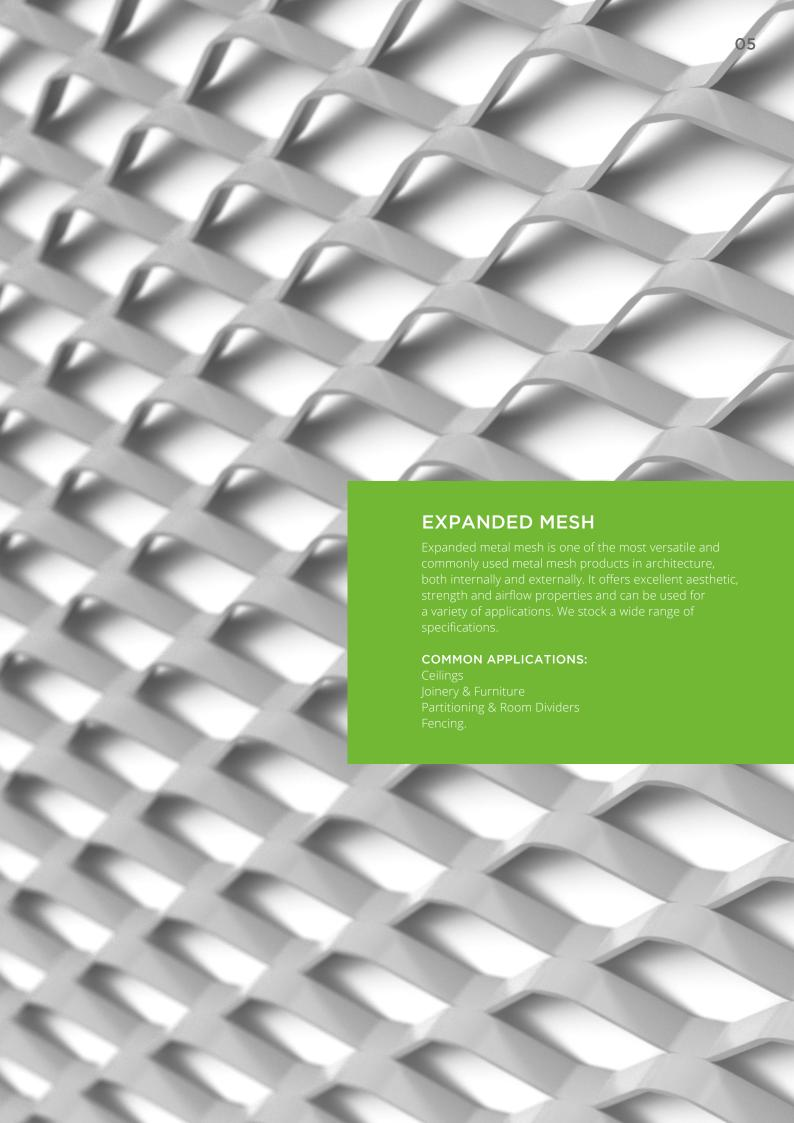
Finish: None (Raw Metal) **Aperture:** 19mm x 14mm

Overall Thickness: 1.5mm

Shape: Hexagonal


Open Area:?

Weight: 0.08kg/m²



Zircon 122S

2440mm (LWD) x 1220mm (SWD) Raised



Material: Mild Steel


LW Dimension: 121.92mm SW Dimension: 31.65mm Strand Width: 3.5mm

Material Thickness: .00mm Overall Thickness: 7mm

Shape: Diamond Open Area: 56% Weight: 4.77kg/m²

Zircon 114

1250mm (LWD) x 2500mm (SWD) Raised




Material: Aluminium

LW Dimension: 114.3mm SW Dimension: 48mm Strand Width: 20mm Material Thickness: 3mm Overall Thickness: 20mm

Shape: Diamond Open Area: 17% Weight: 6.74kg/m²

Zircon 114

1250mm (LWD) x 2500mm (SWD) Raised



Material: Mild Steel

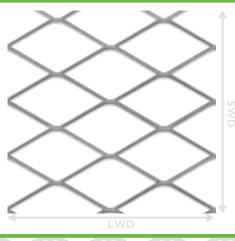
LW Dimension: 114.3mm SW Dimension: 48mm Strand Width: 20mm

Material Thickness: 1.5mm Overall Thickness: 20mm

Shape: Diamond Open Area: 17% Weight: 9.8kg/m²

Zircon 101

2440mm (LWD) x 1220mm (SWD) Raised




Material: Mild Steel

LW Dimension: 101.6mm SW Dimension: 50.8mm Strand Width: 3.35mm Material Thickness: 3mm Overall Thickness: 7mm

Shape: Diamond Open Area: 86% Weight: 3.11kg/m²

Zircon RB35

1250mm (LWD) x 2500mm (SWD) Raised



Material: Mild Steel


LW Dimension: 30.48mm SW Dimension: 10mm Strand Width: 2.5mm Material Thickness: 1.5mm

Overall Thickness: 4mm

Shape: Diamond Open Area: 60% Weight: 4.71kg/m²

Zircon RB25

1250mm (LWD) x 2500mm (SWD) Raised



Material: Mild Steel

LW Dimension: 19.05mm SW Dimension: 8mm Strand Width: 2mm

Material Thickness: 1.2mm Overall Thickness: 3.5mm

Shape: Diamond Open Area: 50% Weight: 4.71kg/m²

Zircon 60

1250mm (LWD) x 2500mm (SWD) Raised



Material: Aluminium


LW Dimension: 60.96mm SW Dimension: 27mm Strand Width: 9.1mm

Material Thickness: 1.5mm Overall Thickness: 11mm

Shape: Diamond Open Area: 33% Weight: 2.95kg/m²

Zircon 60

1250mm (LWD) x 2500mm (SWD) Raised



Material: Mild Steel


LW Dimension: 60.96mm SW Dimension: 27mm Strand Width: 9.1mm

Material Thickness: 1.5mm Overall Thickness: 11mm

Shape: Diamond Open Area: 33% Weight: 8.57kg/m²

Zircon 50

2440mm (LWD) x 1220mm (SWD) Raised




Material: Mild Steel - Hot Dip Galvanised

LW Dimension: 50.8mm **SW Dimension:** 22.58mm Strand Width: 3.12mm Material Thickness: 3mm Overall Thickness: 7.5mm

Shape: Diamond Open Area: 72% Weight: 7.5kg/m²

Zircon 50

2440mm (LWD) x 1220mm (SWD) Raised




Material: Mild Steel

LW Dimension: 50.8mm SW Dimension: 22.58mm Strand Width: 3.12mm Material Thickness: 3mm Overall Thickness: 7.5mm

Shape: Diamond Open Area: 72% Weight: 6.52kg/m²

Zircon 50

2500mm (LWD) x 1250mm (SWD) Raised




Material: Aluminium

LW Dimension: 50.8mm **SW Dimension:** 22.58mm Strand Width: 3.12mm Material Thickness: 3mm Overall Thickness: 7.5mm

Shape: Diamond Open Area: 72% Weight: 2.25kg/m²

Zircon 25

1250mm (LWD) x 2500mm (SWD) Raised



Material: Mild Steel


LW Dimension: 25.4mm **SW Dimension:** 13.5mm Strand Width: 3mm

Material Thickness: 0.9mm Overall Thickness: 3.5mm

Shape: Hexagonal Open Area: 55% Weight: 3.15kg/m²

Zircon 38

1250mm (LWD) x 2500mm (SWD) Raised



Material: Mild Steel

LW Dimension: 38.1mm


SW Dimension: 14mm **Strand Width:** 3mm

Material Thickness: 3mm Overall Thickness: 6mm

Shape: Diamond Open Area: 57% Weight: 9.94kg/m²

Zircon 19

1250mm (LWD) x 2500mm (SWD) Raised



Material: Aluminium


LW Dimension: 19.05mm SW Dimension: 7.43mm Strand Width: 1.7mm

Material Thickness: 0.9mm
Overall Thickness: 3mm

Shape: Diamond Open Area: 54% Weight: 1.12kg/m²

Zircon 19

1250mm (LWD) x 2500mm (SWD) Raised



Material: Mild Steel

LW Dimension: 19.05mm SW Dimension: 7.43mm Strand Width: 7.1mm


Material Thickness: 0.9mm

Overall Thickness: 3mm

Shape: Diamond Open Area: 54% Weight: 3.23kg/m²

Zircon 10

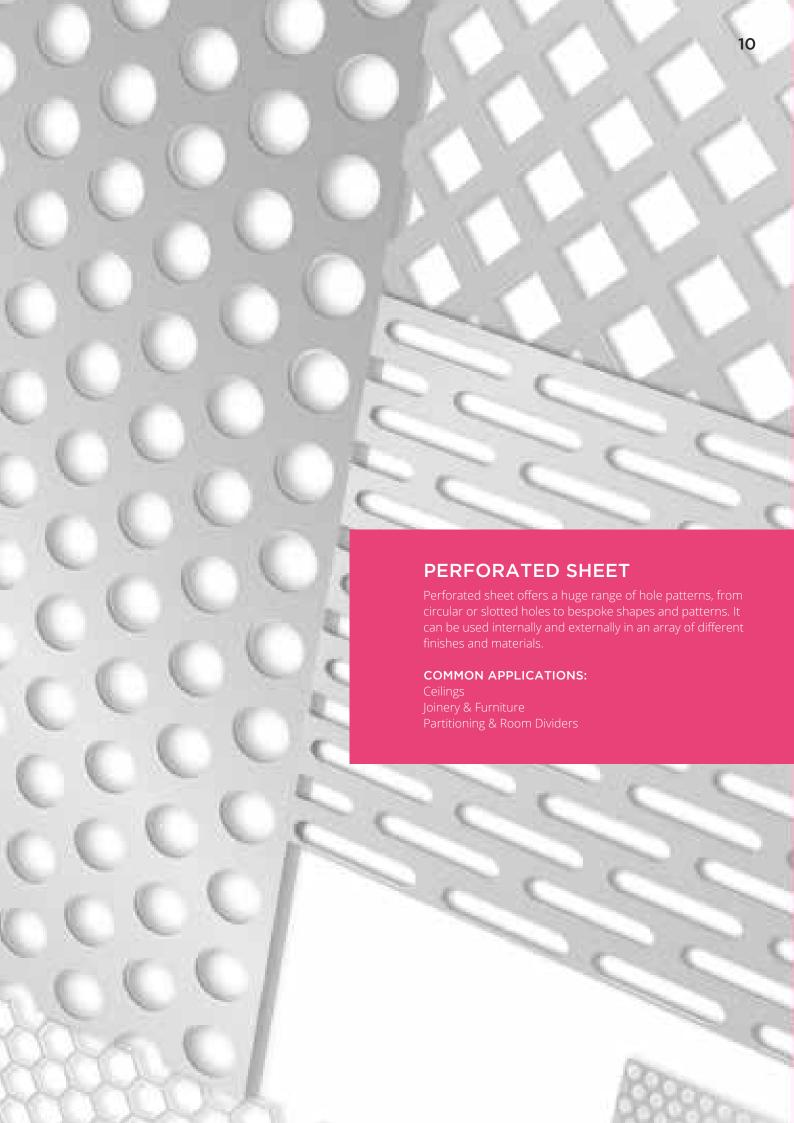
1250mm (LWD) x 2500mm (SWD) Raised



Material: Mild Steel

LW Dimension: 1060.96mm SW Dimension: 5.64mm Strand Width: 1.55mm Material Thickness: 0.9mm Overall Thickness: 2.2mm

Shape: Diamond Open Area: 45% Weight: 4.3kg/m²



H6 T6.7

1000mm x 2000mm


Material: Mild Steel

Hole Size: Hexagonal 6mm Hole Pitch: Triangle 6.7mm Material Thickness: 1mm

Open Area: 80% Weight: 4.71kg/m²

R3 T5

1250mm x 2500mm 2 Side Nominal Border



Material: Aluminium


Hole Size: Round 3mm

Hole Pitch: Triangle 5mm Material Thickness: 2mm

Open Area: 32% Weight: 3.6kg/m²

R5 T8

1250mm x 2500mm 4 Side Nominal Border



Material: Aluminium


Hole Size: Round 5mm Hole Pitch: Triangle 8mm

Material Thickness: 2mm

Open Area: 35% Weight: 3.5kg/m²

R10 T15

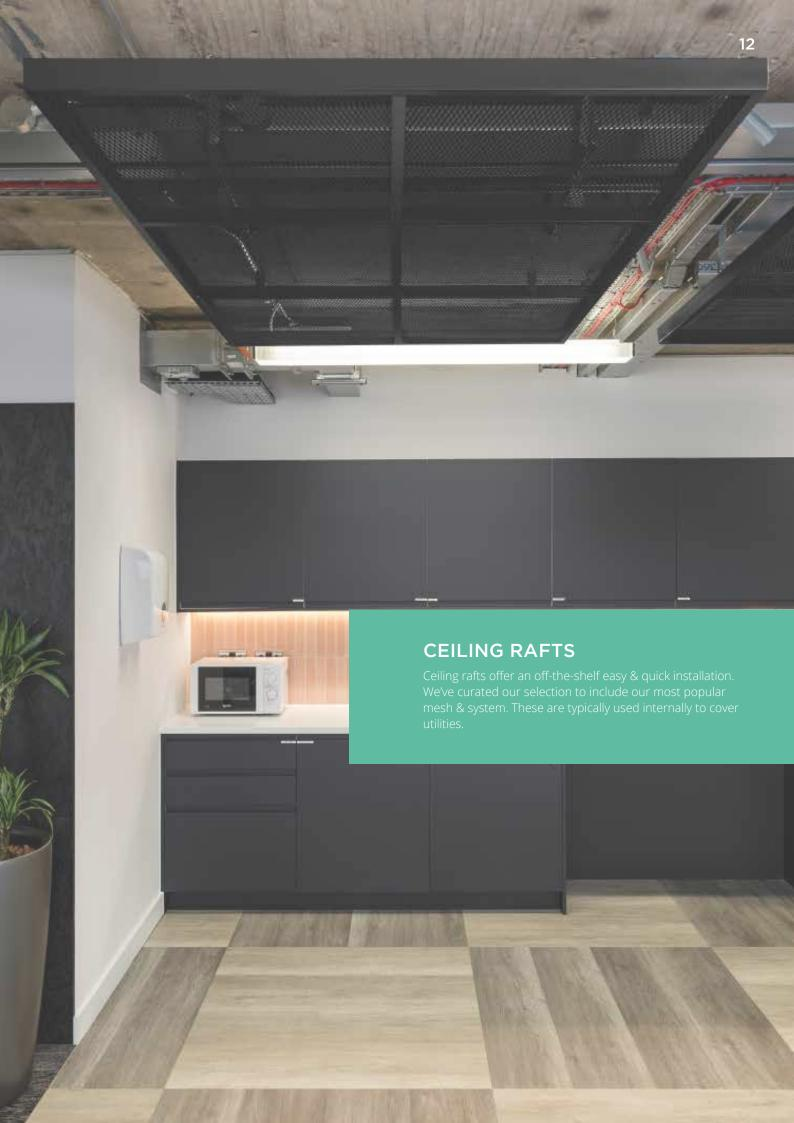
1250mm x 2500mm 4 Side Nominal Border



Material: Aluminium


Hole Size: Round 10mm Hole Pitch: Triangle 15mm Material Thickness: 2mm

Open Area: 40% Weight: 3.3kg/m²



AC500

1200mm x 1800mm Mesh Ceiling Raft

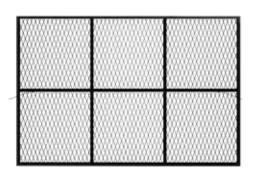


Frame Material: Aluminium

Frame Depth: 50mm Mesh: Zircon RB35

Mesh Tiles: 6Nr. @ 590 x 590mm

Mesh Open Area: 60% Mesh Material: Mild Steel Finish: RAL 9005 (Black) Total Weight: 10.22kg



CONTENTS

Mesh:

8Nr. @ 590mm x 590mm

Frame Upstand:

2Nr. @ 1800mm

2Nr. @ 1200mm

3Nr. @ 1160mm

T-Section:

2Nr. @ 575mm 2Nr. @ 567.5mm

Brackets:

4Nr. Upstand Corner Bracket 4Nr. Upstand to T-Section Bracket 6Nr. T-Section to T-Section Bracket 4Nr. T-Section Suspension Clip

AC500


1200mm x 2400mm Mesh Ceiling Raft



Mesh Tiles: 8Nr. @ 590 x 590mm

Mesh Open Area: 60% Mesh Material: Mild Steel Finish: RAL 9005 (Black) Total Weight: 13.36kg





CONTENTS

Mesh:

8Nr. @ 590mm x 590mm

Frame Upstand:

2Nr. @ 2400mm

2Nr. @ 1800mm

3Nr. @ 1160mm

T-Section:

2Nr. @ 575mm 2Nr. @ 567.5mm

Brackets:

4Nr. Upstand Corner Bracket 6Nr. Upstand to T-Section Bracket 8Nr. T-Section to T-Section Bracket 4Nr. T-Section Suspension Clip