ULTRA RT4 and RT4 Gimbal LED

Recessed Downlight Kit



The SYLVANIA ULTRA RT4 unit is a four-inch LED recessed downlight kit creating high performing white light which is optimized for new construction and retrofit applications. Installation is done quickly and easily in most standard four-inch Insulated Ceiling (IC), Airtight (AT) and non-IC housings. The adjustable gimbal features a smooth travel from nadir to a 35° tilt, making it suitable for slanted ceilings and wall wash. The gimbal's friction blade design allows the downlight to be installed in any position within the housing aperture and the 360° horizontal rotation capability of the gimbal head offers easy aiming and adjustment.

Dimming

The SYLVANIA ULTRA RT Series recessed downlight kits are dimmable to 10% with standard 120V electronic low voltage dimmers (recommended), incandescent or magnetic low voltage dimmers. In some cases, standard incandescent dimmers require a minimum load of typically >40 watts on the circuit for full range dimming performance (four fixtures). For dimming with digital (smart) multi-location dimmers or when dimming fewer than four LED kits, Electronic Low Voltage (ELV) dimmers are required (some ELV dimmers need a neutral connection in the wallbox).

Application Information

Applications

- Healthcare
- Hospitality
- Office
- Property Management
- Residential
- Retail

Key Features & Benefits

- Lumen package:
 - 600 lumens @ 9 watts
- Replacement for 50W R20 incandescent lamps
- Fits into most 4" recessed downlight fixtures
- CCT: 2700K/3000K/4000K/5000K
- Beam angle: 80°
- CRI: Up to 90
- Dimmable down to 10%
- 50,000 hour life (L₇₀)
- Suitable for indoor and outdoor dry, damp and wet locations
- Reduces energy consumption by up to 82% savings

Quality of Light

- 120V input voltage
- Lasts up to 25 times longer than incandescent and halogen lamps
- No warm-up time, instant-on with full light output and stable lamp to lamp color
- Meets California Title 24 fixture requirements for high efficacy luminaire
- Integrated white trim and white baffle reflector, medium base socket adaptor included for direct replacement
- Adjustable gimbal featuring 35° tilt and 360° rotation

The SYLVANIA ULTRA RT Series provides excellent color rendering (up to 90 CRI), and a selection of color temperatures (2700K, 3000K, 4000K and 5000K). LEDs have virtually no UV or infrared radiation to damage or fade furnishings, art or other objects.

Optical Design

Optical design efficiently directs light output in an 80° beam angle with low glare.

Accessories

Assorted color retrofit trims, GU24 socket adaptor, push wire adaptor.

Product Offering

		Color	
Lumen Output	Wattage	Temperature	CRI
600	9	2700K, 3000K, 4000K, 5000K	Up to 90

Specifications and Certifications





Specification Data

Catalog #	Туре
Project Comments	
Comments	
Prepared by	

Specifications

Energy Data

Minimum Starting Temp: -40°F (-40°C) EMI/RFI: FCC Title 47 CFR, Part 15, Class B Sound Rating: <24dBA Input Voltage: 120V Power Factor: >0.90 Input Frequency: 60Hz THD: <20%

Input Power: 9W Input Current: 0.08A Maximum Ambient Operating Temperature (Insulated Ceiling or Non-Insulated Ceiling): 104°F (40°C)

Lighting Data

Lumen Output: 600 Lumens per Watt: 67 Color Correlated Color Temperature (CCT): 2700K, 3000K, 4000K & 5000K Color Rendering Index (CRI): Up to 90 R9: 15

Ordering Information

ltem Number	Ordering Abbreviation	Recessed Housing	Replaced Incandescent Wattage	Nominal Wattage (W)	Delivered Light Output (Im)	Color Temperature	CRI	Average Rated Life (hrs.)*
74285	LED/RT4/600/927/FL80	4in.	50W	9	600	2700K	90	50,000
74286	LED/RT4/600/930/FL80	4in.	50W	9	600	3000K	90	50,000
74288	LED/RT4/600/940/FL80	4in.	50W	9	600	4000K	90	50,000
74289	LED/RT4/600/950/FL80	4in.	50W	9	600	5000K	90	50,000
70387	LED/RT4/G/600/827	4in.	50W	9	600	2700K	82	50,000
70395	LED/RT4/G/600/830	4in.	50W	9	600	3000K	82	50,000

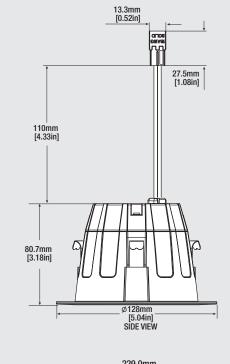
* LED lamp life is defined as the number of hours when 50% of an average group of identical lamps reached 70% of its initial lumens.

Ordering Guide									
LED	/	RT4	1	G	1	600	1	8	27
LED		Product Name RT4 4=fits 4" housing		Gimbal		Light Output 600lm		CRI>80	Color Temperature 2700K 3000K 4000K 5000K

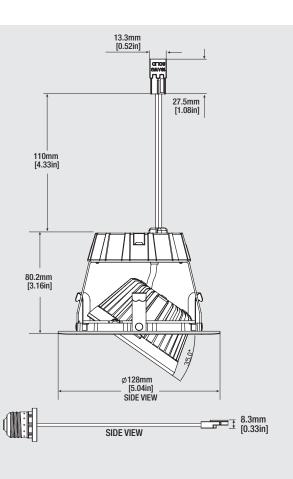
Energy Savi	ngs							
Basic Product	LE	D				Watts Saved	RT4 Energy	RT4 Life
Description	Lumens	Life	Similar Lamp Type	Lumens	Life	With RT4	Savings*	Benefit
			Incandescent 50R20	410	2000	41	\$225	25X
RT4	600	50,000	Halogen 50PAR20/WFL	550	2500	41	\$225	20X
			Compact Fluorescent 14R20	495	8000	5	\$27	6X

* Based on \$0.11/kWh over 50,000 hours life.

Assembly Diagram





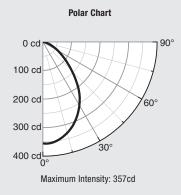



Accessories

[Ø 130.8mm] 5.15in

GU24 S	ocket Adaptor				
75105	LED/ADAPTOR/GU24 (sold se	eparately)			
Push W	ire Adaptor				
75107	LED/ADAPTOR/PUSHWIRE (so	old separately)			
	t Trim (For non-gimbal only, car				
70696	RT4/TRIM/BLK	One Tone: Black Trim & Black Reflector			
70697	RT4/TRIM/ORBZ	One Tone: Bronze Trim & Bronze Reflector	70713	70714	70716
70698	RT4/TRIM/SN	One Tone: Satin Nickel Trim & Satin Nickel Reflector			
70713	RT4/TRIM/BLKBAFFLE	Two Tone: White Trim & Black Baffle Reflector			
70714	RT4/TRIM/WHTBAFFLE	Two Tone: White Trim & White Baffle Reflector			
70716	RT4/TRIM/ALZAK	Two Tone: White Trim & Alzak Reflector			
			70696	70697	70698
	[Ø73.2mm]2.88in		[4.6mm] 0.18in	<u>, </u>	[16.5mm] 0.65in

Photometric Information





Zonal Lumen Distribution

Zone 0-30	Lumens 248.6	% Fixture 41.2
0-40	376.0	62.3
0-60	545.5	90.5
60-90	57.6	9.5
0-90	603.1	100.0
90-180	0.0	0.0
0-180	603.1	100.00

Spacing to	Mounting	Height	Ratio
opuoning to	mounting	norgin	nuuo

Spacing Criteria (0-180°)	1.00
Spacing Criteria (90-270°)	1.06
Spacing Criteria (Diagonal)	1.12

Application Information

Application Notes

- 1. Operating temperature range between -40°F and 104°F (-40°C and 40°C).
- 2. Suitable for indoor and outdoor dry, damp and wet locations.
- 3. Suitable for dimmers or in housings controlled by a dimmer. For a list of compatible dimmers, please refer to www.sylvania.com/dimming-compatibility-list.
- 4. Not intended for use with emergency light fixtures or exit lights.
- 5. For use in housings that can structurally support a lamp weighing one pound.
- 6. Designed to install in standard 4" insulated and non-insulated housings. For a list of compatible housings, please refer to www.sylvania.com/RT4.
- 7. For detailed warranty information, please refer to www.sylvania.com.
- 8. Compatible with Philips Bodine model ELI-S-20 and IOTA model IIS-125 Emergency Lighting Inverters.

LEDVANCE LLC 200 Ballardvale Street Wilmington, MA 01887 USA Phone 1-800-LIGHTBULB (1-800-544-4828) www.sylvania.com

SYLVANIA and LEDVANCE are registered trademarks. All other trademarks are those of their respective owners. Product Licensee of Trademark SYLVANIA in General Lighting. Specifications subject to change without notice.





