HBL4

LED Linear Low Bay / High Bay

Product Description

The HBL4 LED Linear Low Bay/High Bay improves upon the HBL line by providing increased performance and DLC 5.1 Premium ratings. With an ideal lumen package for replacing metal halide and linear fluorescent high bay systems, the HBL4 provides energy efficiency greater than 130 lumens per watt. The improved design offers high-performance with an improved lifespan, excellent color rendering, and even light uniformity. The HBL4 is available in 4000K and 5000K color temperatures and has suggested mounting heights from 15ft and above, making it the perfect solution for warehouses, gymnasiums, garages and other storage areas, commercial and manufacturing facilities, as well as open and stack aisle applications.

Construction

- Durable steel construction with powder coat finish
- Vented steel housing provides thermal management through natural convection
- Top mounted wireway cover for easy wire access

Optical System

- · Frosted acrylic lens
- CCTs of 4000K or 5000K with >80 CRI

Electrical

- Offers four power levels: 105W, 155W, 210W, 300W
- Utilizes advanced LED technology with CCT of 4000K and 5000K with >74 CRI
- Operating temperature rating of -40°F to 122°F (-40°C to 50°C)
- 10kA surge protection standard
- Input voltage of 120-277V, 347-480V input option available
- Dimming: 0-10V standard

Controls

- 3.5mm 12VDC sensor socket standard compatible with NICOR H12V or NLC sensors
- Field or factory installable multifunction MW or PIR sensor available
- Standard full-range dimming with compatible 1-10VDC dimmers
- 12VDC output provides power to off-board sensors or controls

NLC (Network Lighting Controls)

- Bluetooth Low Energy (BLE) mesh network providing Luminaire Level Lighting Control
- Field installable BLE PIR/Daylight sensor available
- Configurable with the NICOR NLC app available on iOS and Android devices
- Provides full dimming control, scheduling, LLLC with occupancy and daylight harvesting functions

Mounting and Installation

- V-hook and chain mounting system included
- Wireguard option available for increased fixture protection
- Pendant mount or surface mount kits available
- · Motion sensor options available
- Cord or FMC options available
- For installations where power surge may be possible, NICOR recommends installing additional surge protection at the fixture or electrical distribution panel

Listings

- UL/cUL1598 Listed for damp locations
- DLC 5.1 Premium Listed (for standard version only. HV option not listed)
- RoHS Compliant
- Meets FCC Part 15, Subpart B, Class A standards for conducted and radiated emissions
- TM-21 Reported L70(10k) life >72,000 hours
- LM-79, LM-80 testing performed in accordance with IESNA standards

Warranty

- 5-year limited system warranty standard
- Warranty does not cover product failure due to an overvoltage event (power surge)

Catalog

Type

Date

HBL4 105W, 155W, 210W, 300W LED Linear Low/High Bay











HBL4

LED Linear Low Bay / High Bay

Orderin	Ordering Information							
Series	Version	Wattage	Input Voltage	12V output	сст	Sensor	Emergency	Wiring Options
HBL	4	105 (14700 lm)	U (120-277V)	V (12VDC socket output standard)	4K (4000K)	Blank (none)	Blank (none)	Blank (none)
		155 (21500 lm)	H (347-480V) ⁵		5K (5000K)	P (HBO11-PDX)⁴	E (EMB250) ⁶	C (3-wire Cord) ²
		210 (27300 lm)				R (MWO360R2)⁴		C4 (4 -wire Cord) ²
		300 (41000 lm)						F (Flexible Metal Conduit) ³

Specifications and dimensions subject to change without notice.

- 1. Field installed plugs are placed inside the carton for field attachment only. Plug not available on emergency enabled fixtures
- 2. Cord is 18/3 wire, 6' long, black. Consult factory for other lengths
- 3. Flexible metal conduit is 6' long, 18/3 wire configuration. Consult factory for other lengths
- 4. Factory installed sensor
- 5. H (High Voltage) not available for 300W
- 6. Emergency not available on HV fixtures

Wireguard Accessories

Wireguard for 105W & 155W HBL4 HBL4105155WG
Wireguard for 210W HBL4 HBL4210WG
Wireguard for 300W HBL4 HBL4300WG

Mounting Accessories

Pendant Kit for 105W, 155W, 300W HBL4

Pendant Kit for 210W & all High Voltage HBL4

Surface Mounting Kit-Narrow

HBLNARROWSMKIT

Surface Mounting Kit-Wide

HBLWIDESMKIT

10FT Aircraft Cable Kit

Number 2 Gripple Y Fit Hangers

YHF2-HG-10FT460MM

Motion Sensors - Accessories

Low Voltage Adjustable Arm

Low Voltage Infrared Motion Sensor

H12VSENSORPIR

Microwave Motion Sensor

H12VSENSORMW

Remote Control for H12V Sensors

H12VREMOTE

NLC Bluetooth PIR/Daylight Sensor

NLCIND3.5A

PIR Fixture Mount High-BA (Field

Installed)

MWO360R2 Handheld Remote MWOS360R2-REMOTE MWO360R2 Micorwave Sensor (Field MWOS360R2

Installed)

Both arm and sensor must be purchased in order to have sensor face the proper direction.

Plug Accessories Plug options are field install only & requires wiring option.

 15 amp 120V Straight Blade Plug
 515P

 15 amp 120V Twist Lock Plug
 L515P

 15 amp 240V Twist Lock Plug
 L615P

 15 amp 277V Twist Lock Plug
 L715P

 20 amp 277V Twist Lock Plug
 L720P

 20 amp 347V Twist Lock Plug
 L2320P

 20 amp 480V Twist Lock Plug
 L820P

Plugs not available for C4 (4-wire cord) options.

NLC Controls

See www.nicorlighting/network-lighting-controls for more information and NLC Component Data Sheets

12VDC Output

There is an additional 12VDC output on the driver. This output can be used to provide power to external low voltage sensors or controls. Do not use the 12VDC output if a sensor is installed in the socket.

Performance Data

	25W Emergency			
Model Number	Lumens	Watts	Lumens/Watt	Lumens
HBL4105UV4K	14780	106.0	139.4	3486
HBL4105UV5K	14914	106.0	140.7	3517
HBL4155UV4K	21460	154.9	138.5	3463
HBL4155UV5K	21546	154.9	139.1	3477
HBL4210UV4K	27302	205.2	133.1	3326
HBL4210UV5K	27550	205.2	134.3	3356
HBL4300UV4K	41178	304.8	135.1	3377
HBL4300UV5K	41933	504.6	137.6	3439



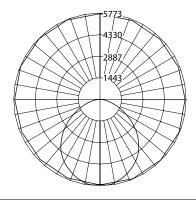
HBL4

LED Linear Low Bay / High Bay

Photometric Data

105W 5000K

Input Voltage (VAC)	120-277
System Level Power (W)	106.0
Delivered Lumens (Lm)	14914
System Efficacy (Lm/W)	140.7
Correlated Color Temp (K)	5000
Color Rendering Index (CRI)	80
Beam Angle (0)	104.0
Beam Angle (90)	104.9
Spacing Criteria (0)	1.26
Spacing Criteria (90)	1.26



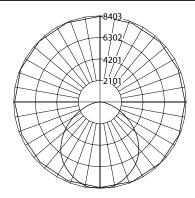
Cone of Light Tabulation					
Mounted height (Feet)	Footcandles Beam Center	Diameter (Feet)			
15	25.4	38.4			
17 20	29.1 14.3	35.8 51.2			
23	10.8	58.9			
25	9.2	64.0			
28 30	7.3 6.4	71.7 76.8			

CCT Data Multiplier

HBL4105U4K 0.991

155W 5000K

Input Voltage (VAC)	120-277
System Level Power (W)	154.9
Delivered Lumens (Lm)	21546
System Efficacy (Lm/W)	139.1
Correlated Color Temp (K)	5000
Color Rendering Index (CRI)	80
Beam Angle (0)	103.4
Beam Angle (90)	104.5
Spacing Criteria (0)	1.26
Spacing Criteria (90)	1.26



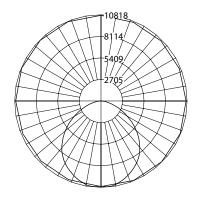
Cone of Light Tabulation						
Mounted height	Footcandles	Diameter				
(Feet)	Beam Center	(Feet)				
15	37.0	38.0				
17	28.8	43.1				
20	20.8	50.6				
23	15.8	58.2				
25	13.4	63.3				
25 28 30	10.6 9.3	70.9 76.0				

CCT Data Multiplier

HBL4155U4K 0.996

210W 5000K

Input Voltage (VAC)	120-277
System Level Power (W)	205.2
Delivered Lumens (Lm)	27550
System Efficacy (Lm/W)	134.3
Correlated Color Temp (K)	5000
Color Rendering Index (CRI)	80
Beam Angle (0)	102.4
Beam Angle (90)	102.9
Spacing Criteria (0)	1.24
Spacing Criteria (90)	1.24



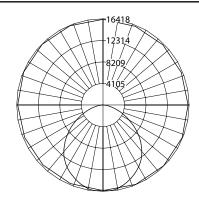
I	Cone of Light Tabulation					
Mounted height		Footcandles	Diameter			
(Feet)		Beam Center	(Feet)			
	15	47.8	37.3			
	17	37.2	42.3			
	20	26.9	49.7			
	23 25	20.9 20.4 17.3	57.2 62.2			
	28	13.7	69.6			
	30	12.0	74.6			

CCT Data Multiplier

HBL4155U4K 0.991

300W 5000K

Input Voltage (VAC)	120-277
System Level Power (W)	304.8
Delivered Lumens (Lm)	41933
System Efficacy (Lm/W)	137.6
Correlated Color Temp (K)	5000
Color Rendering Index (CRI)	80
Beam Angle (0)	102.3
Beam Angle (90)	104.3
Spacing Criteria (0)	1.26
Spacing Criteria (90)	1.24



Cone of Light Tabulation					
Mounted height	Footcandles	Diameter			
(Feet)	Beam Center	(Feet)			
15	71.9	37.2			
17	55.7	42.2			
20	40.3	49.7			
23	30.4	57.1			
25	25.8	62.1			
28	20.5	69.5			
30	17.9	74.5			

CCT Data Multiplier

HBL4155U4K 0.982

Fixture tested per LM-79-08. Photometric data is of the performance of a representative fixture. Results may vary in the field.



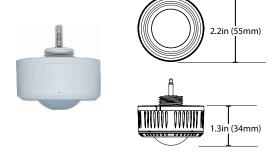
LED Linear Low Bay / High Bay

Sensors and Dimmers

H12V PIR Low Voltage Motion Sensor

See the individual spec sheet for further information

- · Field installed 12VDC sensor
- · Infrared motion detector with built in daylight sensor
- Remote control programmable
- Highly configurable:
 - Detection areaHold timeStand-by periodStand-by dimming
 - Dimming level Daylight harvesting threshold
- Max mounting height: 40ft (12m)
- IP65 Rated

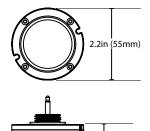


Microwave Low Voltage Motion Sensor

See the individual spec sheet for further information

- · Field installed 12VDC sensor
- · Microwave motion detector with built in daylight sensor
- · Remote control programmable
- Highly configurable:
 - Detection areaHold timeStand-by periodStand-by dimming
 - Dimming level Daylight harvesting threshold
- · Max mounting height: 40ft (12m)
- IP65 Rated





Remote Control for H12V Sensors

See the individual spec sheet for further information

- · Allows programming of MW or PIR sensors
- Allows adjustment of:
 - BrightnessHold timeStand-by dimming levelStand-by time
 - Sensor Sensitivity Stand-by dimming
 - Daylight harvesting threshold



Adjustable Arm for H12V Sensors

See the individual spec sheet for further information

0.8in (20mm)

- · Compatible with H12V and NLC sensors
- · Allows repositioning of sensor
- Elbow range -90° +90°
- Elbow can be rotated 360°



NLC Bluetooth PIR/Daylight Sensor

See the individual spec sheet for further information

- · Field installed 12VDC sensor
- · Infrared motion detector with built in daylight sensor
- Commissioned with NLC App
- Highly configurable:
 - Occupancy/Vacancy Detection
- Full Range Dimming (0-10V)
- Daylight Harvesting
- Scene Control
- High-End Trim
- Full Networking
- · Max mounting height: 40ft (12m)
- IP65 Rated



Recommended Dimmers*

Lutron NTSTV Lutron DVSTV Cooper SF10P Legrand RH4FBL3PW

 $*Not\,a\,complete\,list.\,Check\,compatibility\,before\,installation.$

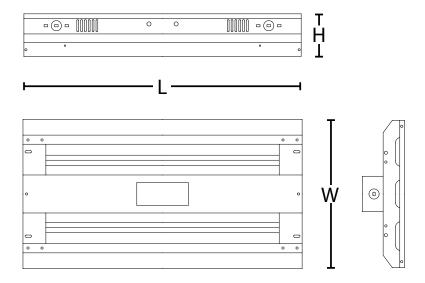
12VDC Output

There is an additional 12VDC output on the driver. This output can be used to provide power to external low voltage sensors or controls. Do not use the 12VDC output if a sensor is installed in the socket.



Dimensions

Product Measurements						
	HBL4105	HBL4155	HBL4210	HBL4300		
Length:	23.8 in. (23.8 in. (605mm) 13.0 in. (330mm)		46 in. (1166mm)		
Width:	13.0 in. (13.0 in. (330mm)		
Height:	Height: 3.6 in. (92mm)		3.6 in. (92mm)	3.6 in. (92mm)		



This device complies with part 15 of the FCC Rules. Operation is subject to the following two conditions: (1) This device may not cause harmful interference, and (2) this device must accept any interference received, including interference that may cause undesired operation.

NOTE: This equipment has been tested and found to comply with the limits for a Class A digital device, pursuant to part 15 of the FCC Rules. These limits are designed to provide reasonable protection against harmful interference when the equipment is operated in a commercial environment. This equipment generates, uses, and can radiate radio frequency energy and, if not installed and used in accordance with the instruction manual, may cause harmful interference to radio communications. Operation of this equipment in a residential area is likely to cause harmful interference in which case the user will be required to correct the interference at his own expense.

