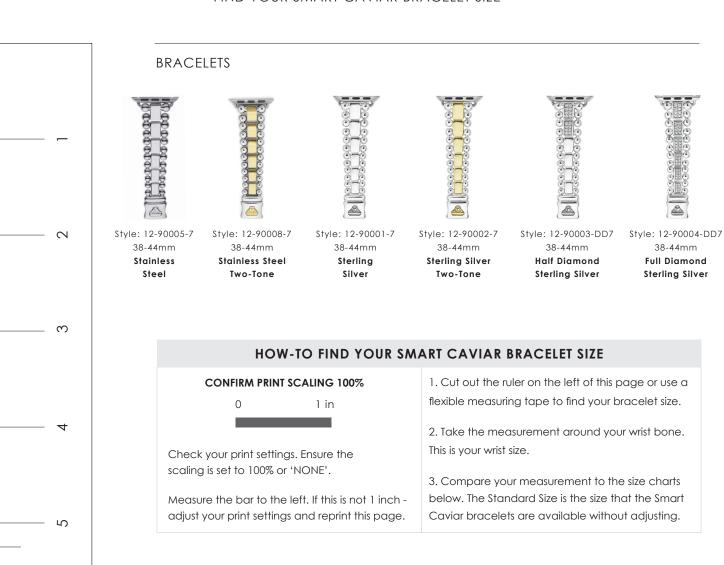
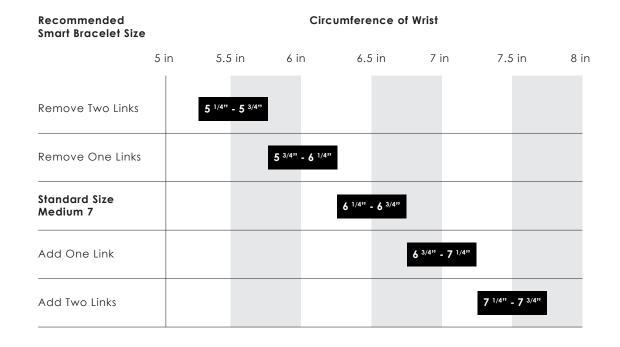
# LAGOS

## FIND YOUR SMART CAVIAR BRACELET SIZE






 $\infty$ 

# LAGOS

## FIND YOUR SMART CAVIAR BRACELET SIZE

# 2 $\infty$



Style: 12-90006-8 Fits: 42-44mm Size: Large (8) Stainless Steel



Style: 12-90007-8 Fits: 42-44mm Size: Large (8) Stainless Steel Two-Tone

## **HOW-TO FIND YOUR SMART CAVIAR BRACELET SIZE**

### **CONFIRM PRINT SCALING 100%**

0 1 in

Check your print settings. Ensure the scaling is set to 100% or 'NONE'.

Measure the bar to the left. If this is not 1 inch-adjust your print settings and reprint this page.

- 1. Cut out the ruler on the left of this page or use a flexible measuring tape to find your bracelet size.
- 2. Take the measurement around your wrist bone. This is your wrist size.
- 3. Compare your measurement to the size charts below. The Standard Size is the size that the Smart Caviar bracelets are available without adjusting.

# Recommended Circumference of Wrist Smart Bracelet Size

	6 in	6 <sup>1/2</sup> in	7 in	7 <sup>1/2</sup> in	8 in	8 <sup>1/2</sup> in	9 in
Remove Two Links		6 1/4" - 6 3/4"	l				
Remove One Links			6 3/4" - 7 1/4"				
Standard Size Large 8				7 1/4" - 7 3/4"			
Add One Link				ı	7 <sup>3/4</sup> " - 8 <sup>1/4</sup> "	I	
Add Two Links						8 <sup>1/4</sup> " - 8 <sup>3/4</sup> "	