REL-FR

Fire Rated, Recessed LED Downlight

Product Description

The Fire Rated REL Recessed Downlight meets the latest codes for multi-family fire rating with a 2-hour certification per UL263. The edge-lit technology makes it a practical solution with high performance and five CCT selectability options (2700K, 3000K, 3500K, 4000K, and 5000K) for ultimate customization. Adjustable spring-loaded retention tabs allow a secure fit for easy installation in both new construction and remodel applications. The REL-FR is an ideal solution for apartment buildings, townhomes, condos, and commercial applications.

Construction

- Steel housing provides durability and fire resistance
- Edge-lit technology allows for extremely thin fixture depth
- Off-board driver minimizes installation height and maximizes fixture life through improved heat management

Optical System

- Precision engineered optical stack creates uniform light distribution that maximizes lumen output
- Offered with 5CCT selection of 2700K, 3000K, 3500K, 4000K, and 5000K
- Utilizes high performing LEDs with 90+ CRI and an R9 > 60

Electrical

- Input voltage of 120VAC, 60Hz
- Dimmable to 5% with compatible leading edge (TRIAC) or trailing edge (ELV) dimmers • Operating temperature rating of -4°F to 104°F (-20°C to 40°C)

Finish

- White powder coat finish trim
- Red powder coat finish backside to denote fire resistance

Mounting and Installation

- Spring-loaded retention tabs allow for easy installation into ceilings up to 3/4" thick with no need for recessed housing.
- Remote driver/junction box includes four 1/2" KOs and three-port poke-in connectors
- Included paper cut-out template
- Accessory steel rough-in frames and templates available
- Accessory extension power cables (2' and 10) are available.
- For installations where power surges may be possible, NICOR recommends installing additional surge protection at the electrical distribution panel.

Listings

- UL 1598 listed for wet locations
- UL263 certified for 2hr fire resistance
- Energystar listed
- CA Title 24 compliant (JA8)
- Certified for direct contact with insulation (IC-rated)
- Meets Air Tight requirements per ASTM E283
- Compliant with NFPA® 70, NEC® Section 410.16 (A)(3) and 410.16 (C)(5) for closet use
- RoHS Compliant: Free from harmful and hazardous materials
- Meets FCC Part 15, Subpart B, Class B standards for conducted and radiated emissions
- LED lumen maintenance: L70(9k)>72,000 hrs
- LM-79, LM-80 testing performed in accordance with IESNA standards

Warranty

- 5-year limited system warranty standard
- Warranty does not cover product failure due to an overvoltage event (power surge)

Project

Catalog

Туре

Date





REL-FR 4" & 6" Fire Rated Edgelit LED Downlight 900, 1200 lumen





Ordering

Ordering Information Example : REL6FR1120SRD9WH						
Series	Version	Voltage	CCT's	Trim Shape	CRI	Trim Color
REL4	FR1 (Fire Rated)	120	S (Selectable)	RD (Round)	9 (90)	WH (White)
REL6						

Specifications and dimensions subject to change without notice

Accessories	accessories sold separately	
2' Extension Cable	EXTCABLE-SELECT-02	
10' Extension Cable	EXTCABLE-SELECT-10	
3", 4", 6" Multi-Diameter Frame	MULTIFRAME-346-1	
4" Rough-in Frame with Lip	DLE4-ROUGHIN-FRAME	
6" Rough-in Frame with Lip	DLE6-ROUGHIN-FRAME	
4" Rough-in Template	ROUGHIN-TEMPLATE-4	
6" Rough-in Template	ROUGHIN-TEMPLATE-6	
3", 4", 6" Rough In Flat Template	ROUGHIN-TEMPLATE-346	
4" White Goof Ring	REL4-1-GR-RD-WH	

Performance Data and Dimming

Performance Data				
Model Number	ССТ	Lumens	Watts	Lumens/Watt
	2700	914		83.9
	3000	957		87.8
REL4FR1120SRD9WH	3500	1001	10.9	91.8
	4000	1007		92.4
	5000	958		87.9
	2700	1251		85.7
	3000	1281		87.7
REL6FR1120SRD9WH	3500	1327	14.6	90.9
	4000	1338		91.6
	5000	1279		87.6

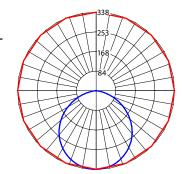
Recommended Dimmers*			
Lutron Skylark SELV-300P			
Lutron Skylark SCL-153P			
Lutron DIVA DVCL-153P			
Lutron DIVA DVELV-300P			
Lutron MAELV-600			
Lutron PD-10NXD			
*Not a complete list. Check compatibility before installation			

Photometric Data

REL4FR1 (2700K)

Input Voltage (VAC)	120
System Level Power (W)	10.9
Delivered Lumens (Lm)	914
System Efficacy (Lm/W)	83.9
Correlated Color Temp (K)	2745
Color Rendering Index (CRI)	95 R9=71
Beam Angle (°)	109
Spacing Criteria	1.25

CCT Data Multiplier				
1.047				
1.095				
1.102				
1.048				



Intensity Summary (Candle Power)			
Angle	Mean CP		
0	338		
5	336		
15	323		
25	298		
35	263		
45	217		
55	163		
65	104		
75	46		
85	5		
90	0		

Cone of Light Tabulation			
Footcandles	Diameter		
Beam Center	(Feet)		
21.1	11.3		
9.4	17.0		
5.3	22.7		
3.4	28.4		
	Footcandles Beam Center 21.1 9.4 5.3		

Zonal Lumen Summary			
Zone	Lumens	% of Luminaire	
0-30	262	28.6%	
0-40	428	46.8%	
0-60	747	81.7%	
0-90	914	100%	
90-180	0	0%	
0-180	914	100%	



Photometric Data

Intensity Summary (Candle Power) **Cone of Light Tabulation REL6FR1** (2700K) Mounted height Footcandles Diameter Mean CP Input Voltage (VAC) 120 Angle Beam Center (Feet) (Feet) 0 449 System Level Power (W) 14.6 28.1 11.6 4 5 447 6 12.5 17.4 Delivered Lumens (Lm) 1251 15 431 8 7.0 23.2 System Efficacy (Lm/W) 85.7 25 400 10 4.5 29.0 35 355 Correlated Color Temp (K) 2739 45 298 Zonal Lumen Summary Color Rendering Index (CRI) 93 R9=64 55 230 Beam Angle (°) 111 65 154 Zone Lumens % of Luminaire 75 78 27.8% Spacing Criteria 1.27 0-30 348 85 14 45.5% 0-40 569 90 0 80.1% 0-60 1002 **CCT Data Multiplier** 0-90 1251 100% 90-180 0 0% 3000K 1.024 1251 100% 0-180

Dimensions

3500K

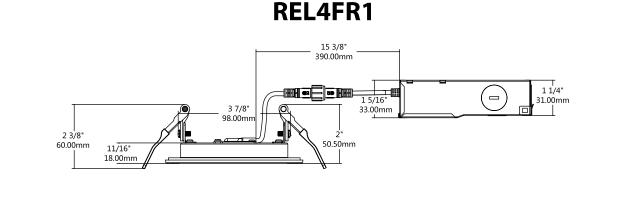
4000K

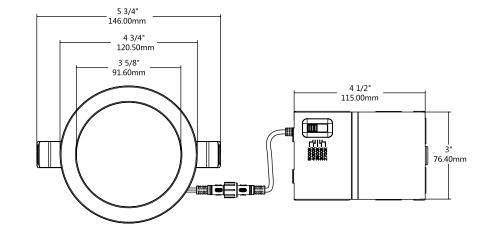
5000K

1.061

1.070

1.022

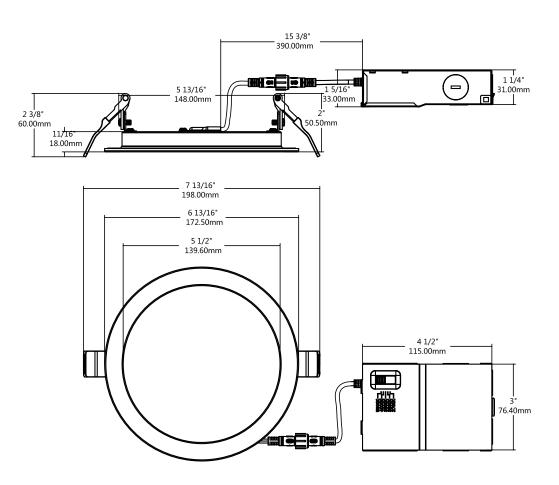






Dimensions (continued)

REL6FR1



This device complies with part 15 of the FCC Rules. Operation is subject to the following two conditions: (1) This device may not cause harmful interference, and (2) this device must accept any interference received, including interference that may cause undesired operation.

NOTE: This equipment has been tested and found to comply with the limits for a Class B digital device, pursuant to part 15 of the FCC Rules. These limits are designed to provide reasonable protection against harmful interference in a residential installation. This equipment generates, uses and can radiate radio frequency energy and, if not installed and used in accordance with the instructions, may cause harmful interference to radio or television reception, which can be determined by turning the equipment off and on, the user is encouraged to try to correct the interference by one or more of the following measures:

Reorient or relocate the receiving antenna.
Increase the separation between the equipment and receiver.

-Connect the equipment into an outlet on a circuit different from that to which the receiver is connected.

-Consult the dealer or an experienced radio/TV technician for help.

