

YJ-APS-2835HC-G01

Surface Mount Device

StandardWhite



Applications

- High-end architectural lighting
- Healthy lighting
- Photoelectric device and relevant research

Features

- 99% similarity to the sunlight spectrum
- Industrial high CRI performance
- 2.8mm × 3.5mm universal package
- TLCI & TM-30 specified
- SimpleBinning solution
- Lifespan > 54000 hours (IES LM80)

Table of Contents

General description	3
Ordering information	8
Characteristics	9
Chromaticity group and diagram	11
Reliability	12
Package material and dimension	13
Characteristic graph	14
Solder and reflow profile	21
SMT instruction	22
Tape and reel specifications	23
Box packaging	25
About Yuiileds	26

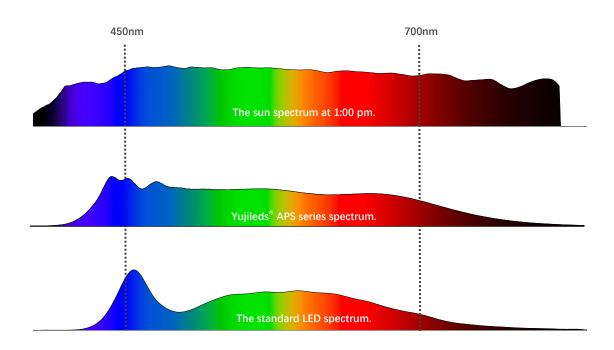


General description

The APS series LED is designed for creating a new era of natural lighting spectrum LED with superb color rendering performance. Improving the artificial lighting as close to the sunlight is the eternal pursuit for the top LED manufacturers. However, the artificial lighting gets far away from the naturalness after the incandescent and halogen because the illumination principles of the later artificial lights are far away from the blackbody radiation, including LED.

The sun essentially provides complete and homogenous spectral radiation in the visual wavelengths, while an LED is always combined by the blue or purple semiconductor die with blue/green/amber/red phosphors, in consequence, it is visualized to observe that from an LED spectrum, peaks and gaps always exist because of the respective characteristics of the die and phosphors, which can not be avoided generally.

99% similarity to the sunlight spectrum



Yujileds® APS series LED is based on innovative and revolutionary technologies. It provides an unprecedented spectrum with ultra-homogeneous features within one compact package, where the color rendition performs superbly and stably. Compared to these standards, the APS spectra achieve 99% similarity within one compact package, unprecedented for all of the Yujileds® high CRI LEDs ever.

Compared to other sun spectrum LED solutions, the APS series LED utilizes the die and phosphor technologies effectively that achieves full-spectrum coverage in visual

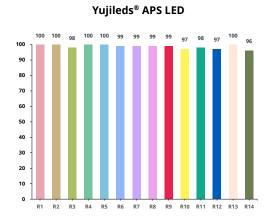
wavelengths, which improves the luminous efficacy (lm/W) and maintenance to a great extent.

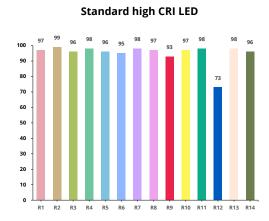
Refuse any peaks or gaps

Ideal illuminants always present completely uniform spectral power distributions, such as sunlight where a recent artificial light source can never simulate to a promising degree, especially for LED considering its particular illuminating principle. With the latest technology of Yujileds® phosphor and package, it is finally available to achieve homogeneous spectra and there is no longer a strong peak or obvious gap like a standard LED.

Ri up to 100, steadily

Yujileds® APS series LED is equally top level under CRI metric system. Achieving up to 99, R1-R15 all above 90 or even 100, the APS series LED performs steadily in color rendition, which helps with reducing the concerns of the imperfection when rendering specific colors. Even for the always mentioned contradiction between R9 and R12 is well solved in the APS series LED.





Superlative performance in TM-30 metric valuation

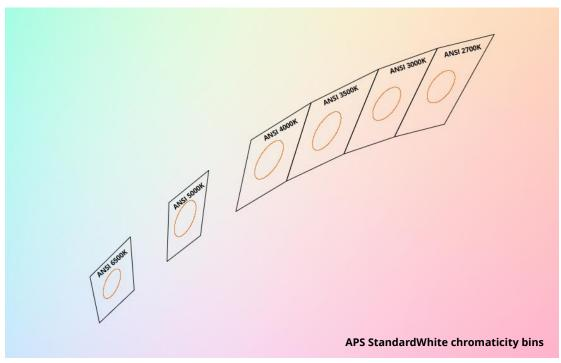
TM-30 is widely recognized as the new and more comprehensive metric to evaluate the color rendition of the LED light source, it provides more references including color fidelity and gamut from 99 evaluation samples, which means, compared to conventional metrics, the TM-30 will disclose more details to present the most authentic performance on color rendition.

The APS series TM-30 measurements are the most intuitive testifications. Given the Rf 98 Rg 100, and the average of all 99 color fidelities above 95, each color fidelity is more than 90. These values mean that Yujileds® APS series technology wins the highest level on the

color rendition, not only for individual metrics but is stable quality.

	Natural light	Yujileds® APS LED	Standard high CRI LED	Standard LED
Fidelity index (Rf)	100	98	90	82
Gamut index (Rg)	100	100	97	95
Fidelity of 99 CES	AII = 100	All > 90	Average 90	Average 82
Color Vector Graphic (CVG)	100 100 100 100 100 100 100 100 100 100	98 101 6, 102 6411 K 0.0027	90 97 7, 6583 K 0.0016	82 95 6105 K 0.0056
Color Sample Fidelity	100 000 000 000 000 000 000 000 000 000	100 00 00 00 00 00 00 00 00 00 00 00 00		100 00 00 00 00 00 00 00 00 00 00 00 00

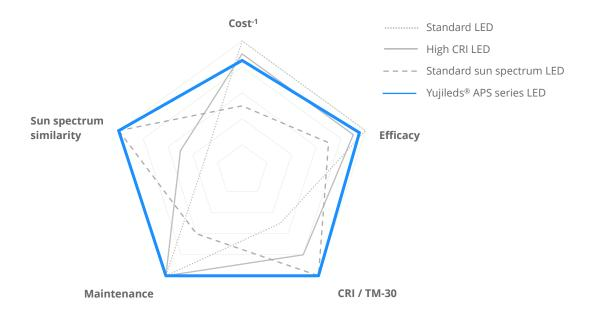
Specialized StandardWhite binning



In order to provide highly consistent chromaticities, Yujileds® offers ANSI 3-step bin, and with SimpleBinning technologies based on Yujileds® module, the lighting design is simplified greatly but no compromise on color quality, the equivalent consistency can be expected to 2-step SDCM.

The first choice for high-performance LED

The revolutionary meaning of Yujileds® APS series LED is not only about its remarkable spectrum quality, but is the balanced achievement of cost, efficacy, maintenance and color rendering. Compared to competitors' LED, the APS series LED is more friendly for commercialization in different applications.



The APS series LED also supports the unique service/certification by Yujileds® as described below.



TM-30-18 specification

The most advanced colorimetric for color rendition, widely recognized as the successor of CRI.



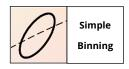
TLCI specification

Based on the Macbeth ColorCheker, for evaluating the colorimetric quality of the broadcast lighting.



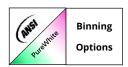
IESNA LM-80-08 certification

9000 hours data of chromaticity shift and TM-21 reported L70 lifetime at 55°C, 85°C and 105°C.



SimpleBinning specification

Simplify the chromaticity binning with TrueChroma data support to provide the most economical, simple, and practical solution to customers.



Binning options for Standard or PureWhite

Besides the industrial standard binning (ANSI 3-step), the optional PureWhite binning can provide balanced and precise white colors.



RoHS 2011/65/EU compliance



CE compliance



REACH compliance (Phosphor)

Ordering information

PART NUMBER	PRODUCT CODE	ССТ	CHROMATICITY BINS	VOLTAGE RANGE
YJ-APS-2835HC-G01-27	P3220024.27	2700K	27A	0.2V
YJ-APS-2835HC-G01-30	P3220024.30	3000K	30A	0.2V
YJ-APS-2835HC-G01-35	P3220024.35	3500K	35A	0.2V
YJ-APS-2835HC-G01-40	P3220024.40	4000K	40A	0.2V
YJ-APS-2835HC-G01-50	P3220024.50	5000K	50A	0.2V
YJ-APS-2835HC-G01-65	P3220024.65	6500K	65A	0.2V
YJ-APS-2835HC-G01-XX	P3220024.xx	Custom CCT	-	0.2V

Characteristics

Electrical-optical characteristics ($T_A = 25$ °C, 100mA)

	SYMBOL -		VALUE	- UNIT	TOLERANCE	
PARAMETER	STINIBUL	MIN.	TYP.	MAX.	UNII	TOLERANCE
Forward voltage	V_{F}	8.6	-	9.2	٧	±0.05
	Ф _{2700К}	95	=	105		
	Ф _{3000К}	103	=	113		
Luminous flux	Ф _{3500К}	105	-	115	_ lm	
Luminous nux	Ф _{4000К}	108	=	118	_	-
	Ф _{5000К}	113	-	123	_	
	Ф _{6500К}	110	-	120		
	CCT _{2700K}	-	2700	-		
	CCT _{3000K}	-	3000	-		-
Correlated color	CCT _{3500K}	-	3500	-	_ – к	
temperature ⁽¹⁾	CCT _{4000K}	-	4000	-	K	
	CCT _{5000K}	-	5000	-		
	CCT _{6500K}	-	6500	-		
Color randaring inday	Ra	97 ⁽²⁾	=	-	-	±1
Color rendering index	Ri (i = 1-15)	90	-	-	-	-
Fidelity index ⁽³⁾	Rf	-	98	-	-	-
Gamut index ⁽³⁾	Rg	-	100	-	-	-
TLCI 2012 ⁽⁴⁾	-	-	99	-	-	-
Reverse current	Ir	-	-	10	μΑ	±0.1 (V _r = 15V)
View angle	2θ _{1/2}	-	120	-	Deg	±5
Thermal resistance	$R_{\theta JS}$	-	15 ⁽⁵⁾	-	°C/W	-

^{(1).} Yujileds® promises the chromaticity coordinate tolerance of ±0.0015 (CIE 1931 x,y) based on Yuji standard equipment shall prevail.

^{(2).} Ra minimum 96 at 6500K.

^{(3).} Defined by the IES TM-30-18 method, this data is for trial.

^{(4).} Defined by the EBU, TLCI is the abbreviation of Television Lighting Consistency Index, this data is for trial.

^{(5).} This data is for reference only.

Characteristics

Absolute maximum ratings ($T_A = 25$ °C)

PARAMETER	SYMBOL	LIMIT	UNIT
Power Consumption	P_D	1200	mW
DC Forward Current (pulsed) ⁽¹⁾	I _{Fp}	150 ⁽²⁾	mA
DC Forward Current	I _F	120	mA
Reverse Voltage	V_R	15	V
Junction Temperature	T _j	125	°C
Solder Point Temperature ⁽³⁾	Ts	105	°C
Operating Temperature	T _{opr}	-40 ~ +85	°C
Storage Temperature	T_{stg}	-30 ~ +85	°C
Soldering Temperature	T_{sol}	260 ± 5	°C
Reflow Cycles Allowed	-	2	-

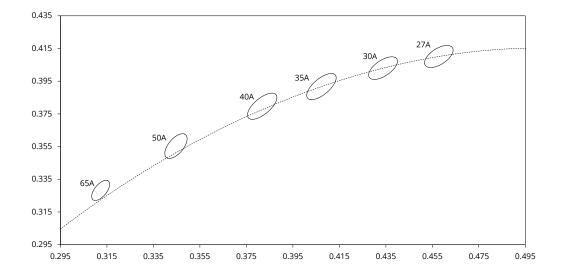
- (1). Pulse width ≤ 0.1 ms, duty $\leq 1/10$.
- (2). Theoretical data.
- (3). See page Package material and dimension.

Chromaticity group and diagram

Chromaticity bins & coordinates

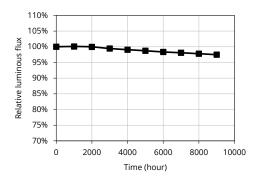
CCT	DIM			C	IE 1931 CO	ORDINATE	S	
ССТ	BIN	Х	Υ	a	b	θ	SDCM	Refer to CCT
2700K	27A	0.4578	0.4101	0.00810	0.00420	49.70	3	2650 - 2800 K
3000K	30A	0.4338	0.4030	0.00834	0.00408	50.22	3	2950 - 3150 K
3500K	35A	0.4073	0.3917	0.00939	0.00402	54.80	3	3350 - 3600 K
4000K	40A	0.3818	0.3797	0.00939	0.00402	54.80	3	3850 - 4150 K
5000K	50A	0.3447	0.3553	0.00822	0.00354	64.12	3	4850 - 5200 K
6500K	65A	0.3123	0.3282	0.00669	0.00285	64.57	3	6300 - 6800 K

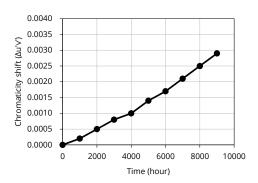
CIE 1931 diagram



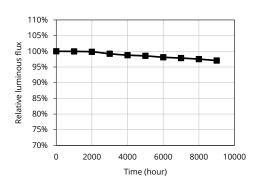
Reliability⁽¹⁾

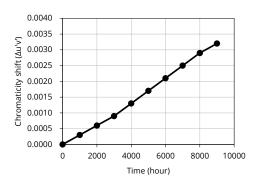
 $T_s = 55$ °C, $I_F = 100$ mA, RH < 65%, reported L70 > 54000 hours⁽²⁾



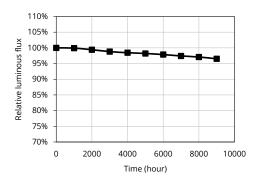


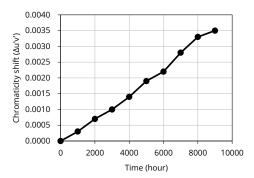
 $T_s = 85$ °C, $I_F = 100$ mA, RH < 65%, reported L70 > 54000 hours⁽²⁾





 $T_s = 105$ °C, $I_F = 100$ mA, RH < 65%, reported L70 > 54000 hours⁽²⁾



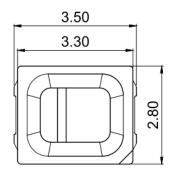


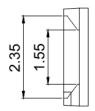
- (1). Data from IESNA LM-80-2008, report number LCS210701156BS.
- (2). Yujileds® reserves all the right for final explanation of reliability.

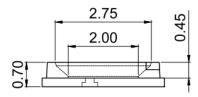
Package material and dimension

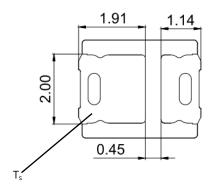
Package layout

All dimensions in mm, tolerance unless mentioned is ± 0.1 mm.







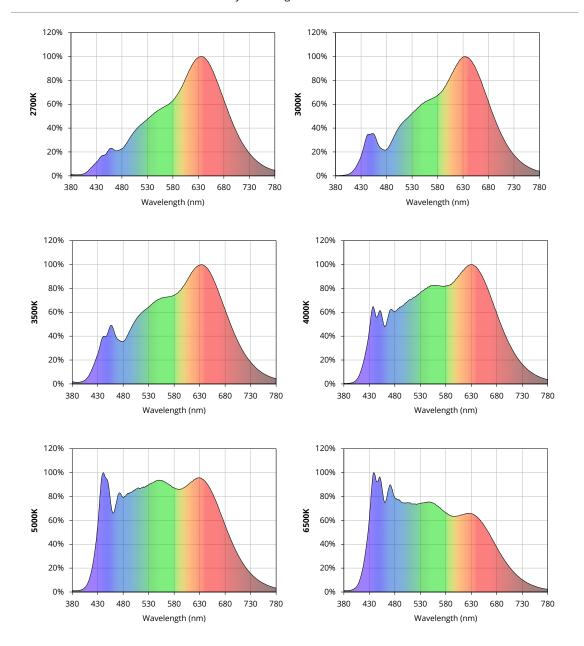


Package materials

ITEM	DESCRIPTION
Die material	InGaN
Lead frame material	PCT
Encapsulant resin material	Silicon + Phosphor
Electrodes material	Silver-plated copper

Typical spectral power distribution (normalized)

All characteristic curves are for reference only and not guaranteed.

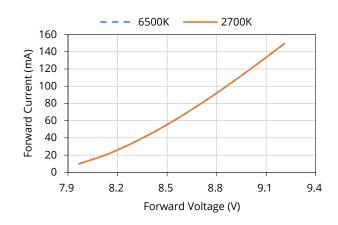


Forward current

All characteristic curves are for reference only and not guaranteed.

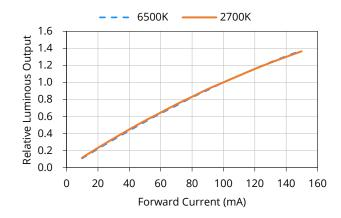
Vs. forward voltage

 $(T_A = 25^{\circ}C)$



Vs. relative luminous flux

 $(T_A = 25^{\circ}C)$

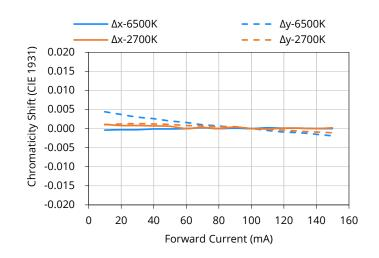


Forward current (continued)

All characteristic curves are for reference only and not guaranteed.

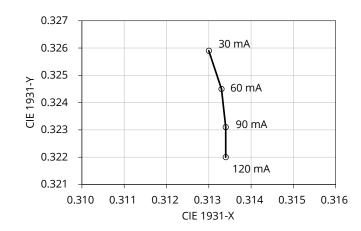
Vs. relative chromaticity shift

 $(T_A = 25^{\circ}C)$



Vs. absolute chromaticity shift

(6500K, $T_A = 25^{\circ}C$)

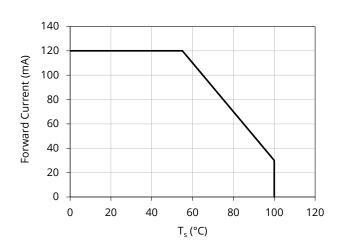


Forward current (continued)

All characteristic curves are for reference only and not guaranteed.

Derating based on solder point

Note: De-rating curves are meant for recommendation only and are not meant to provide guarantees of product stability and longevity.



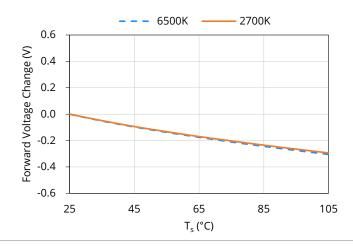


Solder point temperature (T_s)

All characteristic curves are for reference only and not guaranteed.

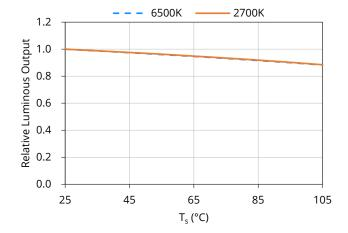
Vs. forward voltage

 $(I_F = 100 \text{mA})$



Vs. relative luminous flux

 $(I_F = 100 \text{mA})$

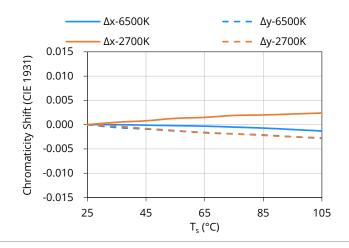


Solder point temperature (T_s) (continued)

All characteristic curves are for reference only and not guaranteed

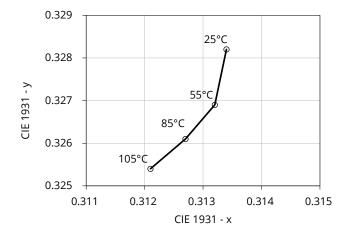
Vs. relative chromaticity shift

 $(I_F = 100 \text{mA})$



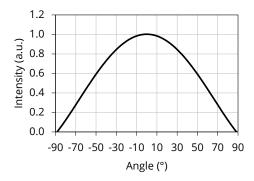
Vs. absolute chromaticity shift

(6500K, $I_F = 100mA$)



Spatial distribution ($T_A = 25$ °C, $I_F = 100$ mA)

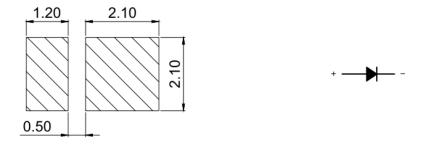
All characteristic curves are for reference only and not guaranteed.



Solder and reflow profile

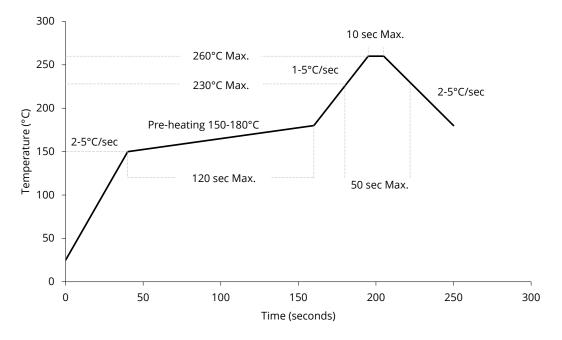
Recommended solder pad layout

All dimensions in mm, tolerance unless mentioned is ±0.1mm.



Reflow profile

Soldering ramp-up time (Pb-FREE).



Note: Soldering paste with the melting point at 230°C is recommended.

SMT instruction

Problems caused by improper selection of collet

Choosing the right collet is important in ensuring product quality after SMT. LEDs are different from other electronic components, as they are not only concerned with electrical output but also optical output. This characteristic makes LEDs more fragile in the process of SMT. If the collet's lowering height is not well set, it will bring damage to the gold wire at the time of collet's pick-and-place process which can cause the LED to not illuminate, flicker or contribute to other quality problems, some of which may not be immediately detectable.

Collet selection

During SMT, please choose the appropriate collet in order to avoid damage the gold wire inside the LED or insufficient suction. Setting the height of the collet is crucial in order to avoid damage to the top view SMD. If the collet setting is set to too low of an altitude, the collet will press down on the SMD, causing damage or breakage to the encapsulant and cause distortion or breakage of the gold wire.

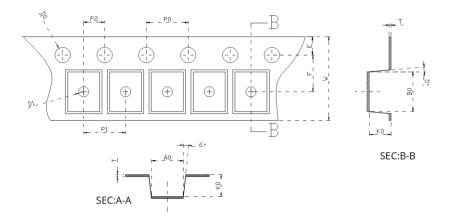
Other notes of caution

- No pressure should be exerted to the epoxy shell of the SMD under high temperature.
- Do not scratch or wipe the lens since the lens and gold wire inside are rather fragile and cross out easy to break
- LED should be used as soon as possible when being taken out of the original package, and should be stored in anti-moisture and anti-ESD package.
- This usage and handling instructions are for reference only.



Tape and reel specifications

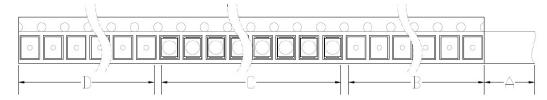
Tape dimensions (unit: mm)



Code	W	T	D1	E	F	D0
Value	8.000	0.180	1.000	1.750	3.500	1.600
Tolerance	±0.100	±0.020	±0.100	±0.100	±0.100	±0.100
Code	P0	P1	P2	A0	В0	K0
Code Value	P0 4.000	P1 4.000	P2 2.000	A0 3.250	B0 3.400	0.850

Tape layout

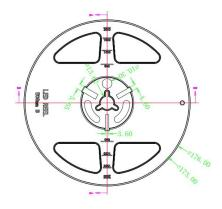
Not drawn to scale.



- A: Cover tape, 300mm;
- B: Empty leader, 200mm;
- C: LED, 4000pcs;
- D: Empty trailer, 200mm.

Tape and reel specifications

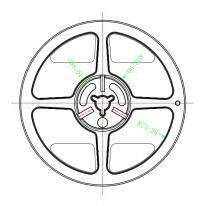
Reel dimensions top (unit: mm)



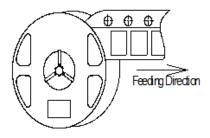
Reel dimensions side (unit: mm)



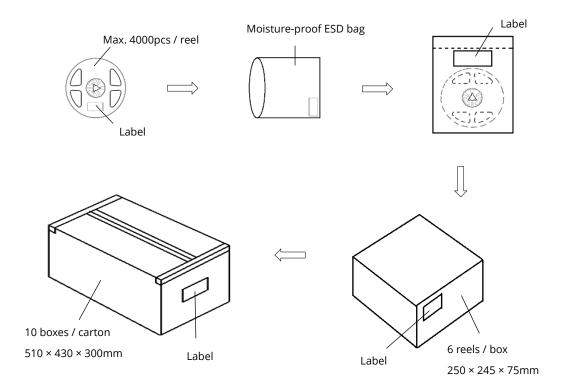
Reel dimensions bottom (unit: mm)



Feeding direction



Box packaging



- Reeled products (max 4000pcs / reel) are packed in a moisture-proof bag along with a moisture desiccant pack.
- Each inner box contains up to 6 moisture-proof bag (total maximum number of SMDs is 30000pcs). Box package size: 250 mm × 245 mm × 75 mm.
- Each outer package contains 10 inner boxes. Box size: 510 mm \times 430 mm \times 300 mm.
- Outer package is sealed with protective bubble wrap and foam. (Part numbers, lot numbers, quantity should appear on the label on the moisture-proof bag, part numbers).
- This packaging merely intended as a reference for standard quantity orders only please note that actual packaging can differ depending on the order circumstances.

About Yujileds



Our story - Start from the superior stable red LED phosphor.

We started to make LED phosphor materials in 2006. White LEDs were still in very early stage, the industry focused on improving device brightness and efficiency via yellow phosphor very much. No one cared about the light quality. Based on this situation, we took a different approach and focused on red phosphor technology, which is the most important phosphor recipe for high CRI and/or low CCT LEDs, and it made Yuji become a JV partner with Mitsubishi Chemical from 2012.

Today, we are well known for our comprehensive research and full line-up production of LED phosphor from ultra-violet to near-infrared, and we are proud to commit to providing superior stable and efficient phosphors to the worldwide markets.

Our technology - Focus on LED spectrum innovation.

The industrial structure of both phosphor and LED gives us a unique view to develop our spectrum recipes. Compared to the general LED manufacturers, we have comprehensive information in evaluating the feasibility for both technical and commercial aspects. LED spectrum technology is not only about the quality of white LEDs, but also for different applications which have specialized requirements in lighting.

Yuji is one of the few companies that provide the service of designing or customizing a specific spectrum for clients, our confidence comes from the years of accumulation in focusing on the spectrum technologies and the control of LED phosphor and LED die supply-chain with thousands of successful cases in the past years. Innovating LED technologies and giving them commercial values are our eternal driving forces.

Our product - Yujileds®, stands for high-performance LED.

The trademark of Yujileds® is the identification of the LED products developed and manufactured by Yuji. We put our understanding of the LED technologies and the standard of our quality control into every LED we make. Regardless of any product series, we pay attention to expressing the high-performance feature and achieving the product value for clients and never compromise in pursuing the true performance.

Furthermore, we also care about every detail of any documentation we prepare for the product because we

Rev Version: 2.1

understand the importance to transmit accurate information to clients. It is even more critical for clients to obtain

the truth to decide the solution, rather than just a nominal high-performance.

Our client - Outstanding game players in different fields.

Clients are our proudest achievements, now over 200 of our clients are the best game players in their fields in

more than 33 countries. We regard the clients' successes as our biggest accomplishments and appreciate their

contribution in different fields, clients use our LEDs not just for simple lighting, but to design the lighting for

plants, cameras, sensors, health, circadian rhythm, aminals, and other industries that we have never imagined

that our technologies can be utilized, that makes our work so meaningful.

Our service - Professional supporting team.

There is a group of people in Yuji passionate about creating maximum value for our clients. We have accumulated

experience in different projects. Currently, the company gathers more than 30 experts from various fields of

semiconductor, chemistry, optics, photoelectricity, circuitry, materials and color science.

Our sales team is well trained in deep LED technologies and has skilled global communication experience. Not

just for sales, our team is more like a specialized consultancy to help every client succeed in different projects,

and we do not only provide professional business service, but also support in the supply chain, logistics,

marketing and technical discussions.

Contact us - We look forward to providing our efficient service for you.

LED website: www.yujiintl.com

Find Yujileds® high-performance LEDs, read our insights into a variety of advanced technologies and

applications.

Contact: info@yujigroup.com

LED lighting website: www.yujilighting.com

Find our state-of-art LED lamps and luminaires designed for improving the lighting experience with the vision of

illuminating the future.

Contact: lighting@yujigroup.com

Online shop: store.yujiintl.com

Shop your favorite Yuji Lighting product with rapid and professional service.

Contact: webstore@yujigroup.com