

DT-PL SeriesStorage system


THE DT-PL

DT-PL supports modern work activities by allowing individuals to easily store and retrieve files, work tools and personal items.

The DT-PL series is a versatile system of premium quality steel storage cabinets and accessories with space saving ABS retractable tambour slats doors that are lockable and environmentally friendly.

Uses for DT-PL include as elements to separate work zones, departments or corridors, or as an extended work top, in addition tambour top planter units are available to introduce greenery and screening.

DT-PL is stocked locally in the quick ship models shown below and they can be custom made in various colours and sizes.







DT-PL series



- A. Laser precision fabricated metal construction
- B. Adjustable floor levelers
- C. Interchangeable key lock and barrel system
- D. Adjustable slotted shelves with 30kg Capacity
- E. ABS tambour door system with aluminium slammer rails and magnetic strip
- F. Environmentally friendly with 30% recycled raw material – and fully recyclable
- G. Planter pot holder removable
- H. (Optional) Pull out suspension file rack
- (Optional) Metal shelve divider

Quick ship models



DT-700-90-B/W

Tambour door unit H:700mm W:900mm D:450mm Shelves: 1 included



DT-1200-90-B/W

Tambour door unit H:1200mm W:900mm D:450mm Shelves: 2 included



DT-1000-90-B/W

Tambour door unit H:1000mm W:900mm D:450mm Shelves: 2 included



DT-H1980-90-B/W


Tambour door unit H:1980mm W:900mm D:450mm Shelves: 5 included



DT-PL-200-900-B/W

Planter unit H: 200mm W:900mm D: 450mm

Pot holder: 3 x 200mm Dia



FINISHES

RoHS compliant Premium power coat finish available Quick

For special finishes please contact your sales consultant.

Accessories



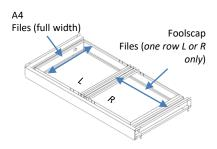
DT-DIVIDER-B/W

Steel divider - Black or White Slots into slotted shelves

W: 379mm H:175mm

2mm thick metal plate

Sold in sets of 5



DT-POF-B/W

Pull out suspension file rack Fits into Shelving clip slots

W: 735mm D:365mm H:75mm

Col: Black or White




DT-XS-B/W

Additional slotted shelve/base

W: 750mm D:395mm H:15mm

Col: Black or White

Storage levels

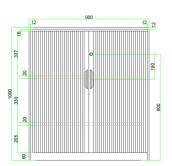


DT-700-90-B/W

2 levels - Adjustable Recommended spacing: 1st FFL: 255mm

2nd FFL: 337mm Shelves: 1 included

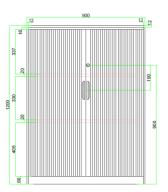
*Standard binder is 320mm High



DT-1000-90-B/W

3 levels - Adjustable Recommended spacing:


1st FFL: 205mm 2nd FFL: 330mm 3rd FFL: 337mm Shelves: 2 included



DT-1200-90-B/W

3 levels - Adjustable Recommended spacing:

1st FFL: 405mm 2nd FFL: 330mm 3rd FFL: 337mm Shelves: 2 included



DT-H1980-90-B/W

5 levels - Adjustable Recommended spacing: 1st FFL: 260mm 1-4th FFL: 305mm

5th FFL: 312mm Shelves: 5 included

Details







