





MV SENSOR SMS830

Microwave motion ON/OFF sensor IP20

Application

Versatile microwave ON/OFF sensor. SAL factory fitted sensor option for approved products only, not for individual sale

Design Specifications

- Power source: 220-240V/ACPower frequency: 50/60Hz
- Transmission power: <0.2m/W
- Rated load: 1000W/5A, Max. incandescent lamp (cosφ=1) 300W/2.5A, Max. fluorescent lamp and LED lamp (cosφ=0.5)
- HF system: 5.8GHz CW electric wave, ISM band, Detection angle: 360°









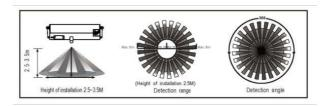






Performance

In Built Sensor - **YES** Sensor Type - **MICROWAVE**



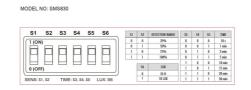
Technical Specification


Model No.	Input Voltage (V/AC)	Power (W)	Body Colour
SMS830	240	1000	WHITE

Due to continued product and technology enhancements, data sourced from sal.net.au shall not form part of any contract and or technical performance guarantee unless expressly confirmed in writing by SAL at the time of order. Products are sold in accordance with SAL Terms and Conditions of sale and all images shown are for illustration purposes only and may vary from the actual colour or finish. Unless specifically stated, all IP ratings nominated for Interior products are from "below the ceiling".

Dimensions











PIXIE AMBIENCE, CHANGE YOUR STYLE.

The innovative PIXIE AMBIENCE GPO has been designed with the end user and installer in mind, allowing you to change the style or the colour face plate as fashion demands.

In addition to the standard 240V, 2400 watt capacity, the AMBIENCE double GPO includes an innovative PIXIE Multifunction control, which when paired with another PIXIE Master device, you can create a scene, set a schedule and more!

For more information please scan me



NSW/ACT: 02 9723 3099 QLD: 07 3879 5999

VIC/TAS/SA/NT: 03 9532 3168

WA: 08 9248 7458

