

WELCOME TO JIGSAW

Everything in one place

A new kitchen is a major investment and isn't something you buy every day. At Jigsaw we place your kitchen and decisions into manageable pieces and will guide you through a vast array of options to make your dream kitchen a reality. Jigsaw helps you connect aspirational design with functional practicality, so take your time and explore a world of options.

PLANNING YOUR KITCHEN

- 7. Consider Your Layout
- 9. Design Ideas
- 11. Cabinet Choices
- 13. Ranges at a Glance
- 17. Door Specifications
- 18. Colour Palette
- 19. Paint to Order Options

🗱 CHOOSING YOUR KITCHEN

- 26. Contemporary Kitchens
 - 27. The Lucente Range
 - 49. The Vivo Range
 - 89. Grantham Range

106. Classic Contemporary Kitchens

- 107. The Ascot Range
- 109. The Newmarket Range
- 117. The Oxford Range

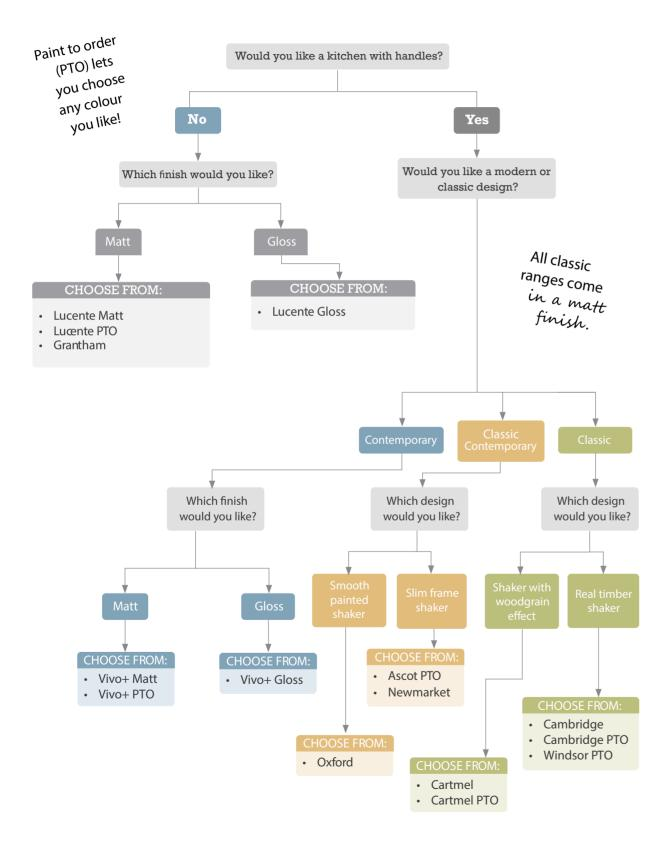
136. Classic Kitchens

- 137. The Cartmel Range
- 155. The Cambridge Range
- 167. The Windsor Range
- 169. A World of Larders

SMART STORAGE

- 176. Smart Larder
- 177. Waste Storage
- 179. Wirework

NEED HELP CHOOSING A DOOR DESIGN?





JIGSAW, THE BRAND YOU CAN TRUST

We've spent years developing a product range to give you confidence in your choice. From sourcing environmentally responsible timber products, to guarantees and product design here in the UK, you know that every detail of a Jigsaw kitchen has been carefully considered.



WARRANTY

Jigsaw offers a 10 year guarantee against manufacturing defects so you can be assured of a quality product.



BRITISH DESIGN

Jigsaw's product range and plethora of combination options are designed in the UK, ensuring our product meets the needs and requirements of our retailers and their consumers.



OVER 30 YEARS EXPERIENCE

The business behind the Jigsaw brand has been established for over 30 years, meaning we're here today and tomorrow.

QUALITY

Jigsaw is FIRA Gold certified assuring you of product of the highest quality. FIRA is an independent association for furniture product in the UK.



ETHICAL

Jigsaw product is also FSC certified confirming responsible product sourcing as well as outstanding quality. Don't compromise!



SEE HOW WE COMPARE TO OTHER MARKET OPTIONS:

	Jigsaw Kitchen Doors	Other Kitchen Doors
DOOR THICKNESS	18-22mm	16-22mm
MAIN MATERIALS USED	MDF or Real Timber	Chipboard / MDF/ Real Timber
SOFT CLOSE OPTION	Included as standard	Upgrade option / included as standard
J PULL DRILLING OPTIONS	To suit your door	Double drilled leaving unsightly holes
DOOR FINISHES	Majority Painted	Foil/PVC wrapped, cut & edged or painted
COLOUR MATCHING REVERSE	Included as standard	Only in some ranges
	Avoid pe	veling δ hubbling with painted finishes

	Jigsaw Kitchen Cabinets	Other Kitchen Cabinets
BASE UNIT BACK PANEL THICKNESS	Rigid 18mm	Flimsy 3mm-18mm
EDGING	2mm PVC	Nothing / Tape / 0.8mm
CABINET THICKNESS	18mm	15-18mm
CROSS RAIL OPTION	100mm cross rail included	50mm -100mm
	Find out more about	what these details mean on page: 133

p.4

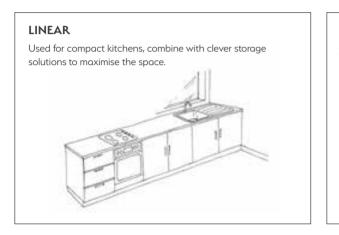


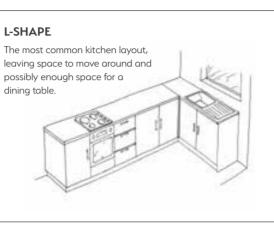


Let us show you typical kitchen shapes to guide you, then the rest is up to you. What are your must haves and why are you buying a new kitchen? Take inspiration from our suggestions and ensure you've got everything covered.

CONSIDER YOUR LAYOUT

Your Jigsaw kitchen will be highly personal, as you piece together everything we have to create your own look. The first step though is confirming your layout and understanding which works best for your home. We've illustrated the most common styles for you found within the UK, but if you're lucky enough to have a completely blank canvas, then enjoy creating your own!

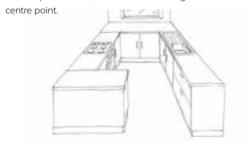




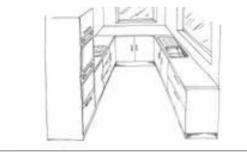
GALLEY Works best for long narrow kitchens with everything within easy reach.

G-SHAPE

Get additional storage and worktop space with a G-shaped kitchen, also ideal for creating a social



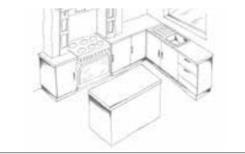
Great for lots of storage space, use pull out corner units for easy access to all your pots and pans.



ISLAND

U-SHAPE

This desirable layout works well with large open plan kitchens, creating a flexible and social working space.





Room Considerations:

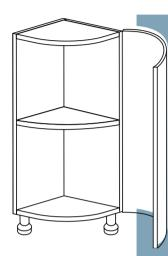
ROOM DIMENSIONS

THE DETAILS

APPLIANCES

DESIGN IDEAS

The devil's in the detail!



Consider curves to create a bespoke look.

Curved kitchen design adds a different aesthetic to more traditional straight lines. Tall external curves create a feature area and can now be

Available as:

- Base units
- Wall units
- Tall units
- Take full advantage of full height larder doors.

Enhance a minimalist design with the inclusion of full height larders doors. Equally as impressive in either a straight run of larders or in framing ornate design.

Available in:

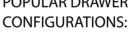
· Vivo+

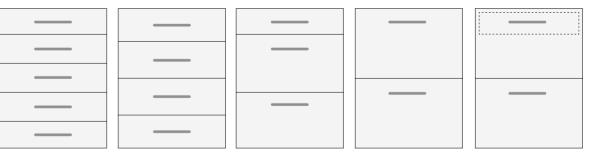




All of our doors and drawers come with soft close as standard

POPULAR DRAWER





5 shallow drawers

1 shallow + 2 deep drawers 2 deep drawers

1 internal & 2 deep drawers

INTERNAL DRAWERS

and linear look while still providing practical storage and easy access to your cutlery and utensils. The top drawer

4 shallow drawers



Understanding drawers.

DRAWER CONFIGURATIONS

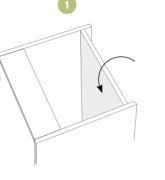
Choose strength and durability for peace of mind.

What makes our cabinets extra special?

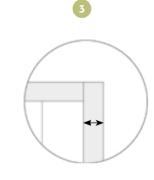
CABINET CHOICES

Cabinets are the foundation of a kitchen with multiple sizes and shapes now available to navigate around any room We have 5 matt colours* available meaning you can choose to co-ordinate or contrast with your door choice.



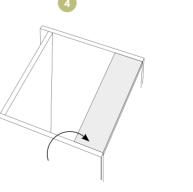







310

18mm back panel for added rigidity on base units, means you don't need to worry about your cookware damaging the backs! 2mm PVC on leading edges prevents moisture from getting into the cabinet structure and causing damage. Be assured of lasting quality with our 18mm thick cabinets as standard.






Unlike some other cabinets, our cabinets come with a 100mm cross rail to add further stability. We have 5 colours to choose from, to complement our vast array of doors.

*Oak not available for true handleless

RANGES AT A GLANCE

Handleless & Slab



Dedicated Paint to Order Ranges



shaker door p. 107



Grantham Slim frame shaker door, integrated handle p. 89

Shown in

Light Grey

Windsor Shaker timber door with internal beading p. 167



Pebble Grey

Shaker 60mm Frame

Newmarket

PTO

рто

p. 109 Narrow timber shaker, no grooves

		-	-	PTO
				Also available as Paint to Order
Dust Grey	Indigo	lvory	Light Grey	

Shaker 88mm Frame



Shaker 93mm Frame

Cambridge Timber shaker timber with V grooves



p. 155

Fir Green

Shaker 120mm Frame Also available as PTO Paint to Order Cartmel Woodgrain effect shaker with V grooves p. 137

Indigo

lvory

Light Grey

Mussel

Sage Green

Anthracite Cashmere

Dust Grey

White

RANGES BY CATEGORY

Contemporary Handleless Designs...




LUCENTE p.27 Lucente's J Pull design is available in a painted smooth finish in both gloss & matt options.



GRANTHAM p.89 Grantham combines a contemporary narrow frame width with a handleless design in genuine timber for a truly eclectic kitchen.

Contemporary Slab Designs...



VIVO+ p.49 The Vivo+ slab design is smooth painted and available in gloss and matt finishes.

Classic Contemporary Shaker Designs...



ASCOT p.107 Ascot is our 1 piece slim frame shaker, painted in a matt finish.



perspective on a classic favourite.

OXFORD p.117 Newmarket offers the natural beauty of real timber with a narrower frame width in 4 painted colours to add fresh

Oxford's eclectic door design bridges the gap between modern and classic. This one piece shaker door is available in a super smooth matt finish.

1263

Classic Shaker Designs...



CARTMEL p.137 woodgrain effect in a matt finish.





CAMBRIDGE p.155 WINDSOR p.167 Looking for a real alternative to timber? Cambridge is one of our four real timber Windsor is our classic 5 piece real timber Cartmel is a 5 piece shaker design with options, with a standard frame width and shaker with internal beading detail, available as paint to order. v grooves in a matt painted finish.

DOOR SPECIFICATIONS

COLOUR PALETTE

You'll be spoilt for choice!

	STYLE	THICKNESS	SUBSTRATE	FINISH	PTO OPTION
ASCOT PAINT TO ORDER	1 Piece Narrow Frame Shaker	18mm	MDF	Painted	\checkmark
CAMBRIDGE	5 Piece Real Timber Shaker with V Groove Detail	20mm	Timber	Colours - Painted Oak - Laquered	\checkmark
CARTMEL	5 Piece Woodgrain Effect Shaker	22mm	MDF	Foil Wrapped with Grain Effect Detail	\checkmark
GRANTHAM PAINT TO ORDER	Real Timber Handleless Narrow Frame Shaker	21mm	Timber	Painted	\checkmark
LUCENTE	J-pull Handleless	22mm	MDF	Painted	\checkmark
NEWMARKET	Real Timber Narrow Frame Shaker, No Grooves	20mm	Timber	Painted	\checkmark
OXFORD	1 Piece Shaker	18mm	MDF	Painted	×
VIVO	Slab	18mm	MDF	Painted	\checkmark
WINDSOR PAINT TO ORDER	Real Timber Shaker with Internal Beading Detail	20mm	Timber	Painted	\checkmark

	ASCOT	CAMBRIDGE	CARTMEL	GRANTHAM	LUCENTE GLOSS	LUCENTE MATT	NEWMARKET	OXFORD	VIVO + GLOSS	VIVO + MATT	WINDSOR
White			\checkmark		\checkmark	\checkmark		\checkmark	\checkmark	\checkmark	
Ivory / Cream		\checkmark	\checkmark		\checkmark		\checkmark	\checkmark	\checkmark		
Mussel		\checkmark	\checkmark								
Cashmere			\checkmark		\checkmark	\checkmark			\checkmark	\checkmark	
Sage Green			\checkmark								
Light Grey		\checkmark	\checkmark		\checkmark	\checkmark	\checkmark	\checkmark	\checkmark	\checkmark	
Dust Grey		\checkmark	\checkmark		\checkmark	\checkmark	\checkmark	\checkmark	\checkmark	\checkmark	
Anthracite			\checkmark		\checkmark	\checkmark		\checkmark	\checkmark	\checkmark	
Indigo		\checkmark	\checkmark			\checkmark	\checkmark	\checkmark		\checkmark	
Fir Green		\checkmark	\checkmark			\checkmark					
Oak		\checkmark									
6 textured decors (Linear))										
Standard paint to pro) 🗸	\checkmark	\checkmark	\checkmark		\checkmark	\checkmark			\checkmark	\checkmark
Bespoke Colours	\checkmark	\checkmark	\checkmark	\checkmark		\checkmark	\checkmark			\checkmark	\checkmark



OUR PAINT TO ORDER COLOUR PALETTE

If you need even more colour to choose from, our paint to order palette has 35 of the most popular options in the market today.



Available in

LUCENTE MATT ASCOT NEWMARKET CAMBRIDGE VIVO + MATT CARTMEL WINDSOR GRANTHAM



The warm palette contrasts beautifully with more neutral colour décor and makes your furniture the highlight of the room.

F.C.

10 1



Fir Green

Pebble Grey

Stone Grey



Cornflower

Midnight Blue

Marine

Parisian Blue

Cool Tones

Our cool palette offers a wide spectrum of colours with both neutral and vibrant options to suit your taste..



Available in

ASCOT	LUCENTE MATT
CAMBRIDGE	NEWMARKET
CARTMEL	VIVO + MATT
GRANTHAM	WINDSOR





Choosing Your KITCHEN

We've placed our vast range of kitchens into 3 categories for you to select from. If you're undecided on which category you fall into, just browse them all!



CONTEMPORARY KITCHENS

For the latest contemporary kitchens look no further. From the ever popular J pull and slab designs through to true handleless, we've got it covered.

p. 27	Lucente
p. 49	Vivo+

p. 89 Grantham

THE **LUCENTE** RANGE



Minimalist styling at it's best

> All of our doors and drawers come with soft close as standard

Gloss Handleless

If you want a minimalist, contemporary kitchen with multiple colour choices, then you've found it. The Lucente range offers a true 'J' pull handleless door design that results in beautiful clean lines throughout the kitchen. The painted gloss finish, available in 6 colour options provides a consistent sheen and allows door colours to be mixed. Handleless design has been the biggest growing kitchen trend in recent years and we've got it covered!

- Painted gloss finish
- 22mm door thickness
- 🥑 Easy grip J pull design



AVAILABLE COLOURS:





The Lucente style door is hugely popular in the UK but our range for me stands out with all the accessory options. From designer corner posts to 1245mm curves, your Lucente kitchen can stand out from the crowd.

Gillian Fisher, Head of Product Development

Lucente Gloss Anthracite

For a strong, bold and striking kitchen, Lucente Gloss Anthracite is an obvious candidate. Minimalist lines across larder banks creates a particularly streamlined look.







21.

TITLE STATEMENT STATEMENT

184.11

 •• 1: -1:

Make a design statement with this bold colour choice

--



Lucente Gloss Light Grey

The cutting edge Lucente door in the highly fashionable tone of light grey makes a kitchen to be proud of.

Single Dynamic Pull Out Baskets

You can have our single pull out baskets in any cabinet in your kitchen. They are suitable for larders and base units alike.

Available in sizes: 300, 400, 500, 600, 800, 1000mm

Chrome



Lucente Gloss Cream

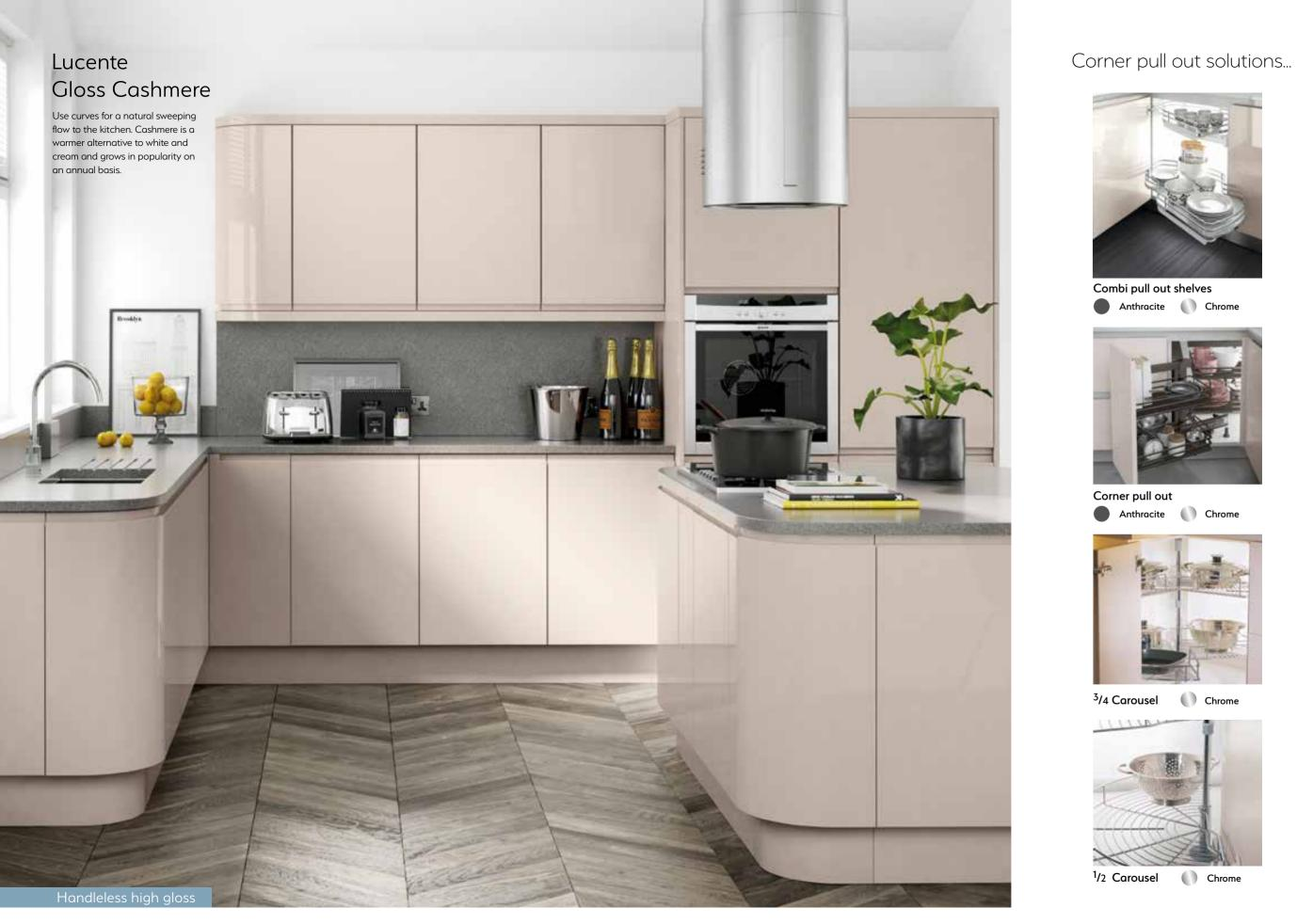
For a minimalist feel with longevity, look no further than Lucente gloss cream. Soften your lines with curved units and use your walls to introduce a feature colour.





MATRIX BOWL & HALF UNDERMOUNT SINK The Matrix sink uses the very latest technology to create very precise shapes with almost square radiuses.





Lucente Gloss White & Dust Grey

Both white and dust grey are highly flexible tones, mixing seamlessly together or equally as adept when used individually. Lucente's designer accessories create flowing lines in a minimalist fashion.







Matt Handleless

The handleless matt design will add depth and decadence to any kitchen design. Bring the wow factor to your kitchen with these elegant finishes. Enhanced by its sleek handleless appearance, matt is perfect for any new kitchen design. Choosing this option offers you a high class, superior and sophisticated look that will take you and your guests breath away.

- Painted matt finish
- 22mm door thickness
- 🧭 Easy grip J pull design



AVAILABLE COLOURS:



Lucente Matt White

The simplicity of a matt white finish makes it an ideal choice for Lucente's minimalist design. Maximise your space and practicality with smaller pull out units around your cooking zone.




12.0

with soft close as standard



Lucente Matt Cashmere

The growing popularity of cashmere makes a stunning impact in a matt handleless kitchen. Bi-fold wall units add to the contemporary feeling, providing design lead functionality.



Handleless Matt

Lucente Matt Indigo

Blues are in and indigo takes first place. If you are looking for a super modern option that is the height of fashion, then indigo could be the choice for you. Combine indigo with white worktops and a Matrix undermount sink, to complete the contemporary look.







Lucente Matt Fir Green

Fir green's rich tone creates a kitchen with impact that's equally as comfortable with light and dark room colours. Use glazed walls with integrated lighting for additional ambience.

Lucente Matt Dust Grey

Combine the tactile trend of a matt finish with the emerging tone of dust grey, to create a kitchen very much of the moment. The simplicity of symmetrically designed larders gives an extra added wow factor to this already stunning kitchen.





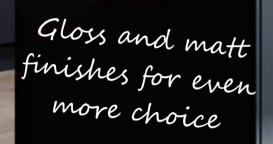




Lucente Matt Light Grey

Light grey is a cool contemporary colour favourite, darker worktops contrast here beautifully for a kitchen with serious impact. Flexible strip lights (pictured left) under cabinets provide ambience and illuminate your worktop for tasks when required. 0

THE VIVO+ RANGE



All of our doors and drawers come with soft close as standard



I love the simplicity of Vivo+ with it's mirror like finish in gloss and tactile finish in matt. The indigo tone looks stunning and I'm a big fan of the full height larder doors.

Emma Money, Range Architect

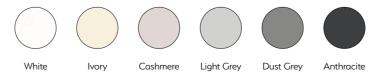
Gloss Slab Design

What if you could combine a door that was modern, timeless and easy to maintain at the same time? Look no further than the Vivo+ range, one of the most popular in the Jigsaw collection. Choose from a palette of 6 in a painted gloss finish that ensures longevity plays a major part in your new kitchen. Enjoy straight lines, curves or a mixture of both as we've designed across the respective colours shown here.

- Painted gloss finish
- 🔗 18mm door thickness
- High quality materials



AVAILABLE COLOURS:





Clean, crisp and classic, Vivo+ gloss white lightens and brightens a kitchen and is almost guaranteed to never date. Bespoke open shelving provides quick access to kitchen essentials and is highly fashionable.







Vivo+ Gloss Anthracite

Vivo+ gloss anthracite provides a darker, more dramatic look that contrasts perfectly with lighter toned rooms. Bi-fold units improve accessibility and functionality.





Vivo+ Gloss Cashmere

T

A

0

Increase the feeling of space by designing larger units in a symmetrical fashion with a solid door such as Vivo+. Cashmere adds warmth and definition.

HALF MOON BAR HANDLE PICTURED

p.56

4

4

10.00

1

All statements

-d

1

1



Vivo+ Gloss Dust Grey

Dust grey is the latest shade from the hugely popular grey palette to appear in mainstream kitchens. Our dust grey cabinet option allows you to colour co-ordinate to your door, with open shelving for a seamless aesthetic.

Vivo+ Gloss Light Grey

Light grey is without a doubt the colour of the moment and creates a designer aesthetic in the kitchen. Choose contrasting or complementary worktop and wall colours for a unique result.





QUARRY BOWL & HALF UNDERMOUNT SINK The Quarry sink's seamless, modern design integrates beautifully into a Vivo+ gloss light grey kitchen.







Matt Slab Design

Matt finishes are the flavour of the moment within kitchens and interiors, making the Vivo+ Matt collection a natural option for the fashion conscious. The soft matt tone creates a highly tactile door that'll keep you in your kitchen for hours! The colour palette allows the flexibility to mix and match with other elements in the kitchen in woodgrain or metallic finishes, to add design interest or define different zones.

- Painted matt finish
- 18mm door thickness
- 🥑 High quality materials



AVAILABLE COLOURS:





Indigo is ever growing in popularity and pairs beautifully with copper handles. Kitchen furniture is also increasingly being used to create work and social spaces.

Integrate a

home work station into your kitchen design!

Our Diagonal Larder option provides storage en-masse!

See our World of Larders on page 169 for more options.



Vivo+ Matt Light Grey

The subtle tones of light grey in a matt finish flow effortlessly around the kitchen. Offsetting different worktops helps to create distinct zones within the kitchen.







WWE CHROME HANDLE PICTURED

Vivo+ Matt Cashmere

The growing popularity of cashmere is also now available in a matt finish, while the tone suits both lighter and darker surrounds. Straight banks of larder and drawer units mirror Germanic styling.

Vivo+ Matt Dust Grey

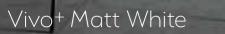
Matt dust grey oozes contemporary class with the colour of the moment and the smooth tactile nature of the door. Larger cabinet sizes help to create the feeling of increased space.





BECK CHROME TAP The Beck tap combines flowing curves with twin levers for ease of use. A great complement to the Vivo+ door.





White is reinvigorated by a matt finish while the fascia colour can be complemented or contrasted with lighter and darker tones on the floor, wall or with your worktop selection. Use different worktop colours to distinguish different zones in the kitchen. 1 1

WAVE CHROME HANDLE PICTURED

- 10 March 10

All of our doors and drawers come with soft close as standard

Vivo+ Matt Anthracite

Anthracite offers a more striking colour tone in the kitchen which is slightly softened by the smooth matt finish. Large drawers improve access and create the illusion of increased space.











Choose Jigsaw for



Peace of mind with Jigsaw

Vivo

Vivo is manufactured from 18mm MDF and finished in the same process as Lucente. Ensure you know exactly what you're buying and how long you want it to last for.

COMMON PROBLEMS WITH TYPICAL SLAB DOORS:



PEELING VINYL Vinyl doors are glued and have the propensity to peel when exposed to the regular steam of a kettle or heat of an oven.

CHIPBOARD

Chipboard can be used as a door substrate but can blow and raise when exposed to water. Not a good combination for a kitchen.



BUBBLED VINYL

PEELING EDGES

Look out for peeling edges that can flap and irritate you. It's common in kitchens and home and office furniture.

HOW JIGSAW'S SLAB & J PULL DOORS ARE DIFFERENT:



Painted finishes Edges are sealed and painted 18-22mm door thickness High quality materials

Lucente...

COMMON PROBLEMS WITH TYPICAL J PULL DOORS:





THE GRANTHAM RANGE

Narrow Frame Handleless Shake

Grantham is the ultimate eclectic kitchen. Manufactured from traditional timber, contemporary narrow frame width, choice of accessory style and a painted finish! If unique is your thing then Grantham is the range for you.



I love how Grantham can create traditional and contemporary kitchens. The integrated handle creates a minimalist aesthetic that looks superb and works to great effect on our curved door.

Mandy Don, Product Development Manager

Light Grey & Indigo Paint to Order

Combine two trending colours to stunning effect in this two tone Grantham kitchen. Curved islands create a focal point in the room, while the use of tall wall cabinets adds even more storage potential.

White Grey Paint to Order

- 10

-

CON DO

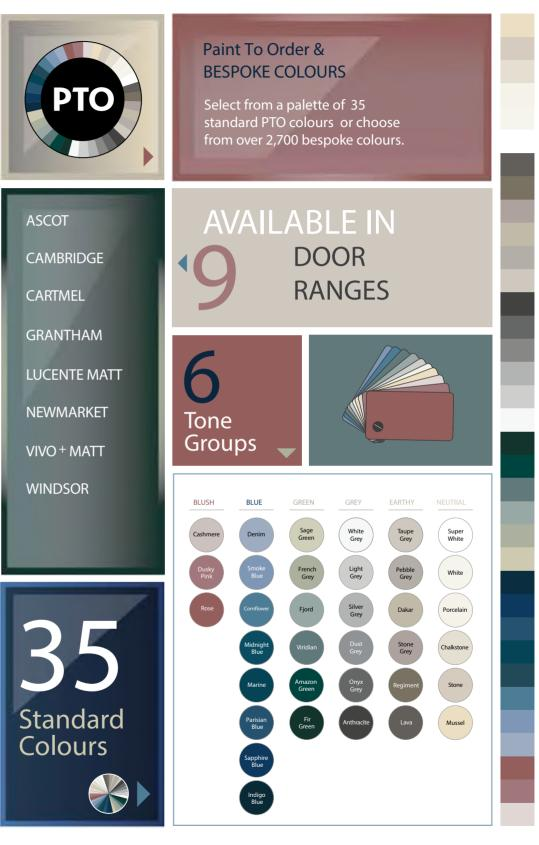
The modern aesthetic of Grantham marries beautifully with the timeless shade of white grey. Offset white grey with soft pastel shades and wood textures for a homely feel. 1

Use curves to soften corners in your kitchen design!

Timber Handleless Shaker



PAINT TO ORDER OPTIONS



p.94

CLASSIC CONTEMPORARY KITCHENS

Classic contemporary kitchens are our ranges that offer something for everyone's taste. They marry classic shaker designs with contemporary narrower frame widths and on trend colours to create a new look that spans generations.

p. 107 Ascot p. 109 Newmarket p. 117 Oxford

0 00

THE ASCOT RANGE

Slim Frame Shaker Design

A one piece door with a shallow router and narrow frame, Ascot provides detail without the dust traps! Simplistic beauty and an ideal choice for linear design.

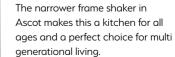
🗸 One piece slim frame

- 🗸 18mm door thicknes
- Painted finish

p.107

ASCOT MATT SUPER WHITE AND SAPPHIRE BLUE WITH VICTORIAN & CHROME KNOB HANDLES PICTURED

2. 2.



Wendy Ryder, Creative Director

p.108

THE **NEWMARKET** RANGE





n 18 🌉 û 1

I've always been a fan of the beauty of real timber and Newmarket's sleek design appeals to an even wider audience. Timber for all ages!

Jane Captin, Marketing Development



Narrow Frame Timber Shaker

Newmarket is the epitome of classic contemporary kitchens. Combining a classic timber substrate with a fashionable narrow frame width and on trend painted colours, Newmarket is set to take the market by storm!

- Grooveless contemporary aesthetic
- 20mm door thickness
- 🗸 Real timber

AVAILABLE COLOURS:



44 44

Newmarket Dust Grey

Indulge the contemporary nature of Newmarket with the highly on trend tone of dust grey. Offset this popular colour with antique copper handles and white worktops to stunning effect.







D-LITE ANTIQUE COPPER HANDLE PICTURED

Narrow Frame Timber Shaker

Newmarket Indigo

Create a kitchen full of trends with an indigo finish, Newmarket's narrow frame and copper handles.





Newmarket Ivory

Embrace the traditional element of Newmarket with 900mm tall wall units for that vital extra storage space.

Our multitude of corner solutions improves access and offers a wow factor. See page 179 for more information.



Featured Handles



CUP PLUS



ELIPSE

Newmarket Light Grey

地

ELIPSE CHROME & CUP PLUS HANDLES PICTURED

Newmarket's flexibility is illustrated here with traditional tongue and groove panels, a Belfast sink and contemporary curves. The light grey finish can be blended with both neutral and darker floor and wall finishings.

Narrow Frame Timber Shaker

D1

63

666666 - 666666

61

THE OXFORD RANGE

Dentel.

22

Co.1

All of our doors and drawers com with soft close as standard

Dec. C.



Oxford reinvigorates the shaker door design with a more contemporary narrower frame width and a simple one piece construction making this range easy on the eye. A tactile painted matt finish adds to the contemporary nature yet Oxford also contains a vast array of traditional accessories. Let your taste define what Oxford means to you.

- Painted matt finish
- 18mm door thicknes
- High quality materials



AVAILABLE COLOURS:





Oxford is a favourite of mine. Highly fashionable and ideal for modern day living, I love the tactile matt finish.

Dean Wade, Director of Specification

Oxford Light Grey & Indigo

Indigo is the latest addition to the Oxford colour palette and adds drama and definition to the kitchen. Pair with light grey for 2 tone beauty.

1155

IMPERIAL CHROME HANDLE PICTURED

5.3

14.

1-1

C. Settodeliste

3 3

3 3

ĨĨ

ĨĨ

3-----:

6

1

15

のある

 \mathbb{Z}_{i}



Oxford Dust Grey & White

Use our combination of curved doors to soften straight unit runs and create a unique look. Dust grey and white are both highly popular and commonly used with more neutral wall and floor finishes.

Oxford Anthracite

Accentuate the crisp design of Oxford with the colour choice of Anthracite. A vast array of accessories create features throughout the kitchen while darker fascias contrast lighter worktops to great effect.





DOWNLIGHT LED Use downlights within a glazed unit to create a feature of your glassware.



Oxford Ivory

The calming soft hue of Ivory remains a UK favourite and suits both traditional and contemporary design. Combine curved units with open shelving for a highly fashionable design.

WIDE D HANDLE PICTURED

Smooth Matt Shaker

Na

Sid

Choose Jigsaw for GUALITY CABINETS



A cabinet is the foundation of your kitchen, so make sure yours is a solid one that's engineered to last. Don't accep flimsy panels when you have your best crockery in them, or bare surfaces that could come into contact with water.



Peace of mind with Jigsaw

- A solid 18mm back panel on base units means you don't need to worry about damaging the backs from pots and pans
- 2mm PVC leading edging is extra protection against moisture damage
- The 18mm thickness assures lasting quality

CLASSIC KITCHENS

If you're a fan of more classic design and traditional materials then this is the place for you. From painted timbers to traditional oak and grained effects, Jigsaw is the home of traditional kitchen options.

p. 137 Cartmelp. 155 Cambridgep. 167 Windsor

S/IN

in the state of the

THE CARTMEL RANGE

Shaker Design

The pastel tones of the Cartmel range combined with the timber grain style detailing create an eclectic kitchen illustrating both modern and traditional influences. The five piece shaker door creates subtle definition while curved doors and co-ordinating cornice provide further flexibility in kitchen design. Generate some kitchen envy among your friends and relatives by choosing Cartmel for your new kitchen.

- 🕑 Woodgrain effect
- ✓ 22mm door thickness
- High quality materials



AVAILABLE COLOURS:



A real alternative to timber 41.00

2 -1

ALC: NO

27-14

thing.

(String

0.00

All of our doors and drawers come with soft close as standard

0000



Cartmel exudes class and quality making it a genuine alternative to timber, there's no compromise!

Duncan McTaggart, Conceptual Designer

Cartmel White

White creates a crisp, chic look when combined with the Cartmel shaker door style and provides longevity in terms of fashion. Use Kea LED lights under wall units to create additional task lighting, ideal for food preparation in particular.



Cartmel Cashmere

Cashmere has quickly become a colour favourite across the UK and a shade that appeals to all generations. Cashmere also allows you to use complementary or contrasting room decoration to equal effect.

3 3 3 M 1 1

TO BE REAL

100

153

1-71

1000

1010

1000

Kimp:

C)

370

Woodgrain Effect Shaker

DDDDD

000

A Sm

12 41

2 -1

2-1

2 -1

2 mg

1-1

: -1

: -1

1

-

-

Cartmel Indigo

Achieve your dream kitchen with Cartmel indigo, paired here with our antique copper handles for a truly sophisticated look. As one of our most popular up and coming colours, the bold blue tone of indigo is sure to impress your visitors!







Cartmel Mussel


The more traditional tone of mussel is ideal to accentuate the traditional element in the Cartmel door design. Oak accents can be integrated from the Cambridge range both in furniture and worktop choices to create specific focal points.





MILFORD CERAMIC SINK Pair the classic colour of Cartmel mussel with the Milford ceramic sink for a stunning finished kitchen design. Our Milford Ceramic sink is hard wearing and hygienic, meaning you can be stylish and practical at the same time.







Inject some vibrancy into your new kitchen with the lightness and brightness of sage green. Including glazed wall units can heighten this feel, aided by the addition of some clever lighting.



Clever Storage...






Cartmel in light grey creates a contemporary kitchen to be proud of, while both light and dark worktop finishes pair to great effect.

Cartmel Fir Green

Cartmel in the new tone of fir green offers warmth and versatility for accessory colours in particular. Antique brass and matt gold are perfect complement colours while oak works beautifully as a worktop or as a flooring choice.







Cartmel Dust Grey

Dust grey is the emerging colour within the kitchen palette and adds depth and definition. This highly fashionable tone illustrates the contemporary aspect of Cartmel and is demonstrated in our linear kitchen design.

Cartmel Ivory

The enduring tones of soothing ivory are a natural inclusion in the Cartmel range. Island units can also function as breakfast bars with cleverly placed curved units helping the flow of your kitchen design.





BOW T BAR Finish the classic look in your Cartmel ivory kitchen with our gorgeous Bow T Bar handle.





Complete the look...



Sandon • Single Bowl Sink



Ludlow • Chrome



Elipse • Chrome



Imperial • Chrome

THE CAMBRIDGE RANGE

Welcome to a world of designer accessories!

> All of our doors and drawers come with soft close as standard

LIGHT GREY WITH D-LITE CHROME HANDLE PICTURED



I've always appreciated traditional design and Cambridge offers so many options. From mantels to pillars and bottle racks to pilasters, this range is a must have for country living.

Andy Marsh, Director of Innovation



Real Timber Shaker Design

True timber fascias have represented a quality choice in kitchens for decades. The Cambridge range provides both this quality and a contemporary twist with 6 painted colours complementing the oak finish. The colours combine to beautiful effect as we've illustrated or work equally as well on their own. The vast array of designer accessories help to create kitchens that are the focal point of any home.

- ✓ V groove detail
- 20mm door thickness
- ✓ Real timber materials



AVAILABLE COLOURS:





Cambridge Ivory

lvory provides a lighter, airy feel to a kitchen improved even further with subtle lighting as shown. Use glazed units to display your finest crockery.

Cambridge Dust Grey

The darker tones of dust grey offer both warmth and definition. Dust grey combines beautifully with chrome accessories for a truly stunning kitchen.





Complete the look...





Embrace a new feel to timber with the bold introduction of indigo. Both oak cabinets and white worktops combine superbly well in this spacious kitchen.

10

0 0

.

ELIPSE CHROME & CUP PLUS HANDLES PICTURE


nber <u>Shaker</u>

1.10

-

-

11/1



.

ê " ê

Embrace the warmth of Cambridge's natural timber with the rich hue of the new fir green tone. Matt gold handle and tap choices are a beautiful complementary colour while our new inframe profile embellishes the traditional feel. .

102

Co-ordinate your tap & handle finish to stunning effect

Cambridge Mussel & Oak

The trending option of two tone kitchens is also suitable for classic options. Oak has a warmth and quality feel that never dates while ivory is a timeless colour. Glazed units are perfect for creating both a feature area and additional light.





Cambridge Light Grey

Er.

Take a highly fashionable colour and apply it to a timeless door style for a stunning effect. Use tongue and groove panels to heighten the traditional feel.

D-LITE CHROME HANDLE PICTURED

杨豪

Timber Shaker

14

1-

Add curves to soften edges

THE **WINDSOR** RANGE

Real Timber Shaker

1000

88

If you're searching for the ultimate traditional kitchen then you've found it! Windsor doors are constructed from timber in a 5 piece shaker door with internal beading around the frame to provide even more definition. Look for the likes of pilasters, columns, mantels and corbels to make every zone of your kitchen distinct.

✓ Internal beading detail

Comp C

- ⊘ 20mm door thickness
- ✓ Real timber materials



The beading detail on the Windsor range really gives that British country cottage look that I love. Use the barrel pilasters for extra character.

63

SMOKE BLUE WITH IMPERIAL & CUP PLUS CHROME HANDLES PICTURED

Lee Driver, International Designer

A WORLD OF LARDERS

Larger larders are highly fashionable and Jigsaw offers you 6 options in every range. Indulge yourself and maximise your storage!

DIAGONAL CORNER LARDER



BUTLERS PANTRY



LARDER, 1000MM - DOUBLE DOOR OPTION



LARDER, 1000MM - 2 DRAWER OPTION



LARDER, 1000MM - 3 DRAWER OPTION



LARDER, 1000MM - BLIND CORNER



p.171

p.172



Smort STORAGE

So you've chosen your door range and cabinet colour, what about what sits behind the door? We've got a number of options to make access quicker and easier and ensure you maximise the space in your kitchen.



SPRINC

PRING

DieRING



Our smart storage solution

An alternative to pull out wirework, the Smart Larder utilises space effectively and efficiently. With 5 drawers at your fingertips and frosted glass panels for style, strength and quick visibility, access has never been easier.

- 40kg capacity in each drawer
- Soft close as standard
- 🥑 Frosted glass panels



WASTE STORAGE

A less glamorous product than others in the kitchen, the bin is often an after thought. However, integrated bins help to maximise kitchen floor space, simplify recycling and provide a tidy appearance. Our Block 2.0 range of bins come in a variety of sizes to suit your kitchen and create a minimalist aesthetic.



Block 2.0 Single Bin





Block 2.0 Quadruple Bin

Block 2.0 Double Bin



WIREWORK

Jigsaw offers an outstanding range of smart storage products that improve the access and functionality of your kitchen. Problematic corners and hard to reach areas will soon become a distant memory as you truly make the most of your Jigsaw kitchen.

Le sac en papier merci Ce sac pear contr

Our two finishes, Elite and Dynamic offer different aesthetics and options to choose between:

• Soft close as standard

ELITE

- Anthracite finis
- Wire baskets with a solid titanium base
- Soft close as standard

Larder pull outs...







Space saving pull outs...





Pull out towel rail
Chrome: 150mm

Under sink pull out Chrome: 1000mm



Base pull outs...



150mm Pull out base
Anthracite Chrome



300mm Pull out base
Anthracite Chrome

Single Dynamic Pull Out Baskets

You can have our single pull out baskets in any cabinet in your kitchen. They are suitable for larders and base units alike.

Available in sizes: 300, 400, 500, 600, 800, 1000mm

Chrome



Corner pull out solutions...





Combi pull out shelves
Anthracite Chrome

Corner pull out
Anthracite Chrome



³/4 Carousel

Chrome



¹/2 Carousel Chrome



Assured kitchen quality, for your peace of mind!



Contact us

Tel0131 210 0231Emailcontact@thekitchendoorsite

Address 5 St James Court 493 Lawnmarket Edinburgh EH1 2PB



Products within this brochure are certified in accordance with the rules of The Forest Stewardship Council[®].

Full terms and conditions can be found at thekitschendoorsite.com